Appendix-G: Industry 2D-seismic data

In the following paragraph are shown the interpretation of the digital 2D-seismic (Appendix G.1). The interpretation was done with Geoframe at the GeoForschungsZentrum Potsdam with the help of Tina Lohr, Charlotte Krawzyk, and David Tanner. The locations of the sections are shown beneath. The computed isopach maps are also listed in time (Appendix G.2).

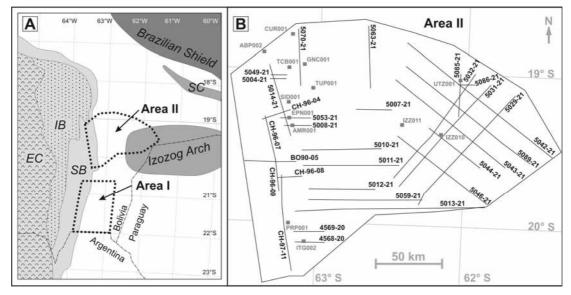


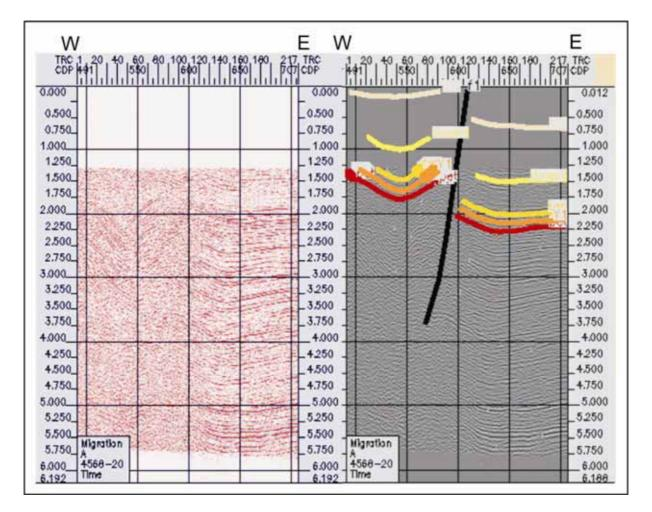
Fig. G1: Basemap of the study area, showing the setting of Area I and Area II (A) and the location of the 29 seismic sections and 13 well logs in Area II (B).

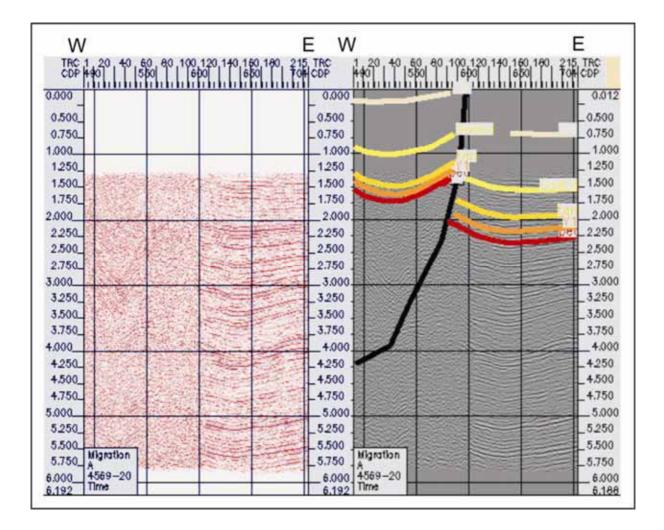
Appendix-G1: 2D-seismic analysis of Area II

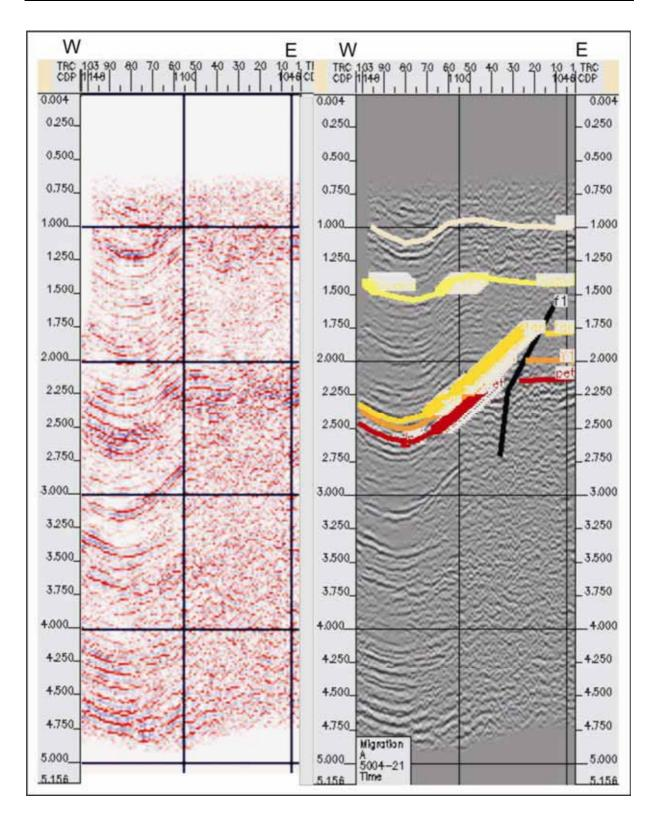
The 2D-seismic lines show an the shotpoints (x-axis) and the two-way-travel time in seconds (y-axis).

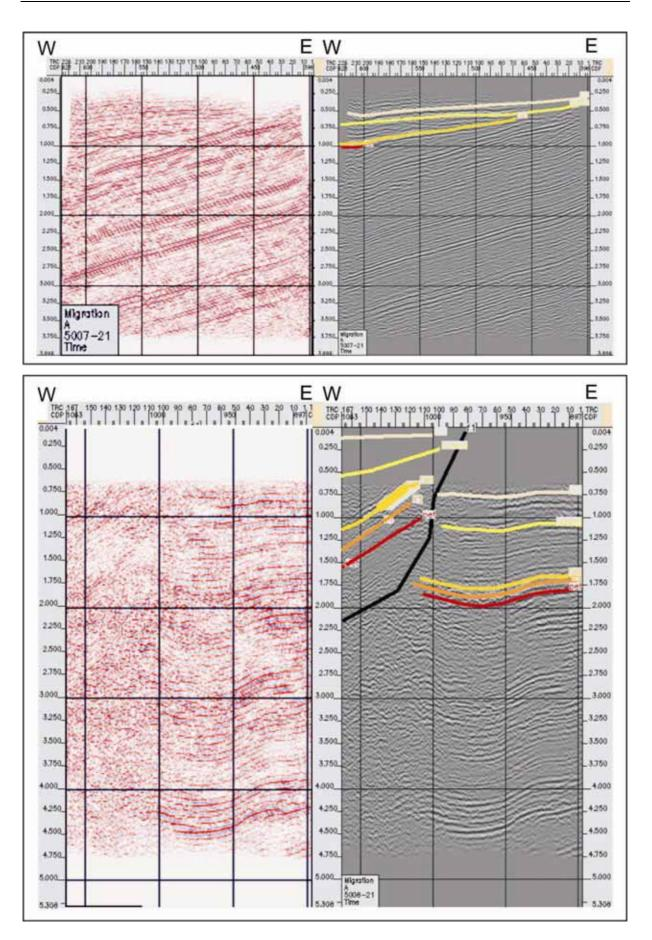
The lines represent:

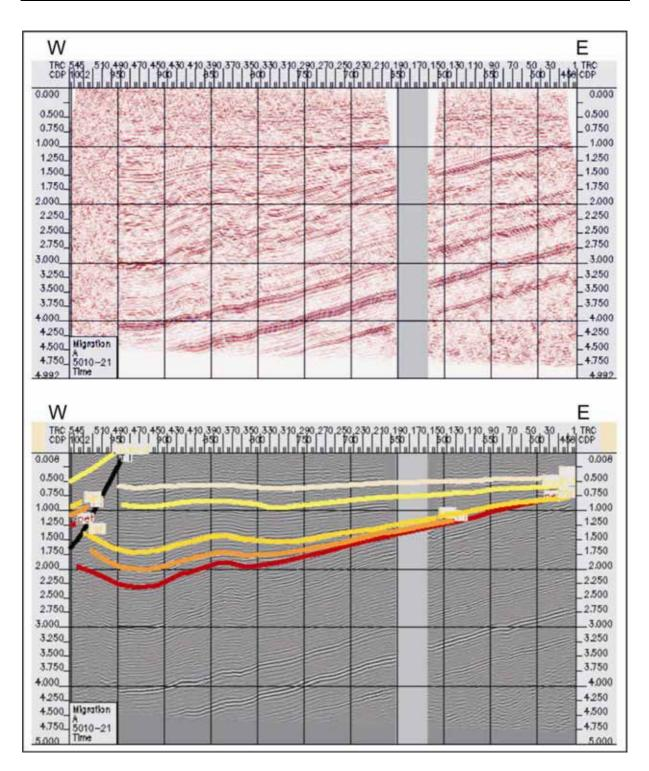
white line: Emborozú Formation yellow line: Guandacay Formation dark yellow line: Tariquia Formation orange line: Yecua Formation red line: Petaca Formation black line: fault

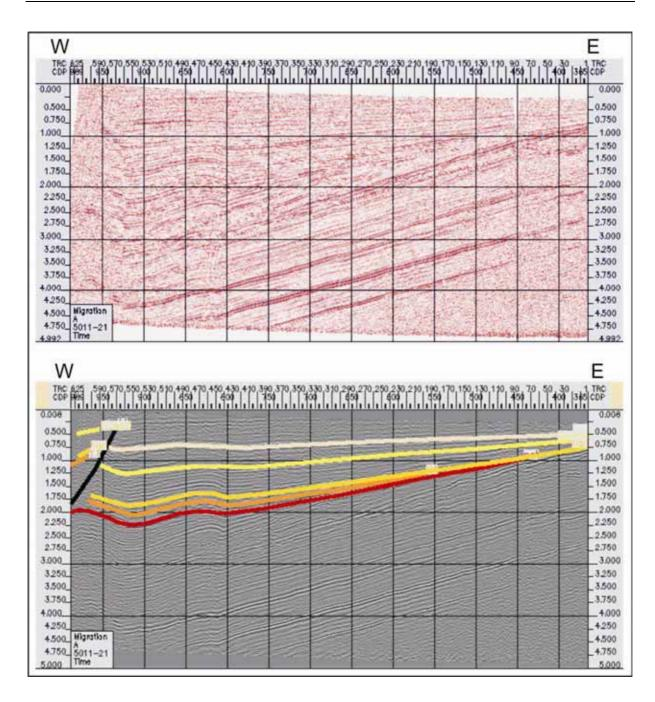


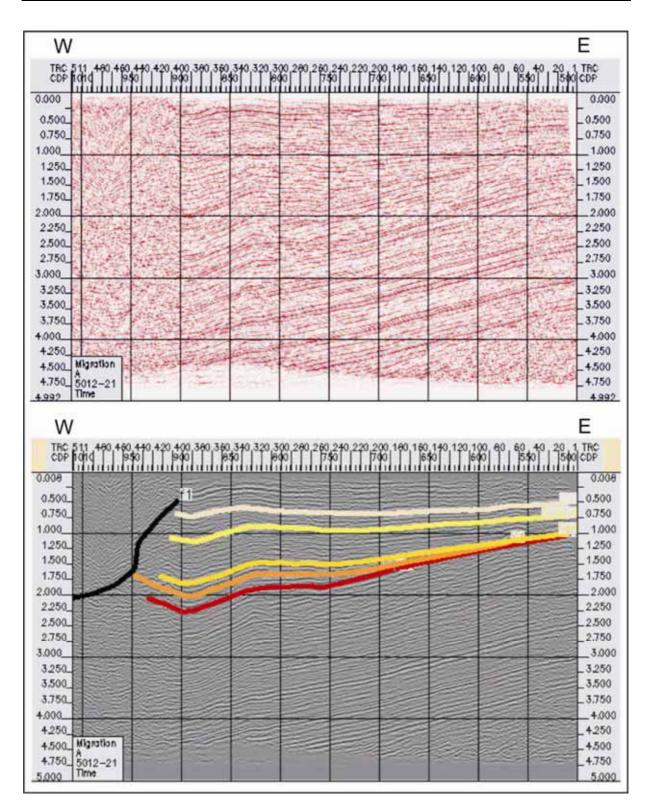


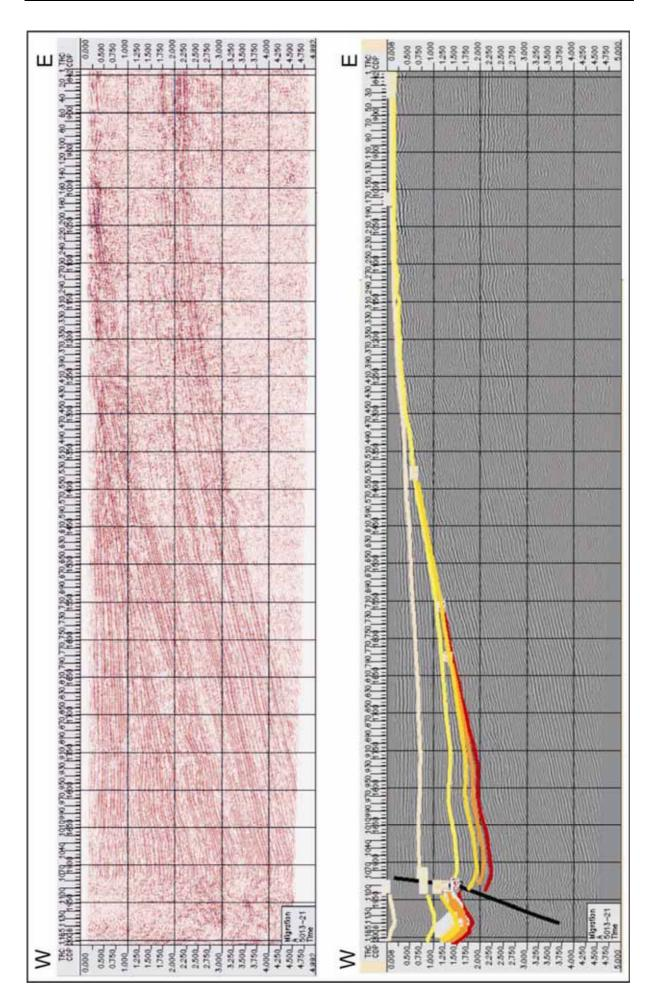


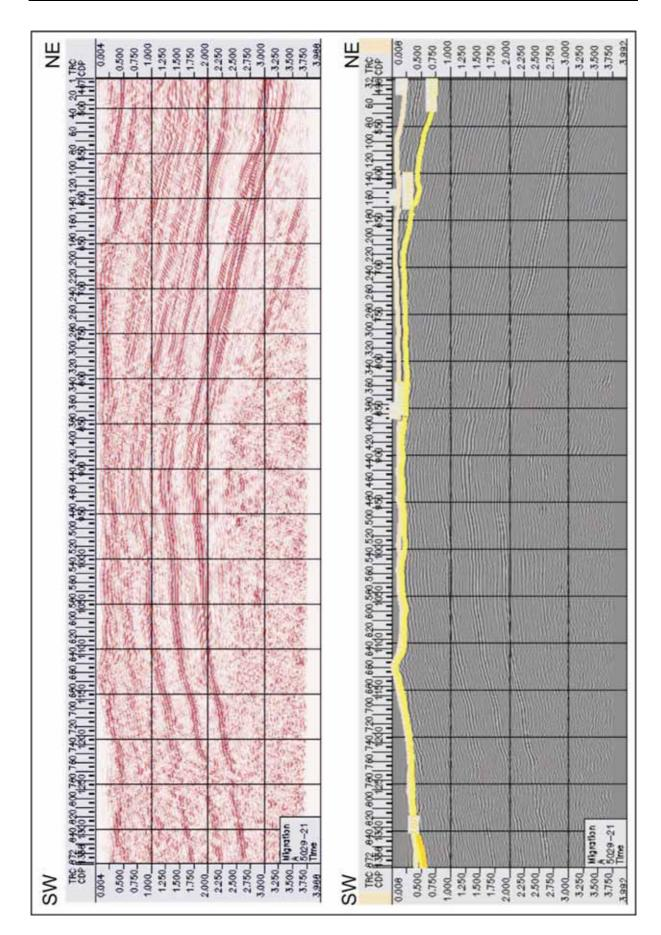


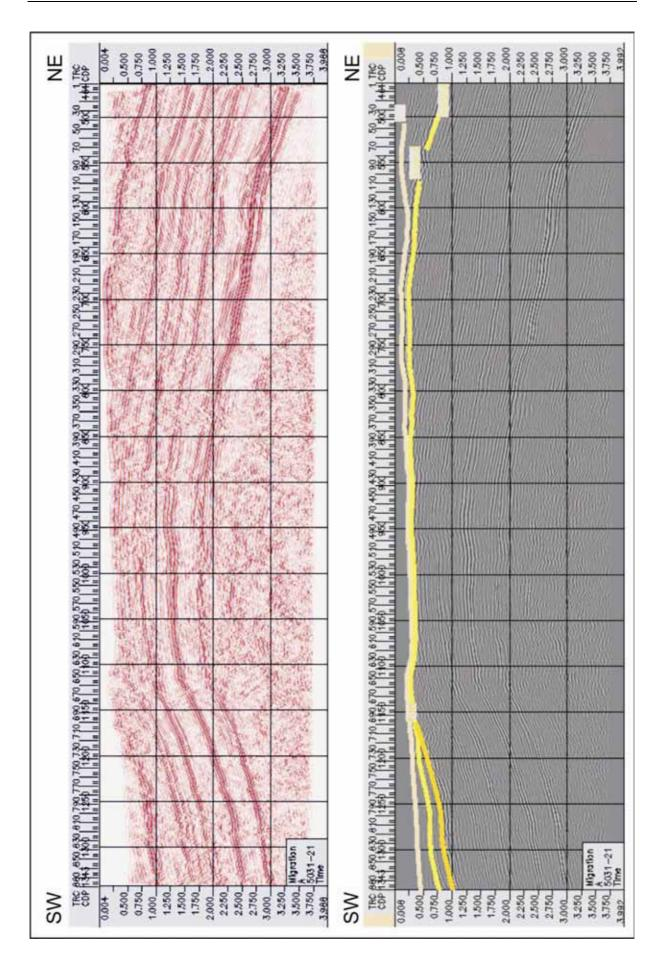


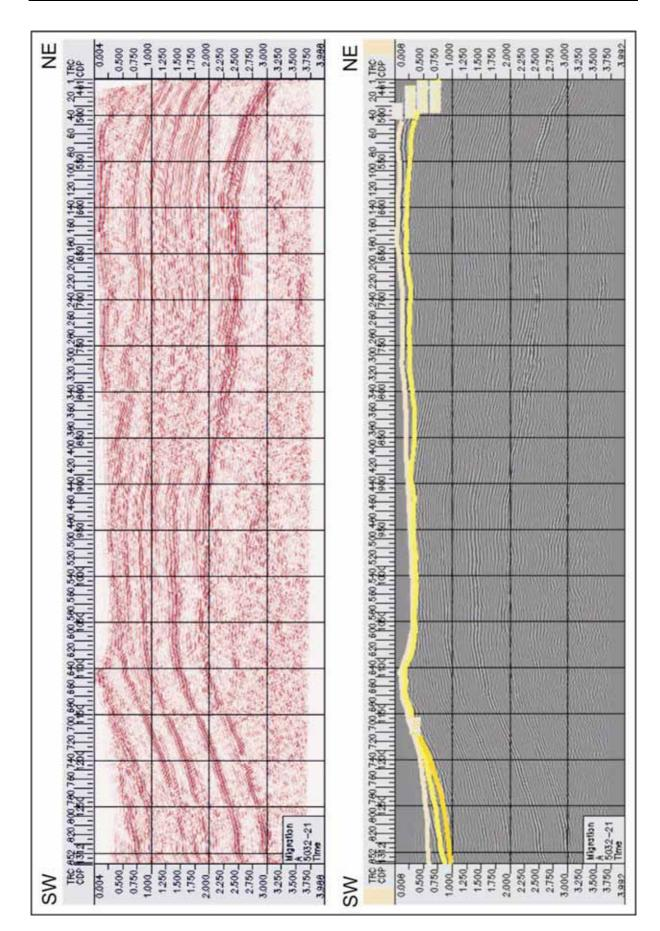












L S S S S S S S S S S S S S S S S S S S	0.500 0.500 0.750 1.000	1250 1500 -1.750 2.000	2250 22500 2.750 3.000		+250 +500 +3750 +386	SE 語語	0.006	-1250 -1500 -1750 -1750	2250 2500 2750 X000	3250 3500 3750 4.000	+500
1130				E.S		2	E MANNIE				
100 1100	1 10					11,000,11					
				Tor La		1 1001 1001					
1120				March Contraction		066 016				a de la composición de la comp	
0511				C.		066/02/02/02/02/02/02/02/02/02/02/02/02/02/					_
000 000 000 0		11		A LAN		8 06978 0			5		
1000						620.040.00			111		-
140.600	1			Self S		00 740 400 620 640 660					
440 500 520 540 540 540 540 620 620 640 640 640 740 720 740 740 740 670 620 640 660 660 620 920 940 660 640 7 1744 1744 1744 1604 1604 1 944 1 954 1506 1506 1754 1754 1756 1 14 14 14 14 14 14 14 14 14 14 14 14 14	11	1111				720.740.74				No Carlo	
640.700.7 900	A REAL					640.700.7 900					
0 640 660	A Post	N 18		-		바이 바이 바이 하이 하이 하이 하이 하이 하이 하이 하이 가이 하이 100 1704 1704 100 100 100 100 100 100 100 100 100 100 100 100 100 100 100 100					
900 600 62	「「「					540.600.6 600.6					
750 540	新社			All C		0.540,560	₽—		11		_
40 500 53	1 H					He 500 53					
044 044 044											
00 + 00 + 00			No.	a a a a a		60 400 42					
340.360.3	1 3		ALC: N	San		540.360.3 260 1					
0.500.530 500		137	1102	A State		60.300.320 [500] [
240.210.2 460	112		11/1			240.240.2					
VVC TRC 1.20.40 60 60 100 120 140 160 160 250 250 250 250 250 250 350 340 350 350 450 450 450 4 COP 640 1.250 10 130 10 130 140 161 140 161 140 161 160 161 160 161 160 161 160 161 160 161 160 161 160 161 160	201	199		11		IVV TRC 1.201401 40140 120140 140 140 200 220 240 240 240 340 340 340 340 420 420 C0P 2401124011111304110114014011114040					
140 160 14	ST	1911		ALL.		140 100 1				Nain-	
300						0,100,120 300					
8 9 9 9	S.	1916			5 5	40 60 A					100 L
NVV COP 1400	122	222	न्नन	र र र र	4.260 Migrafian +.500 Migrafian +.750 5042-21	> 1000 1000 1000 1000 1000 1000 1000 1		222-	222	88800	4.750_ Migrafion
Z ^{≇8}	0200	1.750 1.750 2.000	2.250 2.500 2.750 3.000	3.250 3.500 3.750 4.000	+250 +500 +750	NN	0.006 0.500 0.750	1250 1500 1350 2000	2250	3.250 3.250 3.750 4.000	+.750

0.004	0.750	1250 1500 1750	2250 22500 2750	3250 33500 33500	+250 +500 +750	U Kas	0.000	1250	2250 2250 2750	3.750	+250 +500 +750
100				1		SE			6. 000		
0 000 000 00 00 00 00 00 00 00 00 00 00					-	0041					-
Co. 5404	Par		S ale	1.14		60 7 60 6 650 7 60 6			Ale de la		
00 140 1400 00 1400		音流	N.			1042 00			1		
1001 0	The P	All	1.1	100		0,700,7	a na	Halle	1 little	as for	
0.650		THE FU	1	1 + 21		668 6	T HERE				-
600 64		11.14	(Parker)	X N		620 64 000	12			16.2	
500 60 4 11 1		靈世		A Star		590.60					
440 440 440 500 550 540 540 540 640 620 640 660 640			のため	STA .		20 540 580 580 600 1 1 1 1 1 1 1 1 1 1 1 1 1 1 1 1 1 1 1				25.12	
500 5.20 100			All all all	1.20		500 520 400				(12.5300) Nava W	
84 84 84		11	The street			004 F80				A BAR	
				の日本		0440			all unse		
Dor out out of a				13 A.		00 too					
1.86		t at	A HILL	3.5		0.360					
108	1			and the second		00.320.3 600	<u>(</u>			0.5558	-
		1	1.	There are		80,280			M. Carl		
20.240 2			A.			20 240 280 280 380 320 240 280 280 380 320 240 280 280 280 380 320					
100 100 200 24	Y.	13	A. M.			00 S	1				
1 201	142	1		and the		0.180.180					
0 120 t	26		1. 1			100 120 140				1	
THE 1 20 40 40 100 120 140	100			11		40 10 				X	
40 %			110	14	utton 5-21						non A.
	2	रूर्र-	विवेचे	र्वत.	4.500 Mgraftan 4.750 5043-21 4.356 70m			688	111		4.500 Mignation 4.750 Augustion
0.004	0.750	1.750	2250	3.750	+250 +250 +750	NN Res	0200-	1250	2250	3.250 3.250 3.750	+250 +250

2.250_

2.750_

3.000_

3.250_ 3.500_ 3.750_ 4.000_

4.250_

4.500_ Migration 4.750_ 5044-21 5.000 Time

500_	The second	NE-	Carlor	A COLOR	13-12	and the second			FR. S.	and a start	Los
.750_				1	C. C. B.			1411			_0.7
000_	-	C Latter	A CONTRACTOR		a series as	and the second	1				1
250_	199			A B	1993年1	1 the	Ser al	and the second	and the second		_12
.500_	SPECIE		1275			1-5-3	B	the second second	1 and	all and	-14
.750_			13000		Estat.	100	1	CALCULAR CO.		No.	-1.7
250_	125	Rest	1	SET 3	all the second		12	and a fear	Ser. and	States and	22
500_		66.30	1	Parts In		the state			铁石亭		2.5
.750_				A THE		1000	1999年1月	200	2255		2.7
_000	125-11		P Participie		3593.3	and the second		대한민준지	在秋天;	ALC: NO	3
250_	11月11日		10.58	Contraction of the second	· 第二 (1)	同学家	14-3-63	建市理	大 一方	行行的	_32
.500_		這次這		The state		and the second	10. 16.		思想		_3.5
.750_	1.5	State of	A.C.	可能加强		Sec. and	1.353.			Section 1	_3.7
000_		1.000	1000	1.3248	P. PLIT	Contraction of the second	1.11.41	1000	THE LET		+
250_	Migration	13.2	100		and the second	2 Cato		EP-10	the law	1 Barris	-42
.750_	A 5044-21	二方の	150	Contraction of the	E C			2412		医疗液	4.7
996	Time	0008010		C SHOW	1000000	and the second second	100.00	1.5 TH 99101	CI (CARING	203.350	4
W											S
TRC 1	20,40	60,80,	100,120,14	0,160,160,2	200,220,24	0,260,260,3	500,320,34	0,360,360,4	K00,420,44	460,460,5	500, 530, TRC
COP	00	1111	1	0 160 160 2 00 1	1	"IIIIII		0,360,360,4	50 +20 +4 50 1 10		500, 530, TRC 201084 CDP
00	1000								Part International	1000	0
	and the second se	-	-			E and the second	Part of the second		200	Station of the local division of the local d	- 0.5
500			1200	the second		Contraction of the lot		A DESCRIPTION OF TAXABLE			and the owner of the

2.250

2.500

_2.750

3.250 3.500 3.750

_____4.000 _____4.250

_4.500 _4.750 _5.000

_ 3.000

701 THC 1 CDP 0.004	0.750	1.750	2.750	-3.000 -3.250 -3.250 -3.750 -3.750 -3.966	SE	0.750 0.750 1.000	-1.500 -1.750 -2.000	2.750 2.750 3.000 3.250
110	Sal 1		All a		.1		Mali	
10.66		Ser.			40 66			
1000			A STATE		623			MUK BAL
0 600					894	toon st fi		
80-1-	1.00			1000	88	suide N 198		
540.5			1 Alexandre		240			N. S. Barre
940	1			and the	00520	Ball of the		16 Jane 1983
111	e P	の地方			1005	R. C.		i unita daun
\$ <u>8</u> -	1	1		10.10	+10 +80 +80 500 520 540 560 540 600 620 640 66	1) de gran		
11			1000		384			
* <u>8</u> -		Contraction of the second	1. 1. 1. 1. 1. 1. 1. 1. 1. 1. 1. 1. 1. 1	Chest P	48 86 1 86 1	335861 32	35 12	100
390	10.1		1 1	教教	380		AL SHE	nth and the
999- 94-	1.10			Provide a	340.3	Will spin		
320.3		1	11 25		8.8			
300	to de	1	C. March		240 260 240 300 320 340 360 360	(1), A?		111
100 24		10.1	and the		1 28			UNCOU/
240			14 1 m	1.22		MERIN		
650	11 11	1. 1	17 100	10.44	640	2		
1907	ñ. ().	the fi		al an	120,140,160,140,200,220 0111111000110001000			Carles Carl
1 1 1 1 1 1 1 1 1 1 1 1 1 1 1 1 1 1 1 1	1.1.1	1	in the	0	0.16			
813011			E St	and and	138 1			1.
80-	20				128			
40 60 40		E NE			100 - 100 -			Section 14
8		A. H		10n	8-3			
COP 11 20		Ale .	C. H.	Mgration 5046-21 Time	The 1120		11 11	2.500 2.750 3.000 3.250
CDP CDP 0.004	0.750	1.500	2.250 2.500	3.750 3.750 3.750 3.750	NW CDP 0.008	0.750_0.750_0.750_0.750_0.750_0.0000_0.750_0.000000	1.750_ 1.750_ 2.000_ 2.000_	2.750 2.750 3.000 3.250

W - 000.0		F	0.000	W	1	E _ 0.000
0.500		T I	0.500			T E0.500
0.750_			_0.750			0.750
1.000			_1.000			1.000
1.250_			1.250		100	_ 1.250
1.500_	and and a star	Minteres St.	_1.500		1	1.500
1.750	Ser Edie	San Sta	1.750	Denight		_ 1.750
2.000			2.000			2.000
2.250	EB LAND		_2.250			per_2250
2.500	1- 5-5-19-	THE OWNER	2.500	- North Control of the local division of the	per	
2.750			_2.750	in the second		2.750
3.000	4	140	3.000	1	11 1 20	3.000
3.250	1 Partie		_3.250	1	1-	
3.500_	Carl Carl		_3.500			3.500
3.750_	73 4 1 7 8 1 1 P	FL. PATH	_3.750	- Alle	1200	
4.000	A Martin Carlo	1	4.000		Start Co	4.000
4250_	2017年1月1日	是新聞教育	_4.250	Stand In		L4250
4.500_	SEA CARDO		4.500		1.00	
4.750_			4.750			4.750
5.000	and the second	A start	_5.000 _	States.	Care Care	5.000
5.250_ Migra	tan Chart	The state of the	5.250	Migration	- and	_ 5.250

