J. Phys. A: Math. Theor. 57 (2024) 295003 (20pp)

https://doi.org/10.1088/1751-8121/ad5b2d

Memory effects in colloidal motion under confinement and driving

Arthur V Straube^{1,2,*} and Felix Höfling^{2,1}

- ¹ Zuse Institute Berlin, Takustr. 7, 14195 Berlin, Germany
- ² Freie Universität Berlin, Fachbereich Mathematik und Informatik, Arnimallee 6, 14195 Berlin, Germany

E-mail: straube@zib.de

Received 31 December 2023; revised 31 May 2024 Accepted for publication 24 June 2024 Published 4 July 2024



Abstract

The transport of individual particles in inhomogeneous environments is complex and exhibits non-Markovian responses. The latter may be quantified by a memory function within the framework of the linear generalised Langevin equation (GLE). Here, we exemplify the implications of steady driving on the memory function of a colloidal model system for Brownian motion in a corrugated potential landscape, specifically, for one-dimensional motion in a sinusoidal potential. To this end, we consider the overdamped limit of the GLE, which is facilitated by separating the memory function into a singular (Markovian) and a regular (non-Markovian) part. Relying on exact solutions for the investigated model, we show that the random force entering the GLE must display a bias far from equilibrium, which corroborates a recent general prediction. Based on data for the mean-square displacement (MSD) obtained from Brownian dynamics simulations, we estimate the memory function for different driving strengths and show that already moderate driving accelerates the decay of the memory function by several orders of magnitude in time. We find that the memory may persist on much longer timescales than expected from the convergence of the MSD to its long-time asymptote. Furthermore, the functional form of the memory function changes from a monotonic decay to a non-monotonic, damped oscillatory behaviour, which can be understood from a competition of confined motion and depinning. Our analysis of the

Original Content from this work may be used under the terms of the Creative Commons Attribution 4.0 licence. Any further distribution of this work must maintain attribution to the author(s) and the title of the work, journal citation and DOI.

^{*} Author to whom any correspondence should be addressed.

simulation data further reveals a pronounced non-Gaussianity, which questions the Gaussian approximation of the random force entering the GLE.

Supplementary material for this article is available online

Keywords: generalised Langevin equation, Brownian motion, non-equilibrium dynamics

1. Introduction

The transport of individual particles in inhomogeneous environments is complex and exhibits non-Markovian responses, i.e. memory effects, which reflect the influence of the past trajectory on the future motion of the particle. Typically, these memory effects depend on the timescales that are resolved in an experiment and they disappear at timescales longer than the slowest relaxation of the system. One goal of data-driven modelling is to develop effective stochastic models for the particle motion which encapsulate the interaction with the environment in generalised transport coefficients rather than explicitly including the details of the environment.

Mathematically, the non-Markovianity manifests itself in a non-trivial functional form of the corresponding transport propagator, where the deviations from the standard (Markovian) form appear as a generalisation of the diffusion coefficient $D(k,\omega)$ that depends on a wavenumber k and a frequency ω [1–3]. Here, we consider the long-range transport of a single particle, which is described by the small-wavenumber regime $(k \to 0)$ and which is encoded in the velocity autocorrelation function (VACF) Z(t) or, equivalently, the mean-square displacement (MSD); in particular, Z(t) and $D(k \to 0, \omega)$ are related to each other via a one-sided Fourier transform. Deviations from a linear increase of the MSD (as function of the lag time t) indicate non-Markovian behaviour, which typically approaches diffusive behaviour, i.e. a linear increase, at long times.

A widely employed framework for such non-Markovian behaviour of the MSD is the generalised Langevin equation (GLE, cf equation (3)), at the heart of which is a generalised friction $\zeta(t)$, termed memory function or memory kernel. Given $\zeta(t)$, the GLE generates particle trajectories with certain statistics and links, *inter alia*, $\zeta(t)$ and the MSD. The GLE has farreaching applications, for example, in microrheology experiments, where one follows the motion of a probe particle in a complex medium to determine the MSD and to conclude, via the corresponding frequency-dependent friction, on the visco-elastic, mechanical responses of the medium [4–6].

This phenomenological, top-down view is based on the observation of correlation functions or related quantities (e.g. the VACF or the MSD), whereas a complementary, bottom-up approach to the GLE is rooted in statistical mechanics and employs the projection operator techniques due to Zwanzig, Mori and others [7–9], see [10] for a review. A typical application is the projection on a suspended particle and thereby coarse-graining its interactions with a complex solvent [11, 12]; recent progress was made on the non-linear GLE [13–16] and on GLEs under non-equilibrium conditions [17–22]. In essence, the GLE may be seen as a means to encapsulate a large number of unresolved degrees of freedom in the memory function. This apparent reduction of the complexity comes in general at the price of introducing non-Markovian dynamics, which, however, may be amenable to approximations depending on the specific physical system at hand. If memory effects are entirely negligible, the Markovian approximation of the GLE reduces to the well-known Langevin equation, e.g. for the free diffusion of a Brownian particle on sufficiently long timescales.

It is a formidable challenge to parameterise the GLE from observations of a given complex system, that is, estimating $\zeta(t)$ from data for the MSD or related correlation functions. Today, several techniques are available for this task, which may roughly be divided into methods based on few-parameter families of ansatz functions to represent the memory function [23–25], and into ansatz-free methods in the time domain [26–29] or, via Fourier transforms, in the frequency domain [29–32]. Notable recent advances follow a different route and rely on memory estimation using bare trajectory data as input instead of correlation functions [33, 34].

Here, we consider the non-equilibrium dynamics of a Brownian particle in a corrugated potential landscape under external driving. Experimentally, colloidal model systems provide a unique control over both the driving force and the environment, where the latter may be realised as a potential landscape [35–41], as a structured substrate [42–44] or a complex liquid [45]. Furthermore, a considerable body of theoretical work is available for such systems (e.g. [35, 46, 47]), including also driven transport in random environments [48–50].

Specifically, we study the overdamped motion of a Brownian particle driven by a constant external force f across a corrugated potential landscape, which is of sinusoidal form with barrier height $2U_0$, wavelength λ and wavenumber $k = 2\pi/\lambda$. The corresponding overdamped Langevin equation for the particle's position x(t) reads

$$\zeta_0 \dot{x}(t) = f - U'(x) + \eta(t), \qquad U(x) = U_0 (1 - \cos kx),$$
 (1)

where ζ_0 denotes the particle's friction constant in the absence of the potential and we have assumed that the force points perpendicular to the grooves of the landscape and the *x*-axis is aligned with the force, rendering the problem essentially one-dimensional. The random force $\eta(t)$ is a Gaussian white noise with mean $\langle \eta(t) \rangle = 0$ and covariance $\langle \eta(t) \eta(t') \rangle = 2k_{\rm B}T\zeta_0\delta(t-t')$ in agreement with the fluctuation–dissipation relation, where *T* is the temperature of the solvent.

In equilibrium (f=0), the confining potential slows down Brownian motion at long times compared to free diffusion [51, 52]. In terms of the MSD, there is a crossover between diffusive regimes at short and long times with diffusion constants $D_0 = k_{\rm B}T/\zeta_0$ and $D_{\infty} < D_0$, respectively. Out of equilibrium, f>0, the presence of the driving force breaks the spatial inflection symmetry at x=0 and the system exhibits a non-vanishing drift velocity $v_{\rm D}=\lim_{t\to\infty}\langle\Delta x(t)\rangle/t$ in terms of the displacement $\Delta x(t):=x(t)-x(0)$. Fluctuations of the position around this mean drift give rise to dispersion and one defines the MSD as the variance $\delta x^2(t):=\langle\Delta x(t)^2\rangle-\langle\Delta x(t)\rangle^2$ with a corresponding long-time diffusivity $D_{\infty}=\lim_{t\to\infty}\delta x^2(t)/(2t)$. Exact expressions for $v_{\rm D}(f)$ and $D_{\infty}(f)$ are available in the literature [46, 53, 54] and are quoted below (cf equations (29) and (30)).

Here, we will show that the dynamics due to equation (1) can be reproduced by means of an overdamped version of the GLE equation, which reads (cf equation (16)):

$$\zeta_0 \dot{x}(t) = f - \int_0^t \zeta_{\text{reg}}(t - s) \,\dot{x}(s) \,\mathrm{d}s + \xi(t) \,; \tag{2}$$

such that the confinement due to the potential U(x) is encapsulated in the regular, continuous part $\zeta_{\text{reg}}(t)$ of the memory function. The latter depends on the potential, but also on the driving force f, which is a well-known fact [24, 55]. There are recent avenues [13–15] to develop non-equilibrium GLEs which employ the equilibrium memory function (as given for f = 0), which comes at the price that the velocity enters the convolution integral non-linearly and the particle is subject to an effective systematic force, given by the potential of mean force and depending on the both U(x) and f. Here, we will stick to the linear GLE.

2. Non-equilibrium GLE and its memory function

For a colloidal bead of mass m at position $\mathbf{r}(t)$ moving in d-dimensional space with velocity $\mathbf{v}(t) = \dot{\mathbf{r}}(t)$ and experiencing an external, constant force \mathbf{f} , the linear (in \mathbf{v}) GLE may be written as [9, 10, 56]

$$m\dot{\mathbf{v}}(t) = \mathbf{f} - \int_0^t \zeta(t - s; \mathbf{f}) \, \mathbf{v}(s) \, \mathrm{d}s + \boldsymbol{\xi}_{\mathbf{f}}(t) \,. \tag{3}$$

Due to the force f, the isotropic symmetry is broken and non-vanishing mean values of vectorial observables are possible. In addition, the system is driven out of equilibrium in such a way that we can still expect the existence of a stationary statistical ensemble. In particular, the latter permits a non-zero drift velocity $v_D = \langle v(t) \rangle$ and it defines the temperature T via the variance $\operatorname{Var}(v_i) = \langle (\delta v_i)^2 \rangle = k_{\rm B} T/m$ for every Cartesian component δv_i of $\delta v(t) := v(t) - v_D$.

The key ingredients of equation (3) are the memory function $\zeta(t; f)$ and the random force $\xi_f(t)$, both of which depend on f. The random force may be biased for strong driving, i.e. in the non-linear response regime, and one expects a non-vanishing mean [11, 21]. Therefore, we define

$$\overline{\boldsymbol{\xi}}_{\boldsymbol{f}} := \langle \boldsymbol{\xi}_{\boldsymbol{f}}(t) \rangle. \tag{4}$$

Furthermore, $\xi_f(t)$ is approximated as a coloured Gaussian noise such that its covariance satisfies the fluctuation–dissipation relation,

$$\langle \delta \boldsymbol{\xi}_{\boldsymbol{f}}(t) \otimes \delta \boldsymbol{\xi}_{\boldsymbol{f}}(t') \rangle = k_{\mathrm{B}} T \zeta(|t - t'|; \boldsymbol{f})$$
(5)

with $\delta \xi_f(t) = \xi_f(t) - \overline{\xi}_f$; in the absence of isotropy, $\zeta(t; f)$ is $d \times d$ matrix-valued.

The stationary drift velocity may be obtained from the GLE as the mean response of the bead to the driving force. Taking the ensemble average of equation (3) in the long-time limit yields

$$0 = f - \lim_{t \to \infty} \int_0^t \zeta(t - s; f) \, \mathbf{v}_{\mathbf{D}}(f) \, \mathrm{d}s + \overline{\xi}_f \tag{6}$$

and thus

$$\nu_{\mathrm{D}}(f) = \zeta_{\infty}(f)^{-1} \left(f + \overline{\xi}_{f} \right), \tag{7}$$

in terms of the macroscopic, static friction coefficient $\zeta_{\infty}(f) := \int_0^{\infty} \zeta(s; f) \, ds$. In the linear response regime, for small driving force, it holds $v_{\rm D}(f) \propto f$, which implies that $\zeta(t)$ becomes independent of f in this regime and that the noise is unbiased, $\overline{\xi}_{f \to 0} = 0$.

The long-range transport properties beyond v_D are encoded in the (matrix-valued) VACF, $Z(t; f) = \langle \delta v(t) \otimes \delta v(0) \rangle$, which is naturally expected to depend on the driving force. Defining Z(t; f) in terms of the velocity fluctuation $\delta v(t)$ instead of the velocity v(t) itself is the suitable generalisation to the non-equilibrium situation. Building the corresponding scalar product for equation (3) and averaging yields the evolution equation of the VACF:

$$m\dot{Z}(t; \mathbf{f}) = \mathbf{f} \cdot \langle \delta \mathbf{v}(0) \rangle - \int_{0}^{t} \zeta(t - s; \mathbf{f}) \langle [\delta \mathbf{v}(s) + \mathbf{v}_{D}(\mathbf{f})] \cdot \delta \mathbf{v}(0) \rangle \, \mathrm{d}s + \langle \mathbf{\xi}_{\mathbf{f}}(t) \cdot \delta \mathbf{v}(0) \rangle$$
$$= -\int_{0}^{t} \zeta(t - s; \mathbf{f}) \, Z(s; \mathbf{f}) \, \mathrm{d}s, \tag{8}$$

where we have exploited stationarity, $\langle \delta v(t) \rangle = 0$ for any $t \ge 0$, and the independence of $\xi_f(t)$ and $\delta v(0)$. We emphasise that equation (8) has the same form as in equilibrium, which is due

to the use of δv for the definition of Z(t; f). In the following, we will often not indicate the explicit force dependence of the occurring quantities to avoid a cluttering of the notation.

Equation (8) is a linear integro-differential equation with the initial value $Z(0) = k_{\rm B}T/m$. It reduces to an algebraic equation for the one-sided Fourier (or: Fourier–Laplace) transform $\hat{Z}(\omega) := \int_0^\infty {\rm e}^{{\rm i}\omega t} Z(t) \, {\rm d}t$ with complex frequency ω such that ${\rm Im}\,\omega > 0$. This equation is straightforward to solve for $\hat{Z}(\omega)$, yielding

$$\hat{Z}(\omega) = k_{\rm B}T \left[-i\omega m + \hat{\zeta}(\omega) \right]^{-1}. \tag{9}$$

Relation (9) provides a one-to-one link between the (complex matrix-valued) memory kernel $\hat{\zeta}(\omega)$ and the VACF. Given Z(t) and thus $\hat{Z}(\omega)$, equation (9) may also be considered as the defining relation for $\hat{\zeta}(\omega)$, which uniquely implies the memory function $\zeta(t)$ as its (real matrix-valued) Fourier backtransform,

$$\zeta(t) = \frac{2}{\pi} \int_0^\infty \cos(\omega t) \operatorname{Re} \hat{\zeta}(\omega) \, d\omega.$$
 (10)

In particular, $\hat{\zeta}(\omega)$ may be used to postulate equation (3) as a stochastic process that generates the prescribed Z(t). The fact that Z(t) is a correlation function also guarantees the existence of a coloured noise $\xi(t)$ with correlator $k_{\rm B}T\zeta(t)$, so that the fluctuation–dissipation relation (5) is satisfied [57, 58]. This noise can be shifted suitably to satisfy equation (4), which does not change the covariance in equation (5).

The standard Langevin equation,

$$m\dot{\mathbf{v}}(t) + \zeta_0 \mathbf{v}(t) = \mathbf{f} + \boldsymbol{\xi}(t) , \qquad (11)$$

is contained in equation (3) as the special case where $\zeta(t) = \zeta_0 \mathbb{1} \delta_+(t)$ is given by the identity matrix $\mathbb{1}$ and a half-sided Dirac δ -function $\delta_+(t)$ on $t \geqslant 0$; the latter is understood in the sense that $\int_0^\infty g(t) \, \delta_+(t) \, \mathrm{d}t = g(0)$ for continuous test functions g(t). Correspondingly, the noise $\xi(t)$ is Gaussian white noise, independent of f, such that $\langle \xi(t) \rangle = 0$ and $\langle \xi(t) \otimes \xi(t') \rangle = 2k_\mathrm{B}T\zeta_0\mathbb{1}\delta(t-t')$ with $\delta(t) = \delta_+(|t|)/2$. Solving equation (8) for this case yields $Z(t) = Z(0) \exp(-\gamma_0|t|)$ with the relaxation rate $\gamma_0 = \zeta_0/m$. In the frequency domain, this corresponds to

$$\hat{Z}(\omega) = \frac{k_{\rm B}T}{-i\omega m + \zeta_0} \mathbb{1},\tag{12}$$

and, by comparison to equation (9), $\hat{\zeta}(\omega) = \zeta_0 \mathbb{1}$ reduces to a constant, Markovian friction. One concludes that any contribution to $\zeta(t)$ beyond this singular part (equivalently, any non-exponential decay of the VACF, Z(t)) indicates the presence of memory effects.

3. Overdamped limit of the GLE

3.1. Derivation

For application to overdamped dynamics, some modifications of the GLE and the definition of the memory function are needed. We proceed in two steps: First, we explicitly split off the singular, Markovian part of the memory kernel, which we assume to be also isotropic:

$$\zeta(t) = \zeta_0 \mathbb{1}\delta_+(t) + \zeta_{\text{reg}}(t), \qquad (13)$$

such that $\zeta_{\text{reg}}(t)$ is continuous as $t \to 0$ (see [59] for a similar splitting of the VACF). This turns equation (3) into

$$m\dot{\mathbf{v}}(t) + \zeta_0 \mathbf{v}(t) = \mathbf{f} - \int_0^t \zeta_{\text{reg}}(t-s) \, \mathbf{v}(s) \, \mathrm{d}s + \boldsymbol{\xi}_f(t) \,. \tag{14}$$

In particular, one explicitly sees that the standard Langevin equation, equation (11) is memoryless, $\zeta_{\rm reg}(t)=0$, or Markovian. Second, we move to the overdamped regime by the usual assumption that the inertial force is negligible compared with the friction force, $m\dot{v}(t) \ll \zeta_0 v(t)$. This implies that the inertial relaxation time γ_0^{-1} is small compared to the timescales of interest, $t\gg\gamma_0^{-1}$. Equivalently, in the frequency domain, we require that

$$|\omega| \ll \gamma_0 = \frac{\zeta_0}{m} \,. \tag{15}$$

The notion of the overdamped limit is such that the condition $t \gg \gamma_0^{-1}$ is fulfilled for all t > 0, which is realised by taking the limit $\gamma_0 \to \infty$, or, equivalently, by letting $m \to 0$ at constant ζ_0 . The overdamped limit of equation (3) follows to be

$$\zeta_0 \mathbf{v}(t) = \mathbf{f} - \int_0^t \zeta_{\text{reg}}(t - s) \mathbf{v}(s) \, \mathrm{d}s + \mathbf{\xi}_{\mathbf{f}}(t) ; \qquad (16)$$

the equilibrium form (f = 0) of this overdamped GLE was derived previously for the monomer dynamics in a Rouse chain [60, 61] and was employed in the context of anomalous diffusion [62]. Time integration yields a closed stochastic integral equation for the displacement $\Delta \mathbf{r}(t) = \int_0^t \mathbf{v}(s) \, ds$:

$$\Delta \boldsymbol{r}(t) = \zeta_0^{-1} \left(\boldsymbol{f} + \overline{\boldsymbol{\xi}}_{\boldsymbol{f}} \right) t - \zeta_0^{-1} \int_0^t \zeta_{\text{reg}} \left(t - s \right) \Delta \boldsymbol{r}(s) \, \mathrm{d}s + \boldsymbol{R}(t) \,, \tag{17}$$

which is driven by the centred Gaussian process $\mathbf{R}(t) := \zeta_0^{-1} \int_0^t [\boldsymbol{\xi}(s) - \overline{\boldsymbol{\xi}}_f] ds$. This process has vanishing mean, $\langle \mathbf{R}(t) \rangle = \mathbf{R}(0) = 0$, and, recalling equation (5), is characterised by the covariance

$$\langle \mathbf{R}(t) \otimes \mathbf{R}(t') \rangle = \zeta_0^{-2} \int_0^t \int_0^{t'} k_{\rm B} T[2\zeta_0 \mathbb{1} \delta(s - s') + \zeta_{\rm reg}(|s - s'|)] \, \mathrm{d}s \, \mathrm{d}s'$$

$$= 2D_0 \mathbb{1} \min(t, t') + D_0 C_{\rm reg}(t) + D_0 C_{\rm reg}(t') - D_0 C_{\rm reg}(|t - t'|), \qquad (18)$$

given in terms of $D_0 = k_B T/\zeta_0$ and the **f**-dependent correlation function

$$C_{\text{reg}}(t) := \zeta_0^{-1} \int_0^t (t - s) \, \zeta_{\text{reg}}(s) \, \mathrm{d}s, \tag{19}$$

which is analogous to a familiar relation for the VACF (see below, equation (22)). The contribution $2D_0\mathbbm{1}\min(t,t')$ refers to free Brownian motion, i.e. a scaled Wiener process. (For the derivation of equation (18), it is helpful to perform the integrals over s and s' first for $t' \ge t$; then, the term $D_0C_{\text{reg}}(t)$ corresponds to the case s > s' and the last two terms result from s < s'.)

3.2. VACF

The relation between the memory function and the VACF is given by the overdamped limit of equation (8), but may also be obtained from equation (16) directly:

$$\zeta_0 Z(t) = -\int_0^t \zeta_{\text{reg}}(t - s) Z(s) \, \mathrm{d}s. \tag{20}$$

This is a linear Volterra equation of the second kind in the function Z(t); in particular, equation (20) does not contain the time derivative $\dot{Z}(t)$, which is present in equation (8). Performing the Fourier-Laplace transform of equation (20) or, alternatively putting $\hat{\zeta}(\omega) = \zeta_0 \mathbb{1} + \hat{\zeta}_{reg}(\omega)$ in equation (9) and letting $m \to 0$, one obtains:

$$\hat{Z}(\omega) = D_0 \left[\mathbb{1} + \hat{\zeta}_{\text{reg}}(\omega) / \zeta_0 \right]^{-1}. \tag{21}$$

which may serve as the overdamped version of the definition of the memory kernel, analogously to equation (9).

The reference case of unconfined Brownian motion of an overdamped particle, $\zeta_0\dot{r}(t)=f+\xi(t)$, corresponds to the memoryless situation, $\zeta_{\rm reg}(t)=0$ (equation (16)). Then, the noise R(t) in equation (17) simplifies to a Wiener process. For the VACF, it follows from equation (21) that $\hat{Z}(\omega)=D_0\mathbb{1}$ and, in the time domain, we have $Z(t)=D_0\mathbb{1}\delta_+(|t|)$. This result coincides with the overdamped limit for the underdamped particle considered above, $Z(t)=\lim_{\gamma_0\to\infty}D_0\gamma_0\mathbb{1}\exp(-\gamma_0|t|)$.

3.3. MSD

Given data for Z(t), equation (20) may be used to estimate the regular part of the memory function, $\zeta_{\rm reg}(t)$. For overdamped dynamics, however, the displacement $\Delta r(t)$ is naturally observed in both experiments and simulations. Thus, we wish to connect the memory function $\zeta_{\rm reg}(t)$ of the overdamped GLE and the MSD, the latter being defined as $\delta r^2(t) = \langle |\Delta r(t)|^2 \rangle$. Here and in the following, we will either consider isotropic motion in d-dimensional space or the motion along a fixed Cartesian axis (d=1); in particular, the matrix-valued VACF Z(t) is replaced by the average of its diagonal entries, ${\rm tr} Z(t)/d$, which is a scalar³.

Combining equation (20) with the Green–Kubo type relation for the MSD,

$$\delta r^2(t) = 2d \int_0^t (t - s)Z(s) \, ds,$$
 (22)

we arrive at the integral equation

$$\delta r^{2}(t) = 2dD_{0}t - \frac{1}{\zeta_{0}} \int_{0}^{t} \zeta_{\text{reg}}(t-s) \, \delta r^{2}(s) \, \mathrm{d}s.$$
 (23)

The equation follows either from the associativity of the convolution operation or, more elementarily, by multiplication of equation (20) with 2d(t-s) and integration over s from 0 to t. At short times, where the integral term is negligible since $\delta r^2(0) = 0$, the asymptote reproduces free Brownian motion, $\delta r^2(t \to 0) \simeq 2dD_0t$. As mentioned above, this contribution corresponds to the singular term in the decomposition (13). Thus, any deviation of the

³ For anisotropic transport, one should work with the covariance tensor $\langle \Delta \mathbf{r}(t) \otimes \Delta \mathbf{r}(t) \rangle$ instead of the MSD.

MSD from a linear increase contributes to the memory encapsulated in $\zeta_{\rm reg}(t)$. At long times, one anticipates another diffusive regime on physical grounds (except for non-ergodic dynamics), $\delta r^2(t\to\infty)\simeq 2dD_\infty t$, which defines the effective diffusivity D_∞ . The regular part of the memory function completely encodes a possible enhancement or suppression of D_∞ relative to D_0 (see below).

Equation (23) is a linear Volterra convolution equation of the second kind with respect to $\delta r^2(t)$ for given $\zeta_{\text{reg}}(t)$, which may be solved by discretising the integral with, e.g. the trapezoidal rule [63]. We aim, however, at extracting the memory function $\zeta_{\text{reg}}(t)$ for a given MSD, $\delta r^2(t)$. For reasons of numerical stability [28, 29], we choose to work with the integral of equation (23) to solve for the dimensionless memory integral, $G(t) := \zeta_0^{-1} \int_0^t \zeta_{\text{reg}}(s) ds$, which obeys

$$\int_{0}^{t} \delta r^{2}(s) \, ds = dD_{0}t^{2} - \int_{0}^{t} G(t - s) \, \delta r^{2}(s) \, ds$$
 (24)

with the initial condition G(0) = 0. Afterwards, the regular part of the memory function follows from differentiation, $\zeta_{\text{reg}}(t) = \zeta_0 G'(t)$.

As a general consequence of the splitting of the friction in equation (13), the long-time limit of the memory integral, $G_{\infty} := G(t \to \infty)$, is related to the effective, macroscopic friction via

$$\zeta_{\infty} = \int_0^{\infty} \zeta(s) \, \mathrm{d}s = \zeta_0 \left(1 + G_{\infty} \right). \tag{25}$$

Together with the Green-Kubo and Einstein relations, $\hat{Z}(\omega \to 0) = D_{\infty} = k_{\rm B}T/\zeta_{\infty}$ (see equation (9)), it follows that G_{∞} quantifies the reduction of the diffusivity,

$$G_{\infty} = \frac{\Delta D}{D_{\infty}} := \frac{D_0 - D_{\infty}}{D_{\infty}}.$$
 (26)

We emphasise that the relations between $\delta r^2(t)$, Z(t), $\zeta(t)$, and G(t) given in sections 2 and 3 are valid in any stationary ensemble and do not hinge on the notion of equilibrium.

3.4. Numerical estimation of the memory function

In order to estimate the memory function from MSD data, we proceed as follows. First, we assume that $\delta r^2(t)$ is given on a semi-geometrically spaced time grid (see, e.g. [29, 64–66]). Such a grid is a suitable choice to represent the characteristic behaviour of the MSD on logarithmic scales; moreover, it allows for the efficient sampling of the MSD with a multiple- τ correlation technique [64, 67]. A uniform linear grid would become increasingly redundant with increasing lag time t and the use of such a dense grid would unnecessarily introduce a statistical 'high-frequency' noise in the data at long times, which is detrimental to the numerical stability. On the other hand, data on a uniform time grid are required for the standard deconvolution algorithm to invert equation (24). For these reasons, we take the data for $\delta r^2(t)$ given on a semi-geometrically spaced grid and interpolate them on a uniform, equidistantly spaced grid, $\delta r_i^2 = \delta r^2(t_i)$ with $t_i = i \Delta t$ ($i = 0, 1, \ldots$).

Second, given the data points δr_i^2 , we employ the trapezoidal rule to discretise the integrals in equation (24) and solve for $G_i = G(t_i)$ with the initial values $\delta r_0^2 = 0$ and $G_0 = 0$. We arrive at a recurrence relation for G_i (i > 0):

$$G_{i} = \frac{1}{\delta r_{1}^{2}} \left[dD_{0} \Delta t (i+1)^{2} - \sum_{i=1}^{i} \delta r_{j}^{2} - \frac{1}{2} \delta r_{i+1}^{2} - \sum_{i=2}^{i} G_{i+1-j} \delta r_{j}^{2} \right].$$
 (27)

Third, having obtained the values G_i on the uniform grid, it remains to compute the memory function, $\zeta_{\text{reg}}(t) = \zeta_0 G'(t)$ using finite differences:

$$G'_0 = (G_1 - G_0)/\Delta t$$
 and $G'_i = (G_{i+1} - G_{i-1})/(2\Delta t)$ for $i > 0$. (28)

Note the data for G_i may suffer from statistical noise, which results in unphysical oscillations of the derivative, especially at short times, and hence in the estimate of $\zeta_{\text{reg}}(t)$. To improve the quality of the results, we did the following. At the interpolation step, we combined a smaller (Δt_1) and larger (Δt_2) time resolution, such that $\Delta t_1 < \Delta t < \Delta t_2$. The interpolated data sets for the MSDs yield results for $\zeta_{\text{reg}}(t)$ which better reproduce shorter and longer times, respectively, and which match on intermediate lag times.

4. Overdamped Brownian motion under confinement

In this section, the framework developed in sections 2 and 3 is applied to and tested on colloidal diffusion in a sinusoidal potential landscape (equation (1)). For this basic problem, a number of analytic results have been worked out in the past [46, 51–54, 68]. Due to the symmetry of the potential, it is sufficient to consider only the one-dimensional transport along the x-axis, which is normal to the ripples of the potential.

4.1. Analytic solution for the long-time transport

In equilibrium (f = 0), the effective long-time diffusion constant was calculated as [51, 52]

$$D_{\infty} = \frac{D_0}{|I_0(v)|^2},\tag{29}$$

where $v = U_0/k_{\rm B}T$ is the strength of the confinement relative to the thermal energy and $I_{\nu}(x)$ denotes the modified Bessel function of the first kind of order ν . Because of $I_0(0) = 1$ and $I_0(x) \geqslant I_0(0)$, we see that the effective diffusivity is maximum in the absence of the confinement, $D_{\infty} = D_0$ for $U_0 = 0$, and it is suppressed due to the corrugation of the potential, leading to $D_{\infty} < D_0$ for $U_0 > 0$.

Out of equilibrium (f > 0) the drift velocity was obtained by Stratonovich [53] and reads

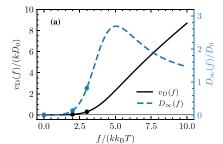
$$v_{\rm D}(f) = \frac{kD_0}{\pi} \frac{\sinh(\pi \kappa)}{|I_{\rm i\kappa}(v)|^2},\tag{30}$$

where $\kappa = f/(kk_{\rm B}T)$ specifies the relative driving strength; the order of the Bessel function becomes purely imaginary and is non-integer valued. For weak driving, $f \ll kU_0$, the drift $v_{\rm D}(f)$ is strongly suppressed and varies exponentially, whereas for strong driving, $f \gg kU_0$, it approaches from below the linear increase, $v_{\rm D}(f) \simeq \zeta_0^{-1} f$, indicating effectively unconfined transport (figure 1(a)). The corresponding long-time diffusivity was calculated only recently by Reimann *et al* [46, 54]:

$$D_{\infty}(f) = D_0 \frac{\langle \mathcal{I}_{\pm}(x,f)^2 \mathcal{I}_{\mp}(x,f) \rangle_x}{\langle \mathcal{I}_{\pm}(x,f) \rangle_x^3}, \tag{31}$$

in terms of

$$\mathcal{I}_{\pm}(x,f) = \langle \exp\left[\pm \left(U_{\text{eff}}(x,f) - U_{\text{eff}}(x \mp y,f)\right)/k_{\text{B}}T\right]\rangle_{v}; \tag{32}$$



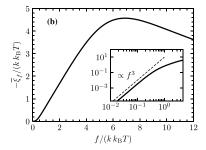


Figure 1. (a) Analytic predictions for the dependence of the long-time transport on the driving force f: mean drift velocity $v_D(f)$ (black solid line, equation (30)) and diffusion constant $D_{\infty}(f)$ (dashed blue line, equation (31)). Symbols indicate simulation results (section 4.3) for exemplary driving forces. (b) Non-equilibrium bias $\overline{\xi}_f < 0$ of the random force $\xi_f(t)$ of the GLE (equations (3) and (16)); $\overline{\xi}_f$ is calculated from the predictions for $v_D(f)$ and $\zeta_{\infty}(f) = k_B T/D_{\infty}(f)$ using equation (7). Inset: double-logarithmic representation of $-\overline{\xi}_f$ in comparison to a behaviour $\sim f^3$ (dashed blue line). In both panels, the amplitude of the potential landscape is set to $U_0 = 5k_B T$.

 $\langle \cdots \rangle_x = \lambda^{-1} \int_{x_0}^{x_0 + \lambda} \cdots dx$ denotes the spatial average over one wavelength λ of the landscape and $U_{\rm eff}(x;f) = -fx + U(x)$ is a tilted potential that, in addition to the landscape, includes the external force. The dependence of $D_{\infty}(f)$ on the driving force exhibits a maximum near the critical force $f_{\rm cr} = kU_0$ of the athermal $(D_0 = 0)$ depinning transition; for small driving, the diffusivity is strongly suppressed, $D_{\infty}(f) \ll D_0$ (figure 1(a)). In the linear response regime, the solutions in equations (30) and (31) satisfy an Einstein relation:

$$v_{\rm D}(f) \simeq \frac{f}{k_{\rm B}T} D_{\infty}(f) , \qquad f \to 0.$$
 (33)

In the context of the non-equilibrium GLE (equations (3) and (16)), the predictions for the long-time transport coefficients allow us to infer the bias $\bar{\xi}_f$ of the random force $\xi_f(t)$. From inversion of equation (7), it holds

$$\bar{\xi}_f = [k_{\rm B}T/D_{\infty}(f)] v_{\rm D}(f) - f < 0,$$
(34)

which is negative due to $v_D(f) \leqslant \zeta_0^{-1} f$ for all f. Below the critical force f_{cr} , the bias $\overline{\xi}_f$ increases apparently linearly as f is increased (figure 1(b)). However, inspection of the numerical data for weak driving suggests that $\overline{\xi}_{f\to 0} \sim f^3$ (inset of figure 1(b)), which is in line with recent theoretical predictions for the coarse-grained dynamics of a Hamiltonian many-particle system, obtained within the Mori projection formalism [21].

4.2. Analytic solution for the dynamics in equilibrium

In equilibrium (f=0), the underdamped analogue of the dynamic problem in equation (1) was studied by Fulde et~al~[68], who give an analytic solution in terms of continued fractions for the frequency-dependent electron mobility, $\hat{\mu}(\omega) := (k_{\rm B}T)^{-1} \int_0^t {\rm e}^{{\rm i}\omega t} Z(t) \, {\rm d}t$. They showed that truncating the continued fraction already at the second order provides a reasonably good approximation:

$$\hat{\mu}(\omega) \approx \left[-im\omega + \zeta_0 + \zeta_0 \alpha k^2 D_0 / \left(-i\omega + \tau_m^{-1} \right) \right]^{-1}$$
(35)

with constants $\tau_{\rm m} > 0$ and $\alpha = \upsilon I_1(\upsilon)/I_0(\upsilon)$. Performing the overdamped limit, $m \to 0$, in this expression and proceeding to the VACF, $\hat{Z}(\omega) = k_{\rm B}T\hat{\mu}(\omega)$, we arrive at

$$\hat{Z}(\omega) \approx \frac{D_0}{1 + \frac{\alpha \tau_0^{-1}}{-i\omega + \tau_m^{-1}}}, \qquad \tau_0 := \frac{1}{k^2 D_0}.$$
 (36)

All occurring quantities are known except for the time $\tau_{\rm m}$, which is found from matching the long-time diffusivity, $\hat{Z}(\omega \to 0) = D_{\infty}$, with its value given in equation (29), which yields

$$\tau_{\rm m} = \frac{|I_0(v)|^2 - 1}{\alpha \tau_0^{-1}} = \frac{1}{\alpha} \left(\frac{1}{k^2 D_\infty} - \frac{1}{k^2 D_0} \right) = \frac{\tau_0}{\alpha} \frac{\Delta D}{D_\infty},\tag{37}$$

where $\Delta D := D_0 - D_{\infty} \geqslant 0$.

The frequency-dependent memory kernel $\hat{\zeta}(\omega) = \zeta_0 + \hat{\zeta}_{reg}(\omega)$ follows from the comparison of equation (36) with equation (21), which yields for the regular part:

$$\hat{\zeta}_{\text{reg}}(\omega) \approx \frac{\alpha \tau_0^{-1} \zeta_0}{-i\omega + \tau_m^{-1}}.$$
(38)

Transforming this result to the time domain, we obtain the total memory function (equation (13)) with the regular part

$$\zeta_{\text{reg}}(t) = \zeta_0 \, \alpha \tau_0^{-1} \, e^{-t/\tau_{\text{m}}} = \zeta_0 \frac{\Delta D}{D_\infty \tau_{\text{m}}} e^{-t/\tau_{\text{m}}},$$
(39)

and the memory integral $G(t) = \zeta_0^{-1} \int_0^t \zeta_{\text{reg}}(s) ds$:

$$G(t) = \frac{\Delta D}{D_{\infty}} \left(1 - e^{-t/\tau_{\rm m}} \right). \tag{40}$$

Hence, the long-time limit, $G_{\infty} = \Delta D/D_{\infty}$, quantifies the reduction of the diffusivity (equation (26)) and $\tau_{\rm m}$ is the characteristic timescale of the memory effects in G(t) and thus in $C_{\rm reg}(t)$.

For the VACF in the time domain, we need to backtransform $\hat{Z}(\omega)$ given in equation (36). To this end, we single out the Markovian short-time diffusion first:

$$\hat{Z}(\omega) - D_0 = -D_0 \frac{\alpha \tau_0^{-1}}{-i\omega + \tau_m^{-1} + \alpha \tau_0^{-1}}.$$
(41)

This suggests to define the rate

$$\tau_{\rm c}^{-1} = \tau_{\rm m}^{-1} + \alpha \tau_{\rm 0}^{-1} \tag{42}$$

and, thus, we have

$$Z(t) = D_0 \delta_+(t) - \frac{\Delta D}{\tau_c} e^{-t/\tau_c}. \tag{43}$$

Here, with account of equations (37) and (42) we made use of the relation $D_0 \alpha \tau_0^{-1} = \Delta D \tau_c^{-1}$. After further integration, for the time-dependent diffusivity, $D(t) = \int_0^t Z(s) ds$, and for the MSD, $\delta x^2(t) = 2 \int_0^t D(s) ds = 2 \int_0^t (t-s) Z(s) ds$, it follows:

$$D(t) = D_{\infty} + \Delta D e^{-t/\tau_{c}}, \tag{44}$$

$$\delta x^{2}(t) = 2D_{\infty}t + 2\Delta D\tau_{c}\left(1 - e^{-t/\tau_{c}}\right).$$
 (45)

These results, relying on the approximation to $\hat{Z}(\omega)$ (equation (36)) are found to accurately reproduce the true dynamics as obtained from Brownian dynamics simulations (figure 2).

We note that the quantities Z(t), D(t) and $\delta x^2(t)$ evolve at the timescale

$$\tau_{\rm c} = \frac{D_{\infty}}{D_0} \tau_{\rm m} \,, \tag{46}$$

which means that the memory function varies more slowly, at a stretched timescale, relative to the position/velocity correlations of the particle. On the other hand, the particle position has two relaxation channels (equation (42)): directly via Markovian diffusion, with rate $\alpha \tau_0^{-1}$, and via barrier crossings with rate $\tau_{\rm m}^{-1}$. The latter rate depends on how strongly free diffusion is reduced due to the confinement, which is quantified by $G_{\infty} = \Delta D/D_{\infty}$. In particular for high barriers, $U_0 \gg k_{\rm B}T$, the mobility of the particle is strongly suppressed, $D_{\infty} \ll D_0$, which leads to a separation of the timescales at which Z(t), D(t) and $\delta x^2(t)$ at one hand and the memory function $\zeta_{\rm reg}(t)$ on the other hand relax: $\tau_{\rm c} \ll \tau_{\rm m}$.

We note further that the functional forms of equations (43)–(45) have already been anticipated in our earlier work [44]. The main difference is that, there, they were based on an ad hoc assumption for the form of Z(t), whereas in this work, they are a consequence of the approximation equation (36), which includes all parametric dependencies on the confining potential.

4.3. MSD data from Brownian dynamics simulations

We have run Brownian dynamics simulations for the dynamics in equation (1) to obtain data for the MSD at different driving forces f. To this end, we have used k^{-1} , k_BT , and τ_0 (equation (36)) as the units of length, energy, and time, respectively. This choice of scales is equivalent to setting k=1, $k_BT=1$ and $D_0=1$; in particular, it implies $\zeta_0=k_BT/D_0=1$. The remaining control parameters of the problem are the height of the potential barrier, $2U_0$, and the external force, f. As we have shown in section 4.2 for the equilibrium case (f=0), the timescales τ_c , characterising positional correlations (including the MSD, the VACF and the diffusivity) and τ_m , characterising noise correlations and the memory function of the GLE, may differ strongly. To ensure a visible separation of these timescales on one hand and still to be able to capture both crossovers in the simulations, we set the amplitude of the landscape to $U_0=5k_BT$. This yields $\tau_c\approx 0.22\tau_0$ and $\tau_m\approx 166\tau_0$. Going beyond the analytically tractable case f=0, we have also simulated non-equilibrium situations with driving forces $f=2kk_BT$ and $f=3kk_BT$ to investigate the effect of driving on the dynamics.

More specifically, we integrated equation (1) numerically up to the time $t = 5 \times 10^8 \tau_0$ using the Euler–Maruyama scheme with a timestep of $\delta t = 0.0025\tau_0$. The moments $\langle x(t)^n \rangle$ for $n = 1, \ldots, 4$ were calculated with a moving time average and, additionally, an ensemble average over 30 independent realisations for each value of the force f. The MSD was obtained as the variance $\delta x^2(t) := \operatorname{Var}(x(t)) = \langle x(t)^2 \rangle - \langle x(t) \rangle^2$ on a semi-geometric time grid (see section 3.4).

Our approach yields results for the drift velocity $v_D(f)$ and the effective long-time diffusivity $D_{\infty}(f)$ that agree very well with the corresponding predictions (equations (30) and (31)), see figure 1 and table 1. The comparably high potential barrier ($U_0 = 5k_BT$) considered here leads to a strong suppression of the long-time diffusivity in equilibrium [$D_{\infty}(f=0)$] by three orders of magnitude relative to the free diffusivity D_0 . The MSD shows a crossover between

Table 1. Theoretical predictions and simulation results for the long-time transport coefficients in equilibrium (f=0) and far from equilibrium. The columns show the driving force f, the drift velocity $v_{\rm D}(f)$, the effective long-time diffusivity $D_{\infty}(f)$, and the long-time limit $G_{\infty}=G(t\to\infty)$ of the dimensionless memory integral.

	$v_{\mathrm{D}}(f)/(kD_{0})$		$D_{\infty}(f)/D_0$		G_{∞}	
$f/(kk_{\rm B}T)$	equation (30)	sim.	equation (31)	sim.	equation (26)	sim.
0	0	$<3 \times 10^{-7}$	0.001 348	0.001 382	740.8	740.3
2	0.044 957	0.044 959	0.13844	0.13839	6.223	6.230
3	0.295 84	0.29577	0.81623	0.81759	0.2252	0.2221

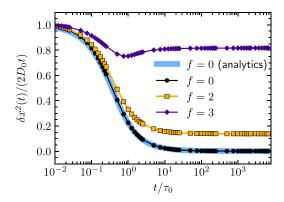
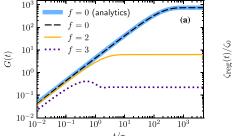


Figure 2. Results for the MSD $\delta x^2(t)$, rescaled by $2D_0t$ for free diffusion. The data were obtained from Brownian dynamics simulations for $U_0 = 5k_{\rm B}T$ at three different values of the driving force f. The long-time limits of the data correspond to the effective diffusivity, $D_{\infty}(f)/D_0$. The bold blue line shows the analytic prediction in equilibrium (equation (45)), symbols mark actual simulation data, and thin lines are guides to the eye.

the two values as a function in time (figure 2). To this end, plotting the ratio $\delta x^2(t)/(2D_0t)$ allows one to infer the diffusion coefficients at short and long times directly from the graph; on double-logarithmic scales, such a graph may be interpreted as a simplistic approximation to the timescale-dependent diffusivity, $D(t) = \partial_t \delta r^2(t)/2$, up to the factor D_0 . Moreover, the MSD data for f = 0 follow closely the approximate analytic solution which is available in equilibrium (equation (45)). The suppression of $D_{\infty}(f)/D_0$ is weakened as the driving force is increased from f = 0 to $f = 3kk_BT$ and the monotonic decay of $\delta x^2(t)/(2D_0t)$ becomes non-monotonic for large forces; for even stronger driving, one anticipates that $D_{\infty}(f) > D_0$, which is accompanied by a pronounced increase of $\delta x^2(t)/(2D_0t)$ for longer times, $t \gtrsim \tau_0$ (figure 1).

4.4. Results for the memory function and its integral

Based on the MSD data presented in figure 2, we have calculated the memory integral G(t) and the regular part of the memory function, $\zeta_{\text{reg}}(t) = \zeta_0 G'(t)$, as described in section 3.4. In order to more clearly resolve the behaviour at short and long timescales, we have combined results from data sets with sampling timesteps $\Delta t_1 = 0.001\tau_0$ and $\Delta t_2 = 0.1\tau_0$ for each force value, which yields overlapping results for G(t) and $\zeta_{\text{reg}}(t)$ at intermediate timescales. As a



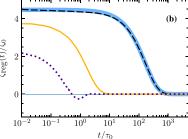


Figure 3. (a) Memory integrals G(t) obtained numerically from the MSD data (figure 2) for $U_0 = 5k_BT$ and three different values of the driving force f. The bold blue line corresponds to the analytic result in equilibrium (f = 0) (equation (40)). (b) Memory functions $\zeta_{\rm reg}(t) = \zeta_0^{-1} G'(t)$ obtained by numerical differentiation of the data shown in panel (a). The bold blue line is the prediction in equilibrium (equation (39)).

consistency check, the equilibrium data obtained from this approach agree very well with the approximate (yet accurate) analytic solutions, without any fit parameters (figure 3).

The memory integral G(t) exhibits a linear growth at short times, $G(t \to 0) \simeq \zeta_0^{-1} \zeta_{\text{reg}}(t \to 0) t$ and saturates monotonically at long times, $G(t \to \infty) = G_{\infty}$ (figure 3(a)). The limiting value satisfies the relation $G_{\infty} = (D_0 - D_{\infty})/D_{\infty}$ (equation (26)), also far from equilibrium (table 1). Due to the high potential barriers considered here $(U_0 = 5k_BT)$, it holds $D_{\infty} \ll D_0$ in equilibrium and thus $G_{\infty}(f=0) \gg 1$. In equilibrium, the two regimes in G(t) are delimited by the crossover timescale $\tau_{\rm m} \approx 166\tau_0$ for the present model parameters, which is well corroborated by the data in figure 3(a). For increasing driving force f, the decrease of D_{∞} goes hand in hand with a decrease of G_{∞} and, concomitantly, of the crossover timescale,

$$\tau_{\rm m} \approx \zeta_0 G_{\infty} / \zeta_{\rm reg} \left(t \to 0 \right) \,.$$
 (47)

This relation follows from matching the asymptotic regimes at short and long times; in equilibrium, it is already implied by the analytic solution in equations (39) and (40). This estimate of the crossover time appears still reasonable for $f=2kk_{\rm B}T$, but breaks down for larger forces (e.g. $f=3kk_{\rm B}T$) due to a distinctly non-monotonic behaviour of G(t). In the latter case, G(t) exhibits a maximum at intermediate times (here, at $t\approx 0.5\tau_0$), which hints at the competition of two timescales governing the behaviour of G(t). We note that, qualitatively speaking, the non-monotonicity of G(t) for $f=3kk_{\rm B}T$ mirrors the non-monotonic feature of the corresponding rescaled MSD, $\delta r^2(t)/(2t)$ (figure 2). For stronger driving such that $D_\infty > D_0$, one anticipates from equation (26) that G(t) becomes negative at long times; in particular, $G_\infty < 0$.

Finally, we have obtained the memory functions $\zeta_{\text{reg}}(t)$ from numerical differentiation of G(t) for the three investigated values of the driving force (figure 3(b)). All curves converge to finite values $\zeta_{\text{reg}}(t \to 0)$ at short timescales and they decay to zero for long times. The equilibrium data for $\zeta_{\text{reg}}(t)$ are in close agreement with the prediction in equation (39), which exhibits a single-exponential decay to zero with rate τ_{m}^{-1} . Driving the system moderately out of equilibrium, the memory function retains the monotonic decay for $f = 2kk_{\text{B}}T$, but it picks up the non-monotonicity in G(t) for the largest force considered here; in this case, $\zeta_{\text{reg}}(t)$ shows damped oscillation about zero. Such a non-monotonic decay of the memory function (and of correlation functions in general) is a genuine non-equilibrium effect that has been observed also in other colloidal systems [45, 69–71]; it is excluded for overdamped dynamics in equilibrium, which requires that correlation functions are completely monotone functions [72–74];

only in this case, they may be approximated by a superposition of decaying exponentials with positive weights, which is also known as a Prony series [75].

The non-monotonicity of $\zeta_{\rm reg}(t)$ for $f=3kk_{\rm B}T$ is inherited from the time-dependent diffusivity D(t) (see data in figure 2 for a simplistic approximation). It results from different physical mechanisms at short and long timescales: With high probability, the particle starts near a minimum of the potential landscape, which has a similar effect as a harmonic confinement. Thus, the diffusivity at short times decreases from its microscopic value, $D'(t\to 0)<0$ with $D(0)=D_0$. At longer times, the finiteness of the effective barrier height becomes relevant, which may speed up the dispersion, in particular, for driving forces near the threshold force $f_{\rm cr}$ of the depinning transition. For weak driving, $D_\infty\ll D_0$ and D(t) decays monotonically to its long-time limit, $D_\infty=D(t\to\infty)$. For stronger forces such that $D_\infty(f)>D_0$, there is a time window where the diffusivity increases, D'(t)>0, which suggests that the long-time limit is approached from below. Hence, D(t) is non-monotonic and displays a minimum at intermediate timescales; the investigated force $f=3kk_{\rm B}T=0.6f_{\rm cr}$ is just at the onset of this behaviour.

The short-time value $\zeta_{reg}(t \to 0)$ is a non-trivial quantity and is one of the factors determining the persistence time τ_m of the memory effects, which may be defined in general as (see equation (47) for equilibrium and weak driving)

$$\tau_{\rm m} = \frac{1}{\zeta_{\rm reg}(t \to 0)} \int_0^\infty t \, \zeta_{\rm reg}(t) \, \mathrm{d}t. \tag{48}$$

Overall, one infers from the data shown in figure 3(b) that the timescale $\tau_{\rm m}$ is diminished by three orders of magnitude if the driving is increased from f=0 (equilibrium) to $f=3kk_{\rm B}T$. We note that $\zeta_{\rm reg}(t)$, together with ζ_0 , determines the autocorrelation function of the random force R(t), introduced after equation (17).

4.5. Non-Gaussian effects

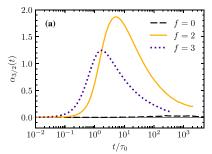
The GLEs considered here are linear in their variable, either the velocity in the underdamped description (equation (3)) or the displacement in the overdamped limit (equation (17)). Combined with a Gaussian (coloured) noise, this implies that the generated solutions for v(t) or $\Delta r(t)$ are Gaussian processes again, since the linear superposition of Gaussian variables (with deterministic coefficients) is Gaussian again [76]. In complex transport, this is usually an approximation, the quality of which may be quantified in terms of the so-called non-Gaussian parameters, defined as the normalised cumulants of the displacement [2, 3]:

$$\alpha_{n/2}(t) := \frac{\kappa_n(t)}{c_{n/2} \kappa_2(t)^{n/2}}, \qquad n = 3, 4, \dots$$
 (49)

with constants $c_m = (2m-1)!! = 2^m \Gamma(m+1/2)/\Gamma(1/2)$ for transport in d=1 dimensions, e.g. $c_{3/2} = \sqrt{8/\pi}$ and $c_2 = 3$. We note that the higher-order cumulants are normalised by $\kappa_2(t) = \delta x^2(t)$, which is the MSD, since the cumulants for odd n vanish for isotropic setups without driving. The cumulants $\kappa_n(t)$ are determined from the characteristic function $F(q,t) = \langle \exp(iq \Delta x(t)) \rangle$ for 'wavenumber' $q \to 0$ via

$$\sum_{n\geqslant 1} \frac{(\mathrm{i}q)^n}{n!} \,\kappa_n(t) = \log F(q,t) = \log \sum_{n\geqslant 0} \frac{(\mathrm{i}q)^n}{n!} \langle \Delta x(t)^n \rangle \,; \tag{50}$$

the second relation allows one to obtain $\kappa_n(t)$ from the moments $\langle \Delta x(t)^{n'} \rangle$ with $n' \leq n$ upon matching powers in q. For Gaussian transport, F(q,t) has a Gaussian shape in q and, thus, the



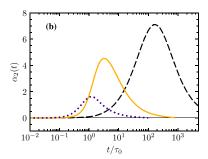


Figure 4. Non-Gaussian parameters of the particle displacement $\Delta x(t)$ after time t. The lines show simulation results for the (a) third and (b) fourth normalised cumulants $\alpha_{n/2}(t) := \kappa_n(t)/[c_{n/2}\kappa_2(t)^{n/2}]$ for three different driving forces f (in units of $k k_B T$) and fixed potential amplitude $U_0 = 5k_B T$.

cumulants vanish, $\kappa_n(t)=0$, for $n\geqslant 3$. Due to the central limit theorem (CLT), this property is also expected to hold at sufficiently long timescales for transport in a complex environment that appears homogeneous at macroscopic scales [3]. One shows easily, for independent increments contributing to $\Delta x(t)$, that $\kappa_n(t\to\infty)=O(t)$ and, hence, $\alpha_{n/2}(t)=O(t^{-n/2+1})$ decays algebraically for long times.

For the present problem of colloidal motion driven across a periodic landscape, we have calculated the non-Gaussian parameters $\alpha_{3/2}(t)$ and $\alpha_2(t)$ from the simulated trajectories for three different driving forces (figure 4). In all cases, $\alpha_{n/2}(t \to 0) = 0$ at short times, which reflects the completely overdamped, diffusive motion at short timescales. Also, $\alpha_{n/2}(t \to \infty) = 0$, which follows from the potential landscape being characterised by a single wavelength $\lambda = 2\pi/k$; thus, the motion at much larger distances resembles a hopping process of independent steps. In equilibrium, $\alpha_{3/2}(t)$ remains zero at all times due to symmetry; however, $\alpha_2(t)$ displays a pronounced peak at long times, $t \approx \tau_{\rm m}$. This implies that the distribution of $\Delta x(\tau_m)$ deviates considerably from a Gaussian and is much broader than what the corresponding value of the MSD would suggest.

The presence of a driving force f > 0 diminishes the peak height in $\alpha_2(t)$ as f is increased; at the same time, the peak position shifts to shorter time scales, similarly to what we have observed in the memory function (figure 3). The broken isotropy permits a non-trivial behaviour of the odd cumulants: we observe peaks in $\alpha_{3/2}(t)$ at intermediate times which are analogous to the peaks in $\alpha_2(t)$. In both quantities, the peaks are located at similar f-dependent timescales, which are of the same magnitude as the persistence time of the memory effects.

5. Summary and conclusions

We have studied memory effects in colloidal motion under confinement and driving. To this end, we have considered a Brownian particle driven over a sinusoidal landscape as a prototypical model system, which also admits experimental implementations [35, 36, 38–40]. Here, we are interested in a GLE where the environment (i.e. the potential landscape) is accounted for by the memory kernel and which reproduces the essential transport behaviour of the full model. We have addressed two questions: First, what are the implications of driving from the perspective of coarse-graining, i.e. which modifications of the GLE are necessary to account for driving the dynamics far from equilibrium? The second question addresses the estimation of memory functions from data, for which established methods exist for the conventional,

underdamped GLE. How can one adapt these methods to the case of completely overdamped dynamics, i.e. for instantaneous momentum relaxation?

The starting point was the linear GLE for the particle velocity, amended by a constant, external force (equation (3)). While it has been clear that the memory function in this approach depends on the external force, it has been recognised only recently [11, 21] that, outside of the linear response regime, the random force must be biased (equation (7)). The pronounced non-linear response of the model investigated here appears as an ideal benchmark for this situation, in particular, since detailed analytic predictions are available for the transport properties (sections 4.1 and 4.2). Indeed, these results corroborate the previously predicted [21] cubic increase of the random force bias, $\bar{\xi}_{f\to 0} \sim f^3$ (figure 1). Yet, we note that the GLE studied here and the one derived in [21] differ in the details.

Considering a non-equilibrium, yet stationary ensemble, it is crucial that autocorrelation functions are defined in terms of the fluctuations about the mean value; examples for observables with non-vanishing mean are the particle velocity, but also the random force. Given such a correlation function (e.g. the VACF), the analytic properties of the corresponding memory function guarantee the existence of a random force that satisfies a fluctuation—dissipation relation (equation (5)). Hence, the GLE (3) is justified without resorting to a projected dynamics. We emphasise that the relations (9) and (21) between the VACF and the memory functions are at the heart of this approach to the GLE; they are valid for any stationary relaxation dynamics, in and far from equilibrium. Nevertheless, it would be desirable and is left for future research to derive equation (3) using, e.g. a Mori projection onto the particle degrees of freedom, but coarse-graining out the potential landscape U(x) (which may be thought of as infinitely many static degrees of freedom).

Regarding the overdamped limit of the GLE, we have decomposed the memory function $\zeta(t)$ into a singular Markovian contribution and a regular part (equation (13)). This has allowed us to perform the overdamped limit similarly as for the standard Langevin equation and to obtain a stochastic integral equation for the displacement (equation (17)). The latter, however, is no longer in the form of an evolution equation; its solution is driven by a random process R(t) which is a superposition of a free diffusion and a more regular Gaussian process with its covariance determined by $\zeta_{\text{reg}}(t)$. In addition to the advantage of regularisation, the splitting of $\zeta(t)$ collects all memory effects in the regular part.

For the estimation of the memory function from time series data, we have employed an ansatz-free deconvolution in the time domain; in particular, we have not prescribed a certain form to the memory function. Following up on our earlier study [29] and after some adjustments to the case of overdamped dynamics, we have developed a numerical scheme that yields the memory function from MSD data as the sole input (section 3.4 and figure 3). From a practical point of view, the non-equilibrium situation is handled by changing to a comoving coordinate frame, i.e. by subtracting the drift with constant speed v_D from the position data. For the deconvolution procedure, we suggest to estimate the integral G(t) of the memory function first, which has the trivial initial condition G(0) = 0 instead of the unknown value of $\zeta_{\text{reg}}(t \to 0)$ that is needed when solving for $\zeta(t)$ directly. The memory function is eventually obtained from numerical differentiation of G(t). We have demonstrated the high accuracy of the approach by comparing the estimated long-time limits $G_{\infty} = G(t \to \infty)$ to the analytic predictions (table 1). Moreover, we have validated the full time dependence of the estimated memory function against accurate predictions in equilibrium, without any parameter fitting (figure 3 and equation (39)).

Our analysis of the equilibrium dynamics, which is based on a continued-fraction representation of the frequency-dependent mobility [68], shows that the relaxation of positional correlations (encoded in quantities such as the MSD, the VACF and the timescale-dependent

diffusivity) is governed by the timescale τ_c , which is different from the decay time τ_m of the memory function. For a large amplitude U_0 of the potential landscape, the long-time diffusion of the Brownian particle is strongly suppressed, $D_\infty \ll D_0$, which implies a clear separation of the two timescales, $\tau_c \ll \tau_m$ (equation (42)). Thus, memory effects can still be present at timescales orders of magnitude longer than what the convergence of the MSD to its long-time asymptote would suggest (figure 2). At variance to this observation, the memory relaxation time is the relevant timescale for the non-Gaussian parameters, which exhibit pronounced peaks near τ_m (figure 4). The comparably fast convergence of the MSD can be understood from the equilibrium result $\tau_c^{-1} = \tau_m^{-1} + \alpha \tau_0^{-1}$ (equation (42)): the superposition of rates suggests that Markovian diffusion within the potential wells $(\alpha \tau_0^{-1})$ is another relaxation mechanism for the Gaussian part of positional correlations, in addition to the much slower barrier crossing (τ_m^{-1}) .

Out of equilibrium, our study relies on data from Brownian dynamics simulations. We have exemplified the implications of steady driving for the transport behaviour and its memory function using two intermediate values of the driving force, which are already deep in the non-linear response regime but still well below the depinning transition. The driving results in a systematic reduction of the memory with respect to its magnitude $\zeta_{\text{reg}}(t \to 0)$ and its persistence time $\tau_{\rm m}$; in particular, the total integral of the memory function $G_{\infty}=\Delta D/D_{\infty}$ decreases. These trends are expected to change for stronger driving such that $\Delta D < 0$, which implies $G_{\infty} < 0$ and thus requires an extended temporal regime where $\zeta_{\text{reg}}(t) < 0$. The onset of such a behaviour is already anticipated from the non-monotonic variation of $\zeta(t)$ for the larger of the two driving forces $(f = 3kk_BT)$. For overdamped dynamics, such a non-monotonic decay of the memory function is a unique fingerprint of non-equilibrium; similar observations have been made for other colloidal systems out of equilibrium [45, 69–71]. The non-monotonic behaviour of $\zeta(t)$ is inherited from the timescale-dependent diffusivity D(t) and we have identified the underlying physical mechanism as a competition between confined motion (decreasing the diffusivity at short times) and depinning (which, for sufficiently strong driving, leads to an enhanced dispersion at long times).

In summary, we have put forward a non-equilibrium GLE for the overdamped dynamics of colloidal motion in an external potential. As a consequence of driving the dynamics out of the linear response regime, the random force entering the GLE has a non-vanishing mean. Under the Gaussian approximation for the random force, the coarse-grained dynamics reproduces the transport properties and the dynamic responses correctly at the level of the first and second moments of the displacements (including corresponding correlation functions such as the VACF). Our simulation results, however, indicate pronounced deviations from a Gaussian displacement distribution (figure 4), which requires that the random force is a non-Gaussian process. To this end, it would be of interest to characterise the statistics and the degree of the non-Gaussianity of the random force $\xi_f(t)$ or, equivalently, of the random displacements R(t) in equation (17), obtained within Brownian dynamics simulations of the full problem in equation (1).

The present study was restricted to driving forces below the critical depinning force $f_{\rm cr}$. It appears as a rewarding future task to investigate the ramifications of the depinning transition on the memory function and to test for non-analytic anomalies, in particular, in the low temperature limit, where $D_{\infty}(f_{\rm cr})$ diverges due to the phenomenon of giant diffusion. Eventually, another interesting variation of the present problem is obtained by utilising self-propulsion as a means to drive the colloidal dynamics out of equilibrium [77]. Can the additional internal degrees of freedom (i.e. the orientation of an anisotropic particle) be incorporated into the memory function of the GLE? How would such a coarse-grained dynamics respond to an external driving force?

Data availability statement

All data that support the findings of this study are included within the article and its supplementary files.

Acknowledgments

We thank Hugues Meyer and Friederike Schmid for helpful discussions and for pointing us to some new literature [11, 21]. Financial support by Deutsche Forschungsgemeinschaft (DFG, German Research Foundation) under Project No. 523950429 and under Germany's Excellence Strategy—MATH+: The Berlin Mathematics Research Center (EXC-2046/1)—Project No. 390685689 (Subprojects AA1-18 and EF4-4) is gratefully acknowledged.

ORCID iDs

```
Arthur V Straube https://orcid.org/0000-0002-8993-017X Felix Höfling https://orcid.org/0000-0002-5961-132X
```

References

- [1] Hansen J-P and McDonald I 2006 Theory of Simple Liquids 3rd edn (Academic)
- [2] Boon J P and Yip S 1991 Molecular Hydrodynamics (Dover Publications, Inc.) (reprint)
- [3] Höfling F and Franosch T 2013 Rep. Prog. Phys. 76 046602
- [4] Puertas A M and Voigtmann T 2014 J. Phys.: Condens. Matter 26 243101
- [5] Waigh T A 2016 Rep. Prog. Phys. 79 074601
- [6] Rigato A, Miyagi A, Scheuring S and Rico F 2017 Nat. Phys. 13 771
- [7] Zwanzig R 1960 J. Chem. Phys. 33 1338
- [8] Mori H 1965 Prog. Theor. Phys. 33 423
- [9] Kubo R 1966 Rep. Prog. Phys. 29 255
- [10] Schilling T 2022 Phys. Rep. 972 1

100 012126

- [11] Shea J, Jung G and Schmid F 2024 Soft Matter 20 1767
- [12] Milster S, Koch F, Widder C, Schilling T and Dzubiella J 2024 J. Chem. Phys. 160 094901
- [13] Glatzel F and Schilling T 2021 Europhys. Lett. 136 36001
- [14] Ayaz C, Scalfi L, Dalton B A and Netz R R 2022 Phys. Rev. E 105 054138
- [15] Vroylandt H 2022 Europhys. Lett. 140 62003
- [16] Di Cairano L 2022 J. Phys. Commun. 6 015002
- [17] Meyer H, Voigtmann T and Schilling T 2017 J. Chem. Phys. 147 214110
- [18] Netz R R 2018 J. Chem. Phys. 148 185101
- [19] Jung G and Schmid F 2021 Soft Matter 17 6413
- [20] Doerries T J, Loos S A M and Klapp S H L 2021 J. Stat. Mech. 033202
- [21] Koch F, Erle J and Schilling T 2024 Phys. Rev. Res. 6 1012032
- [22] Jung G 2024 J. Phys. A: Math. Theor. 57 095004
- [23] Gottwald F, Karsten S, Ivanov S D and Kühn O 2015 J. Chem. Phys. 142 244110
- [24] Daldrop J O, Kowalik B G and Netz R R 2017 Phys. Rev. X 7 041065
- [25] McKinley S A and Nguyen H D 2018 SIAM J. Math. Anal. 50 5119
- [26] Jung G, Hanke M and Schmid F 2017 J. Chem. Theory Comput. 13 2481
- [27] Meyer H, Pelagejcev P and Schilling T 2020 Europhys. Lett. 128 40001
 [28] Kowalik B, Daldrop J O, Kappler J, Schulz J C F, Schlaich A and Netz R R 2019 Phys. Rev. E
- [29] Straube A V, Kowalik B G, Netz R R and Höfling F 2020 Commun. Phys. 3 126
- [30] Tassieri M, Evans R M L, Warren R L, Bailey N J and Cooper J M 2012 New J. Phys. 14 115032
- [31] Rivas-Barbosa R, Escobedo-Sánchez M A, Tassieri M and Laurati M 2020 Phys. Chem. Chem. Phys. 22 3839

- [32] Nishi K, Kilfoil M L, Schmidt C F and MacKintosh F C 2018 Soft Matter 14 3716
- [33] Vroylandt H, Goudenège L, Monmarché P, Pietrucci F and Rotenberg B 2022 Proc. Natl Acad. Sci. 119 e2117586119
- [34] Lapolla A and Godec A 2021 Phys. Rev. Res. 3 L022018
- [35] Evstigneev M, Zvyagolskaya O, Bleil S, Eichhorn R, Bechinger C and Reimann P 2008 Phys. Rev. E 77 041107
- [36] Straube A V and Tierno P 2013 Europhys. Lett. 103 28001
- [37] Straube A V and Tierno P 2014 Soft Matter 10 3915
- [38] Juniper M P N, Straube A V, Aarts D G A L and Dullens R P A 2016 Phys. Rev. E 93 012608
- [39] Juniper M P N, Zimmermann U, Straube A V, Besseling R, Aarts D G A L, Löwen H and Dullens R P A 2017 New J. Phys. 19 013010
- [40] Stoop R L, Straube A V and Tierno P 2018 Nano Lett. 19 433
- [41] Stoop R L, Straube A V, Johansen T H and Tierno P 2020 Phys. Rev. Lett. 124 058002
- [42] Ma X-g, Lai P-Y, Ackerson B J and Tong P 2015 Soft Matter 11 1182
- [43] Su Y, Lai P-Y, Ackerson B J, Cao X, Han Y and Tong P 2017 J. Chem. Phys. 146 214903
- [44] Choudhury U, Straube A V, Fischer P, Gibbs J G and Höfling F 2017 New J. Phys. 19 125010
- [45] Berner J, Müller B, Gomez-Solano J R, Krüger M and Bechinger C 2018 Nat. Commun. 9 999
- [46] Reimann P, Van den Broeck C, Linke H, Hänggi P, Rubi J M and Pérez-Madrid A 2002 Phys. Rev. E 65 031104
- [47] Lapolla A and Godec A 2019 Front. Phys. 7 182
- [48] Leitmann S, Bénichou O and Franosch T 2018 J. Phys. A: Math. Theor. 51 375001
- [49] Leitmann S and Franosch T 2017 Phys. Rev. Lett. 118 018001
- [50] Leitmann S and Franosch T 2013 Phys. Rev. Lett. 111 190603
- [51] Lifson S and Jackson J L 1962 J. Chem. Phys. 36 2410
- [52] Festa R and d'Agliano E 1978 Physica A 90 229
- [53] Stratonovich R L 1967 Topics in the Theory of Random Noise vol II (Gordon and Breach)
- [54] Reimann P, Van den Broeck C, Linke H, Hänggi P, Rubi J M and Pérez-Madrid A 2001 Phys. Rev. Lett. 87 010602
- [55] Post M, Wolf S and Stock G 2022 J. Chem. Theory Comput. 18 2816
- [56] Kubo R, Toda M and Hashitsume N 1991 Statistical Physics II: Nonequilibrium Statistical Mechanics (Springer)
- [57] Teschl G 2014 Mathematical Methods in Quantum Mechanics: With Applications to Schrödinger Operators 2nd edn (American Mathematical Society)
- [58] Franosch T 2014 J. Phys. A: Math. Theor. 47 325004
- [59] Bauer T, Höfling F, Munk T, Frey E and Franosch T 2010 Eur. Phys. J. Spec. Top. 189 103
- [60] Panja D 2010 J. Stat. Mech. L02001
- [61] Panja D 2010 J. Stat. Mech. P06011
- [62] Miyaguchi T 2022 Phys. Rev. Res. 4 043062
- [63] Jones J G 1961 Math. Comput. 15 131
- [64] Frenkel D and Smit B J 2001 Understanding Molecular Simulation 2nd edn (Academic)
- [65] Höfling F, Franosch T and Frey E 2006 Phys. Rev. Lett. 96 165901
- [66] Höfling F and Franosch T 2007 Phys. Rev. Lett. 98 140601
- [67] Colberg P H and Höfling F 2011 Comput. Phys. Commun. 182 1120
- [68] Fulde P, Pietronero L, Schneider W R and Strässler S 1975 Phys. Rev. Lett. 35 1776
- [69] Kurzthaler C, Devailly C, Arlt J, Franosch T, Poon W C,K, Martinez V A and Brown A T 2018 Phys. Rev. Lett. 121 078001
- [70] Kurzthaler C, Leitmann S and Franosch T 2016 Sci. Rep. 6 36702
- [71] Caraglio M and Franosch T 2022 Phys. Rev. Lett. 129 158001
- [72] Feller W 1968 An Introduction to Probability Theory and Its Applications vol 2, 3rd edn (Wiley)
- [73] Franosch T and Götze W 1999 J. Phys. Chem. B 103 4011
- [74] Franosch T and Voigtmann T 2002 J. Stat. Phys. 109 237
- [75] Hohenegger C and McKinley S A 2018 SIAM J. Appl. Math. 78 2200
- [76] Øksendal B 2010 Stochastic Differential Equations: An Introduction With Applications 6th edn (Springer)
- [77] Straube A V and Höfling F 2023 Depinning transition of self-propelled particles (arXiv:2306.09150 [cond-mat.soft])