ASTROBIOLOGY Volume 23, Number 11, 2023 Mary Ann Liebert, Inc. DOI: 10.1089/ast.2023.0042

Open camera or QR reader and scan code to access this article and other resources online.



## Is There Such a Thing as a Biosignature?

Christophe Malaterre,<sup>1,2</sup> Inge Loes ten Kate,<sup>3</sup> Mickael Baqué,<sup>4</sup> Vinciane Debaille,<sup>5</sup> John Lee Grenfell,<sup>6</sup> Emmanuelle J. Javaux,<sup>7</sup> Nozair Khawaja,<sup>8</sup> Fabian Klenner,<sup>8,9</sup> Yannick J. Lara,<sup>7</sup> Sean McMahon,<sup>10,11</sup> Keavin Moore,<sup>12,13</sup> Lena Noack,<sup>8</sup> C.H. Lucas Patty,<sup>14,15</sup> and Frank Postberg<sup>8</sup>

#### **Abstract**

The concept of a biosignature is widely used in astrobiology to suggest a link between some observation and a biological cause, given some context. The term itself has been defined and used in several ways in different parts of the scientific community involved in the search for past or present life on Earth and beyond. With the ongoing acceleration in the search for life in distant time and/or deep space, there is a need for clarity and accuracy in the formulation and reporting of claims. Here, we critically review the biosignature concept(s) and the associated nomenclature in light of several problems and ambiguities emphasized by recent works. One worry is that these terms and concepts may imply greater certainty than is usually justified by a rational interpretation of the data. A related worry is that terms such as "biosignature" may be inherently misleading, for example, because the divide between life and non-life—and their observable effects—is fuzzy. Another worry is that different parts of the multidisciplinary community may use non-equivalent or conflicting definitions and conceptions, leading to avoidable confusion. This review leads us to identify a number of pitfalls and to suggest how they can be circumvented. In general, we conclude that astrobiologists should exercise particular caution in deciding whether and how to use the concept of biosignature when thinking and communicating about habitability or life. Concepts and terms should be selected carefully and defined explicitly where appropriate. This would improve clarity and accuracy in the formulation of claims and subsequent technical and public communication about some of the most profound and important questions in science and society. With this objective in mind, we provide a checklist of questions that scientists and other interested parties should ask when

<sup>&</sup>lt;sup>1</sup>Département de philosophie, Chaire de recherche du Canada en philosophie des sciences de la vie, Université du Québec à Montréal (UQAM), Montréal, Québec, Canada.

<sup>&</sup>lt;sup>2</sup>Centre interuniversitaire de recherche sur la science et la technologie (CIRST), Université du Québec à Montréal (UQAM), Montréal, Québec, Canada.

<sup>&</sup>lt;sup>3</sup>Department of Earth Sciences, Utrecht University, Utrecht, the Netherlands.

<sup>&</sup>lt;sup>4</sup>Planetary Laboratories Department, Institute of Planetary Research, German Aerospace Center (DLR), Berlin, Germany.

<sup>&</sup>lt;sup>5</sup>Laboratoire G-Time, Université libre de Bruxelles, Brussels, Belgium.

<sup>&</sup>lt;sup>6</sup>Department of Extrasolar Planets and Atmospheres, Institute of Planetary Research, German Aerospace Center (DLR), Berlin, Germany.

<sup>&</sup>lt;sup>7</sup>Early Life Traces & Evolution–Astrobiology, UR Astrobiology, University of Liège, Liège, Belgium.

<sup>&</sup>lt;sup>8</sup>Institute of Geological Sciences, Freie Universität Berlin, Berlin, Germany.

<sup>&</sup>lt;sup>9</sup>Department of Earth and Space Sciences, University of Washington, Seattle, Washington, USA.

<sup>&</sup>lt;sup>10</sup>UK Centre for Astrobiology, School of Physics and Astronomy, University of Edinburgh, Edinburgh, United Kingdom.

<sup>&</sup>lt;sup>11</sup>School of GeoSciences, University of Edinburgh, Edinburgh, United Kingdom.

<sup>&</sup>lt;sup>12</sup>Department of Earth & Planetary Sciences, McGill University, Montreal, Québec, Canada.

<sup>&</sup>lt;sup>13</sup>Trottier Space Institute, McGill University, Montreal, Québec, Canada.

<sup>&</sup>lt;sup>14</sup>Physikalisches Institut, Universität Bern, Bern, Switzerland.

<sup>&</sup>lt;sup>15</sup>Center for Space and Habitability, Universität Bern, Bern, Switzerland.

<sup>©</sup> Christophe Malaterre *et al.*, 2023; Published by Mary Ann Liebert, Inc. This Open Access article is distributed under the terms of the Creative Commons License (http://creativecommons.org/licenses/by/4.0), which permits unrestricted use, distribution, and reproduction in any medium, provided the original work is properly credited.

assessing any reported detection of a "biosignature" to better understand exactly what is being claimed. Key Words: Biosignature—Biomarker—Bioindicator—Biotracer—Life detection—Extraterrestrial life. Astrobiology 23, 1213–1227.

#### 1. Introduction

THE SEARCH FOR extraterrestrial life is one of the greatest and most exciting scientific challenges of this century. It is now beyond doubt that large numbers of potentially habitable environments are present throughout our galaxy. Almost daily, new planets are detected orbiting stars other than the Sun. Estimates of the occurrence of rocky exoplanets located in the habitable zone range between 1% and 20% per stellar system (Seager, 2018).

Within our own Solar System, various potentially habitable environments have been identified that might have locally supported the origin and evolution of life in the past, and may still host life today; for example, the oceans of icy moons (Sephton *et al.*, 2018), the subsurface of Mars (Tarnas *et al.*, 2021), or even the clouds of Venus (Limaye *et al.*, 2021), as well as environments such as the surface of early Mars that might once have hosted life before becoming uninhabitable (Sauterey *et al.*, 2022).

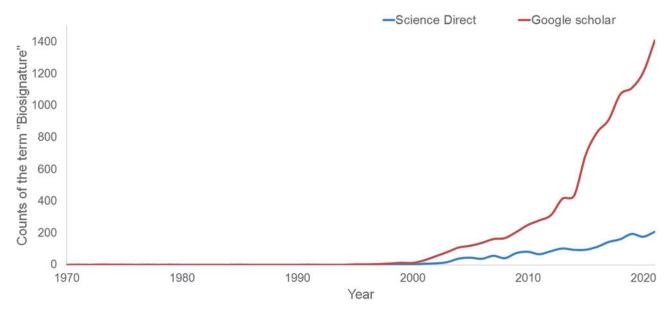
At the same time, extreme environments previously thought to be uninhabitable on Earth, in both the past and present, are now known to be capable of sustaining various ecological niches, expanding by the same token the range of possible extraterrestrial habitats for life (Carré *et al.*, 2022).

The endeavor of finding life beyond Earth encompasses many different scientific areas, such as biology, chemistry, geology, physics, and astronomy, each with a multitude of different subdisciplines using their own specific terminology. Hence, there has been a proliferation of terms indicating signatures of life, such as "biomarkers," "bioindices," "biotracers," and most predominantly, "biosignatures,"

whose usage in astrobiology has surged in recent decades (Fig. 1).

These terms, however, are generally poorly or equivocally defined. Even within subdisciplines, several definitions coexist with different implicit understandings, and are often used loosely and interchangeably, not to mention usage of these terms and others in disciplines outside of astrobiology such as in medicine (Baurley *et al.*, 2018) or environmental research (Jirova *et al.*, 2016). Although efforts have been made to propose more formal definitions in some fields (Des Marais *et al.*, 2008), practices continue to vary across the community. As a result, nuances are often not understood outside of disciplinary specialties, leading to misunderstandings and sterile disputes.

The concepts of biosignature and associated terms shape ideas and provide frameworks to postulate hypotheses and interpret data. They also provide tools for science communication, not only between peers but also with the general public. Yet at the same time, the identification and detection of signs of life, or "biosignatures" in general, are prone to numerous sources of uncertainty; some arise due to instruments and methods of detection pushed to their limits, whereas others can be ascribed to models based on delicate assumptions and hard-to-estimate parameters, along with a multitude of ways of construing the concept of biosignature in practice. As a result, signatures of life may not be recognized as such, leading to false negatives. Conversely, false positives are also possible, notably when the concept of biosignature is too permissively interpreted, with detrimental effects on researchers' reputations in the eyes of the public and the rest of the scientific community.



**FIG. 1.** The usage of the term "biosignature" in the literature from 1970 to 2021. Number of occurrences based on Science Direct (blue) and Google scholar (red).

In addition, the concept of biosignature and its definitions play an important structuring role in certain research programs. Ongoing development in European, Chinese, and U.S. space missions and instrumentation requires an improved strategy on the detection of life or biosignatures. Various active missions and numerous planned or proposed programs may encounter and detect possible traces of life. These include missions focused beyond our Solar System, primarily space-borne and ground-based telescopes that can target exoplanet atmospheres such as the James Webb Space Telescope (JWST), the upcoming Extremely Large Telescope (ELT), or the Chinese space telescope Xuntian (Pan et al., 2021; Gibney, 2022). In addition, various Solar System missions may also detect life, including missions to the icy moons such as ESA's Jupiter Icy Moons Explorer (JUICE) (Grasset et al., 2013) and NASA's Europa Clipper (Howell and Pappalardo, 2020), as well as missions to Mars such as the Mars 2020 program (Mustard et al., 2013), ExoMars (Vago et al., 2015), Mars Sample Return by both NASA/ESA (Kminek et al., 2022), Tianwen-2 and 3 by China (Xu et al., 2022), and related sample curation planning (Beaty et al., 2019; Meyer et al., 2022), or to Titan with the Dragonfly program (Barnes *et al.*, 2021).

Although life detection may not be the main objective of many Solar System missions, almost all current missions include the topics of life detection or of understanding our origins in their mission strategy (National Academies of Sciences, Engineering, and Medicine, 2022). Further, recent developments, notably in biology, planetology, and instrumentation, have led to a renewed interest in life-detection endeavors. Hence, the clarification of biosignatures as a concept is both timely and necessary.

Recently, several works have focused on how to improve biosignature detection and interpretation, leading to different propositions in terms of frameworks or sets of criteria to support an actual claim of life (Meadows *et al.*, 2022). These include studies on a Ladder of Life Detection (Neveu *et al.*, 2018), a confidence of life detection scale (Green *et al.*, 2021), and various frameworks to evaluate biosignatures (Marshall *et al.*, 2017; Pohorille and Sokolowska, 2020). These efforts have all focused on actual detections, on measured data, or, minimally, on potentially measurable data.

In the present paper, we do not focus on any particular type of data but on the very concept of biosignature, its associated terminological multiplicity, and the plurality of definitions it has acquired. We aim at making explicit the different elements that can influence what one considers biosignatures to be and to imply. In particular, we examine what the term "biosignature" actually refers to in the literature.

We make explicit the abductive chain of reasoning from observations all the way back to the interference of the presence of living entities. We show where differences and uncertainties arise throughout this chain of reasoning. We establish an overall checklist of questions to ask oneself when facing biosignature claims so as to try and avoid their numerous pitfalls. This is done with the intent of improving clarity, accuracy, and multidisciplinary discussions when communicating about some of the most profound and important questions in science and society: that of the origin and distribution of life in the Universe.

#### 2. Why a Concept of Biosignature at All?

When searching for life, we are faced with indirect evidence and a multitude of proxies. It is useful to have a way to claim that something—perhaps a substance or a signal (see Section 4)—is a sign of biological activity, even if it is a by-product of life and not life itself. The field of life detection is an amalgamation of many different disciplines with their own proxies and standards of reporting that may be unknown to, or have entirely different meanings for, other disciplines.

To be able to make a commonly understood and accepted claim about the presence of life, well-defined proxies and standards of reporting are required. But does this justify the need for the concept of biosignature? Currently, the concept of biosignature is not clearly and unequivocally defined throughout the disciplines focusing on life detection, and as will be shown in Section 3, a plethora of terms are used to describe an indication, a suggestion, corroborating evidence, or a proof of life. Some strong versions of the concept (and, more particularly, strong definitions of the term, "biosignature") have been proposed according to which a biosignature is to be understood as a definite proof of life (Des Marais *et al.*, 2008; Gargaud *et al.*, 2009).

However, definitive proofs of life seem difficult to obtain, especially when examining evidence from the deep past or distant space. Further, some potential biosignatures need detailed information about the environment to discount false positives—for example, the case of molecular oxygen in the atmosphere (Meadows et al., 2018). As a result, current research and discussions primarily focus on ambiguous biosignatures (see also Sections 5 and 6). Such vagueness and plurality of interpretations can be damaging, as they create misunderstandings between scientists from different disciplinary backgrounds; they are also confusing to the general public and may lead to overinterpretations and false hopes. As a result, it may be argued that the concept of biosignature is doing more harm than good, and should not be used. Hence an "eliminativist" view that the concept should be banned in science.

One cannot help but notice, however, that the term "biosignature" has been frequently used in the scientific literature for decades (Fig. 1) and, despite the drawbacks mentioned earlier, has become a mainstream go-to term when reporting observations related to the possible presence of life. This is the case for possible life in extreme or inaccessible environments (Varnali and Edwards, 2013; Vítek and Wierzchos, 2020), including not only the deep past several billion years ago (Campbell et al., 2015), but also and most significantly in space (Schwieterman et al., 2018). In addition, the term plays a major role in shaping future research. Biosignatures are incorporated in roadmaps, such as the AstRoMap European Astrobiology Roadmap (Horneck et al., 2016), the Decadal Strategy of the National Academies of Sciences, Engineering, and Medicine on Planetary Science and Astrobiology 2023-2032 (2022), NASA Roadmap to Ocean Worlds (Hendrix et al., 2018), the US Pathways to Discovery in Astronomy and Astrophysics for the 2020s (National Academies of Sciences, Engineering, and Medicine, 2021), or ESA's Voyage 2050 report (Tacconi et al., 2021).

There is hope that a proper set of biosignatures will be devised to function as a convenient toolbox for life detection

when there is sufficient evidence to report that life is present, or has a high probability of being present, in different planetary environments and places. This goes hand in hand with investigations that push the boundaries of current observations: in such contexts, the concept of biosignature can have a useful heuristic role by specifying novel targets for future observations. It is not surprising, therefore, that the concept should also be widely deployed in the design of space missions with life-detection objectives (Abrahamsson and Kanik, 2022; Baqué *et al.*, 2022) and instruments (MacKenzie *et al.*, 2021; Seaton *et al.*, 2021; Quanz *et al.*, 2022; Dannenmann *et al.*, 2023).

An eliminativist view on the concept is, therefore, not pragmatically tenable. Quite the contrary, the concept of biosignature appears to play a significant role in the practice of science, not to mention its attention-grasping appeal outside of science. All of this justifies the need for the concept and warrants further refinements so as to make the concept work across multiple disciplines and avoid confusion through the multiplicity of related terms.

## 3. The Ubiquity of Life-Detection Terms in Science

A search of archived online material suggests that the terms "biomarker" and "biosignature" began to gain currency in the exobiology/astrobiology community in the late 1990s (Fig. 1), largely through initiatives associated with NASA. For example, the terms are found in Meyer et al.'s (1995) NASA report, "An Exobiological Strategy for Mars,", and appears in a May 1998 edition of *Universe*, the newsletter of the Jet Propulsion Laboratory, in connection with the launch of the NASA Astrobiology Institute (Jet Propulsion Laboratory, 1998). Though "biomarker" may be found earlier, for instance in the context of rock sample analysis (Rho et al., 1973), it is interesting to note that historic papers about possible evidence of life on Mars from the pre-Viking era (Sinton, 1957, 1959; Sagan and Lederberg, 1976) did not use any generic term equivalent to biosignature, referring either simply to "evidence" or to specific pieces of evidence such as spectra and fossils.

The Viking Biology Instrument team used similar expressions, for example, "evidence of living microorganisms" (Brown *et al.*, 1978). Likewise, the study by Sagan *et al.* (1993) of spectra of the Earth obtained by the Galileo spacecraft refers to "evidence of life," "signs of life" and even to the possible "signature of a light-harvesting pigment" but not to biosignatures (or equivalent). However, the paper by McKay *et al.* (1996), which began the controversy about possible evidence of martian life in meteorite ALH84001, used the term "biomarker" (not "biosignature") as did the NASA Astrobiology Roadmap of 1998 (Morrison *et al.*, 1998). The term "biosignature" proliferated in the course of this controversy (Thomas-Keprta *et al.*, 2002) and was formally defined in the NASA Astrobiology Roadmap of 2003 (Des Marais *et al.*, 2003).

Today, "biomarker" is still sometimes used as a synonym for "biosignature," but as a general term for evidence of life, the latter term is dominant in the astrobiology community (Fig. 2). The term "biomarker," however, remains standard for organic molecules recovered from sediments and their diagenetically altered products in ancient sedimentary rocks (Summons *et al.*, 2022); in this restricted

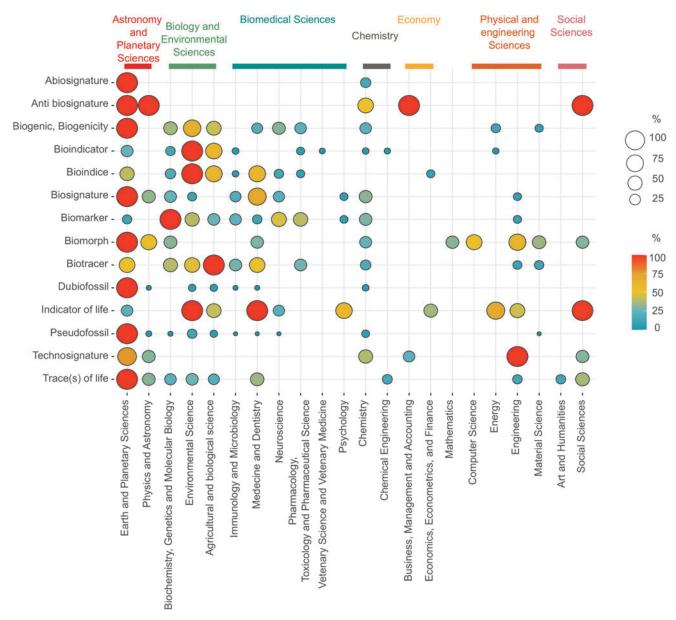
sense, it is widely used by geologists and paleontologists without necessarily intending any astrobiological connotation. In other fields, including molecular biology, medicine, and soil science, "biomarkers" are biological markers of a particular state, for example, a given medical or environmental condition, rather than markers of biology itself.

The term "biosignature" has been variously defined and redefined. For Thomas-Keprta et al. (2002), it is "a physical and/or chemical marker of life that does not occur through random, stochastic interactions or through directed human intervention." The 2003 and 2008 NASA Astrobiology Roadmaps (Des Marais et al., 2003, 2008) define a biosignature as "an object, substance, and/or pattern whose origin specifically requires a biological agent." Intentionally diluting this for application to exoplanet spectroscopy, Catling et al. (2018) define it as "any substance, group of substances, or phenomenon that provides evidence of life." Pohorille and Sokolowska (2020) define biosignatures as "chemical species, features or processes that provide evidence for the presence of life" and then discuss a combined signal detection, Bayesian, and utility theory approach. Some researchers have rejected the term "biosignature explicitly" (e.g., Gargaud et al., 2009, who prefer "indices"). Nevertheless, it continues to be widely used (see Table 1 below).

The term "biosignature" is often qualified; there is discussion of possible, probable, putative, potential, tentative, ambiguous, poor, and candidate biosignatures (Schwieterman et al., 2015; French and Blake, 2016; Costello et al., 2021; Zhan et al., 2022). It has been made more specific to various contexts by the appendage of words such as cryptic, atmospheric, surface, gas, mineralogical, morphological, molecular, chemical, geological, agnostic, spectroscopic, direct, indirect, and temporal, and by the prefix techno-. It has also been reworked to yield "false biosignatures" and "pseudobiosignatures" (McMahon and Cosmidis, 2021), and even "abiosignatures" and "antibiosignatures" that are intended to indicate the absence of life (Chan et al., 2019; National Academies of Sciences, Engineering, and Medicine, 2019; Schwieterman et al., 2019).

While some prefer to use the phrase "life signatures" (Enya *et al.*, 2022), a plethora of other terms exist for describing evidence of life with more or less specificity: "trace," "tracer," "fossil," "bioindicator," "biomarker," "proxy," and simply "evidence." As with the term "biosignature," some of these words have also been modified in ways that suggest the complexity of grappling with evidence of life in the context of inadequate or misleading data, yielding, for example, "pseudofossils," or "dubiofossils" (Rule and Pratt, 2019).

Also note that usage of these terms is by no means restricted to the search for life as intended in astrobiology, even broadly construed (Fig. 2). Not only has the science of life detection produced a rich and subtle lexicon, but also numerous terms such as "bioindicator," "bioindice," "biomarker," or "biotracer" are commonly used in other scientific disciplines, notably in the biological and environmental sciences, as well as in the biomedical sciences. Some of these terms and others such as "anti-biosignature," "indicator of life," or "technosignature" are also found in chemistry, business and economy, physics and engineering, or even the social sciences. This multiplicity of disciplinary contexts points to a



**FIG. 2.** Usage of "biosignature" and related terms depending on disciplinary context. Standardized number x of articles in each discipline as recorded by *Science Direct*, where x=number of articles for the keyword per discipline/maximum number of articles for the keyword across all disciplines.

plurality of ways of understanding biosignature-related terms, all conducive of possible misunderstandings.

Regardless of this terminological diversity, the concept of a biosignature remains at the forefront of modern astrobiology. It just needs to be articulated with caution, notably by examining the implicit conceptual framework that seems to underpin it.

## 4. What Do Biosignatures Refer to?

If one starts from the definition according to which a biosignature is an "object, substance, and/or pattern whose origin specifically requires a biological agent" (Des Marais *et al.*, 2008, p 729), biosignatures seem to be of at least two types. Some are material things such as objects and substances that are observed: one can think about a microfossil

and a specific gas being biosignatures. Others are patterns, which are properties of objects and substances, namely repeated spatial or temporal variations. The varying nature of biosignatures is also revealed in biosignature taxonomies. For instance, it has been proposed to sort exoplanet biosignatures into three main categories (Meadows, 2008): atmospheric biosignatures (that concern the presence of specific gases such as oxygen, ozone, and others); surface biosignatures (typically defined as patterns resulting from the interaction of light with life on the surface of a planet, such as the photosynthesis "red edge" due to sudden change of plant reflectance near the infrared part of the electromagnetic spectrum); and temporal signatures (which are time-variation patterns in, *e.g.*, atmospheric and surface variables).

Biosignatures can also be construed as specific combinations of objects, substances, or patterns, for instance,

TABLE 1. EXAMPLES OF BIOSIGNATURES FROM A VARIETY OF CONTEXTS

Types	Biosignatures	Disciplinary contexts	Illustrative references
Pattern	Stable isotope anomalies, for example, iron isotope variations	Planetary science (e.g., Mars, ancient terrestrial life)	Anbar (2004)
	Carbon and sulfur isotope fractionation	Bio/geo-chemistry	Chan et al. (2019)
	Seasonal variation in atmospheric gas abundance, time-variation in the spectrum of reflected light from the surface	(Exo)planetary science	Schwieterman et al. (2018)
	Encoded radio signal (techno signature)	(Exo)planetary science/SETI	Smith et al. (2021b); Schwieterman et al. (2018)
	Homochirality	Origins of life (Astrobiology)	Glavin et al. (2020); Patty et al. (2018); Sparks et al. (2009)
Process	Thermodynamic and redox disequilibrium	(Exo)planetary science	Krissansen-Totton et al. (2016)
	N- and C-cycles	Geosciences/geochemistry	Chan et al. (2019)
	Darwinian evolution	Synthetic biology, paleobiology	Benner (2017)
Structure	Microstructures incl. fossil cells	Micropaleontology	Javaux (2019); McMahon and Jordan (2022)
	Macrostructure incl. stromatolites, microbial mats	Geobiology	Noffke (2009); Noffke and Awramik (2013)
	Molecular complexity/Agnostic biosignatures	Biochemistry/mass spectrometry	Marshall et al. (2021)
Substance	Biomolecule constituents (C-H-N-O-P-S)	Astro/micro-biology/ Biochemistry	Slade et al. (2018)
	O <sub>2</sub> , O <sub>3</sub> , N <sub>2</sub> O, CH <sub>3</sub> Cl (atmospheric gases)	(Exo)planetary science	Schwieterman et al. (2018)
	DNA	Molecular biology (extant/geologically recent life); (Exo) ocean science	Dannenmann et al. (2023)
	Amino acids, peptides, and fatty acids	Microbiology/(Exo) ocean science	Klenner et al. (2020a); Klenner et al. (2020b)
	Pigment	Microbiology, biochemistry	Edwards et al. (2023); Jehlička et al. (2014); Lara et al. (2022)
	Accumulation of specific trace elements (notably transition metal), and association with organic molecules	Geobiochemistry	Sforna et al. (2022); Sforna et al. (2014)

Biosignatures are listed, alongside their type and disciplinary context.

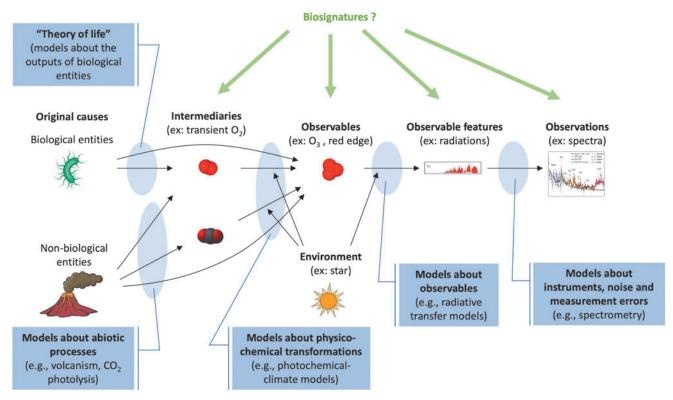
combinations of gases (Thompson *et al.*, 2022). Note that biosignatures may refer as well to specific quantified amounts related to the inferred objects, substances, or patterns, for instance, specific abundances of given gases that may denote fluxes and thermodynamic disequilibria (Kleidon, 2010; Krissansen-Totton *et al.*, 2016). Depending on context, biosignatures can thereby be quite different types of things, which adds to the ambiguity of the concept. This varying nature of biosignatures can be traced to the complex causal chains spanning from putative biological entities (light years away or billions of years old) to present-day observations and their interpretation.

Take the example of oxygen produced by living organisms on a planet orbiting its star, and possibly also by abiotic processes ("original causes" in Fig. 3): this oxygen may accumulate in the atmosphere where it is transformed into ozone due to the radiation emitted by the star. Depending on context, specific properties of ozone and oxygen will be chosen as targets for observation, such as their light absorption features ("observable features" in Fig. 3). Yet, oxygen only has weak spectral features in the visible part of the electromagnetic spectrum, whereas ozone strongly absorbs in the infrared, making it a better target (hence the

distinction made for illustrative purposes in Fig. 3 between oxygen that is categorized as an "intermediary" and ozone that is selected as an "observable" entity).

In the end, spectroscopic observations will be made ("observations" in Fig. 3), parts of which will be interpreted as revealing (or not) the presence of ozone and oxygen. Here, the concept of biosignature may refer to the gaseous substance (oxygen) directly produced by biological entities ("original causes" in Fig. 3); to the gaseous substance (ozone, considered as an "observable") resulting from the transformation of primary products ("intermediaries"); to specific properties of either substances, such as their specific absorption spectra or their abundance ("observable features"); or to the end-observations that are made, for instance, the full spectrum resulting from a measurement procedure ("observations"). As noted by Schwieterman et al. (2018), one may ask whether a biosignature is the measured spectral signal or the inferred presence of the gas based on that signal, or even the inferred presence of biological entities at the origin of that gas.

Indeed, the notion of biosignature is conditioned on the reliability of intricate inferences from a measured signal all the way back to the presence of biological entities. All of



**FIG. 3.** Possible biosignatures and theories/models mobilized along the way. Original causes, which can be biological or non-biological entities, produce different outputs (some of which cannot be directly or easily observed) that may get transformed by the environment, leading to observables, which, in turn, can be characterized by means of specific observable features, the latter being, in turn, measured by specific instruments and procedures and resulting in observations. Depending on context, biosignatures can be defined in reference to any of these elements. Abductive backward inferences from observations to original causes (and their biological nature) are mediated using several stages of theories and models (in blue). Illustrated in the case of astronomical observations of exoplanets, but meant to apply broadly to any sort of biosignature. For instance, in geobiology, isotopic analyses of rock samples involve models about instruments (such as mass spectrometers), noise and measurement errors; models about how isotopes behave in such experimental settings; models about how isotope patterns may have been affected by different transformation processes, including the passing of time, but also extraction, transportation, manipulation, and various other contamination sources; as well as models about biotic and abiotic processes that may account for the presence of these patterns in the first place.

these abductive inferences, also called "inferences to the best explanation" (Harman, 1965; Lipton, 1991), are mediated by specific models and theories, as well as a number of particular conditions that depend on the specific case. Considering again the simplified example of oxygen-producing biological entities (Fig. 3), the claim that oxygen is a biosignature presupposes that we have a "theory of life" or models about the outputs of biological entities, according to which oxygen is indeed produced by biological entities. It also presupposes that we have models about all relevant abiotic processes in the given environment of that exoplanet that would rule out any significant abiotic synthesis of that oxygen, something not obvious in itself though abiotic levels of oxygen should be minor on an Earth-like planet (Meadows *et al.*, 2018).

Similarly, claiming that ozone is a biosignature consists of making the abductive backward claim that the presence of ozone is due to the transformation of biogenic oxygen. This requires, in addition to a theory of life and models of abiotic processes, the use of models about the physicochemical transformations that are likely to occur given the environmental context in which ozone is embedded. These models include, for instance, photochemical-climate models

that are constrained by data about the planet and its star, and the presumed chemical composition of the planetary atmosphere under study, and which can be used to calculate theoretical spectra for comparison with observations. In turn, claiming that a specific property of ozone, such as its light absorption features, is a biosignature further requires specific models about the observable properties of ozone, such as radiative transfer models, given specific conditions.

As for claiming that a measured signal or an observation reveals the presence of a property of an object or a substance that may ultimately be traced back to a biological entity, this also requires the use of models that account for the observation procedure, for instance, taking into account signal strength (a function of viewing strategy, instrument sensitivity, etc.) as well as various noise sources (which can be broadly split into instrumental and non-instrumental). Considerations such as these apply to a wide variety of biosignatures, as listed in Table 1.

There are two lessons that can be drawn:

1. The inference from observations of a certain signal all the way back to the assertion of the presence of biological entities somewhere at the origin of that signal

is a chain of interwoven abductive backward inferences mediated by several layers of theories, models, and particular conditions. Further, since each of these theories, models, and particular conditions only receive a certain degree of confirmation, the overarching inference of the presence of biological entities can only be confirmed up to the compounded degrees of confirmation of all the ingredients used in the chain of backward inferences. In practice, this confirmation ought to be even lower than that since alternative, less favorable models cannot be ruled out for sure, which is a general issue for any abductive reasoning.

2. Depending on context, the concept of biosignature may apply to different types of elements intervening along the way in the causal chain. Yet, depending on the position of these elements in the chain of backward inferences, corresponding biosignatures will be subject to varying degrees of confirmation.

# 5. Do Biosignatures Imply Greater Certainty Than Justified?

Though biosignatures aim at signaling the definite presence of life, they are often found in practice to be inconclusive (Pohorille and Sokolowska, 2020). The model of backward inferences we outlined earlier highlights three major inferential steps where justificatory uncertainties may emerge, possibly weakening the resulting biosignature claims and their interpretation.

There is, first, the question whether the observations that are made are truly indicative of the inferred observable features or not (last inference on the right-hand side of Fig. 3). In other words: *Is the signal real?* Indeed, the validity of a signal can be hampered in multiple ways, notably as a result of: (a) an insufficient signal-to-noise ratio, which is to say that the desired signal is not strong enough relative to background noise; (b) a lack of reproducibility, the signal having been only detected once; (c) a lack of statistics, in the sense that the signal might have been measured a few times but not enough to be statistically meaningful; (d) calibration errors, leading to instruments and methods not functioning appropriately; or (e) analytical errors applied through pre- or post-processing algorithms used for data handling.

To mitigate these sources of uncertainties, different strategies can be implemented, notably attempting data reproduction by other scientific teams, using different instruments or methods if possible. This strategy can be done not only on the very same object, but also on different samples collected in other locations, following the conventional scientific method (as underlined in Green *et al.*, 2021), and as is, for example, custom for exoplanet detections (Mantovan *et al.*, 2022). One can also implement advanced statistical methods, for instance, approaches capable of discriminating specific parameter distributions between populations of biotic and abiotic observations (as proposed, for instance, in Rouillard *et al.*, 2021).

Second, there is the question whether the observable features, which are extracted from the raw observations, are actually indicative of the inferred observables or not (middle-right hand side of Fig. 3). In short: *Does the signal correspond to what we think it corresponds to?* Lack of

signal resolution, contamination, and lack of signal specificity (i.e., same signal for different sources) could all lead to wrongly interpreted signals. The speculated detection of martian methane, for instance, exemplifies lack of signal resolution and specificity as well as signal contamination, as the strongest detected methane lines overlap with gases in the Earth's atmosphere and no methane could be observed above noise levels at the specific methane lines (Knutsen et al., 2021). The disputed detection of phosphine in the Venusian atmosphere is another example of contamination (the perceived phosphine signal is very close to the sulfur dioxide signal) and of lack of signal resolution (the observed signals are too broad for the specific interpretations that were based on them) (Greaves et al., 2021a, 2021b; Villanueva et al., 2021). In such cases and others, the observational features of interest may actually be produced by a mixture of undescribed and unknown phenomena. As a result, these observational features may not actually correspond to the expected observables. Solutions to decrease uncertainties in this inferential step include obtaining more analogue data, for example, laboratory and simulated spectra of possible exoplanet atmospheres. More generally, there is a need to explore potential confounders for any set of observable features of interest, to devise means to neutralize their effects in terms of observable features, and to make sure these confounders are, indeed, addressed whenever the presence of a given observable is inferred from a set of observable features.

Third, there is the question whether the inferred observables are indicative of the presence of living entities or simply by-products of abiotic processes (left-hand side of Fig. 3). In other words: *Is the thing you think the signal corresponds to actually indicative of life?* Well-known examples of such question-raising inferences include: the Viking Labeled Release Experiment results (Levin and Straat, 2016), with a still ongoing discussion about whether the measurements are indicative of life or not; the analyses of the ALH84001 martian meteorite (Davila *et al.*, 2008), which contains organic compounds and inclusions that could be suggestive of life but can be formed abiotically; and interpretations of geological features as indicative of the oldest known forms of life on Earth (Brasier *et al.*, 2002), whereas such features can also be formed abiotically.

To increase confidence, one can use a suite of observables (Gargaud et al., 2009; Javaux, 2019), as with the proposed Exomars biosignature score (Vago et al., 2017) instead of single observables. Indeed, a joint set of observables (e.g., isotopic or organic compositions or morphologies) may converge to a more robust interpretation of the presence of biological entities in a particular context (geological, astronomical, physico-chemical) when this set of observables as a whole cannot be explained abiotically even though an individual observable may seem abiotic. However, even sets of observables may not be unambiguous. In the exoplanetary context, for instance, combinations of gases that would normally be attributed to life (e.g., simultaneous detection of high levels of an oxidized and a reduced gas) may still be the result of a companion body with a different atmosphere orbiting the observed planet (Rein et al., 2014). Additional observables could still be added, such as temporal variations, to reduce uncertainties, but erroneous interpretations are still possible, as with any case of general underdetermination of

theories by observations (Duhem, 1906; Quine, 1951; Laudan, 1990).

Another strategy is to decrease the plausibility of abiotic alternatives that might account for the observables in the context of interest and try falsifying the null hypothesis that the signal is abiotic (Brasier *et al.*, 2002). This can be done by testing known and new abiotic processes in nature or in the laboratory (McMahon and Cosmidis, 2021). However, the challenge is compounded by the presence of "unknown unknowns": contexts and processes are infinite and difficult to test, or even to imagine as there is always the possibility of unconceived alternatives (Stanford, 2001). Such unknown unknowns can still lead to false positives. The well-known phrase "the absence of evidence is not evidence of absence" (often attributed to William Wright, 1837–1899) may still apply, and observables that are sought after for their biogenicity might still have abiotic causes.

On the other hand, unknown unknowns may also lead to false negatives, as we might miss indices of life because we are not looking for them or because we cannot recognize them, or because the diversity and complexity of some contexts (*e.g.*, exoplanets) are difficult to envision and comprehend with present-day knowledge and technology. "If we only consider life that is the most unambiguous and, therefore, the least gray, we may fail to recognize life that is very different or life that is very new. Not only would this result in missing a significant discovery, it also raises issues of planetary protection" (Smith *et al.*, 2021a, p 13).

# 6. Are Biosignatures Inherently Probabilistic? The Confidence Level of Biosignatures

The term "biosignature" conveys the idea that the observation has a definite biological origin, and that it is conclusive in this respect. This idea comes from our common sense understanding of what a "signature" is: according to the Oxford Dictionary of English, a signature is nothing other than "a distinctive pattern, product, or characteristic by which someone or something can be identified, and more specifically a person's name written in a distinctive way as a form of identification in authorizing a cheque or document or concluding a letter." Following such definition, therefore, strictly speaking, a biosignature should be understood as a distinctive attribute of life: it "would be a clear-cut proof or mark of the presence of organisms, as living beings or as fossils" (Gargaud et al., 2009). This is the type of "strong" definition that is implied in works such as proposed by Des Marais et al. (2008) as discussed earlier. In practice however, we have learned that candidate biosignatures are rarely distinctive in this sense.

As a consequence, "biosignature" is often qualified by an adjective such as putative, tentative, possible, potential, candidate, probable, and so forth (see Section 2). Such qualifiers thereby indicate varying degrees of confidence, though not certainty, and lead to what can be called "weak" definitions of biosignature that specifically acknowledge the uncertainty in biosignature detection. Along these lines, Schwieterman *et al.* (2018, p 667) question the degree of certainty required to describe an object or measurement as a biosignature: "Can something be considered a biosignature if there is a nonzero probability that it is not produced by life?"

This certainly is the case in practice. For instance, a spectral feature may be used as a biosignature even though it may be explained by abiotic sources or by measurement error. In the case of the search for life on exoplanets, biosignatures will remain inherently uncertain and probabilistic, unless technological evidence of life is discovered, since biogenicity may never be verified *in situ* (though one may secretly hope for the contrary). Moreover, our knowledge of the diversity of exoplanetary atmospheres is still poor and remains to be constrained (with the help of the JWST, the ELT, and other future telescopes) before we can hope to detect an anomaly that might possibly be of biological origin.

Given these circumstances, instead of claiming that exoplanet biosignatures do not exist (as a strong definition would imply), one can relax the constraints on defining biosignature and use instead a weak version according to which a biosignature would be an observation—related to an object, substance, pattern—whose origin *likely* (according to current knowledge) requires a biological entity. Schwieterman et al. (2018, p 666) recognize that "a prospective exoplanet biosignature will always be a potential biosignature with other possible explanations (unless technological), [especially since] the full range of abiotic chemistries that may produce false positives is unknown." This is also the case in analyses of the putative earliest traces of life on Earth, and possibly on Mars, where the limit between non-life and life is blurry or when life attributes are not preserved to remove ambiguity (McMahon and Jordan, 2022).

As described by Catling et al. (2018, p 709), "the extraordinary claim of life should be the hypothesis of last resort only after all conceivable abiotic alternatives are exhausted," a view that has also been expressed by several early Earth micropaleontologists (Brasier et al., 2002; Brasier and Wacey, 2012; Javaux, 2019). Because of the inevitable uncertainty of life detection on an exoplanet, these researchers propose to use a range of probability, in the form of five confidence levels, ranging from "very likely" (90-100%) to "very unlikely" (<10%) inhabited. "A biosignature is any substance, group of substances, or phenomenon that provides evidence of life," bearing in mind that specific "information and general procedures [are] required to quantify and increase the confidence that a suspected biosignature detected on an exoplanet is truly a detection of life" (Catling et al., 2018, pp 709–710).

This results in a Bayesian approach aiming at assessing the conditional probability that the hypothesis of life existing on an exoplanet is true given observational data and context exhibiting a range of possible biosignatures. However, interpreting these confidence levels could remain extremely controversial, especially due to current poor knowledge of the exo-atmospheres "zoo." For instance, not all planetary scientists would endorse the view that an O<sub>2</sub>-rich atmosphere with other biosignature gases, including CH<sub>4</sub> and N<sub>2</sub>O, and a liquid ocean identified on an Earth-size exoplanet in the habitable zone of its host star would be considered "very likely inhabited at 90–100%" as suggested (Catling *et al.*, 2018, p 729).

In any case, since both strong and weak definitions of "biosignature" are used in the literature, it is important to make explicit which one is used (in a given piece of

research) and assess the uncertainties at stake (Gillen *et al.*, 2023). For clarity however, whether biosignatures refer to *in situ* or remote detection, it might be preferable and less misleading to use a strong definition together with a qualifier or confidence level specifically addressing the uncertainty, as discussed earlier. Of course, debates will inevitably occur about the level of uncertainty that is highlighted. Yet, the addition of a specific uncertainty-encapsulating qualifier to the term "biosignature" has the advantage of making explicit that science treads here on uncertain grounds, and there is nothing wrong with this.

## 7. What Is the "Bio" That Biosignatures Refer to?

Biosignatures aim at identifying the presence of particular types of entities: *living* entities. By construction, therefore, any concept of biosignature relies on an implicit assumption about what life is: a definition of life, or at least the identification of key properties of life that should make unambiguous the presence of living entities. Different definitions and usages of "biosignature" may also rely on similar or different versions of life definitions, which may (or may not), in turn, correspond to the same types of life. Although a plethora of definitions has been proposed, this conceptual task remains elusive (Tirard *et al.*, 2010).

In practice, biosignatures rely on key characteristics inferred from typical Terrestrial life as we know it, that is to say carbon-based life that uses liquid water as a solvent (Westall and Brack, 2018). In metabolism-driven views, detection focuses on analyses of metabolic products such as minerals (e.g., framboid pyrite produced by sulfur-reducing bacteria), complex molecules such as pigments, peptides, or lipids, and isotopic fractionation of elements used in biosynthetic pathways such as C, N, S, and metals such as Fe, Cu, or Zn (Javaux, 2019). A thermodynamic approach will attempt to measure, for instance, a disequilibrium between gas species in a planetary atmosphere (Tanaka and Hirata, 2018).

Biologists would very much like to detect direct evidence of reproduction as indirect evidence of Darwinian evolution (transmission of information with variation linked to evolution), such as the detection of dividing fossil cells or spores, cysts involved in dissemination, or indicating vegetative and dormant life stages, and their evolution through time in a fossil record (Javaux, 2019). Detection of technology capable life (*i.e.*, technologically intelligent life, not just intelligent life) includes the identification of communication messages or spaceships (Sheikh, 2020), though even those are subject to debate (*e.g.*, the recent crossing of our Solar System by 'Oumuamua, interpreted by most as a rocky object (Meech *et al.*, 2017) but by some as an alien spaceship (Loeb, 2022)).

Each of these characteristics, when considered in isolation (and not in combination with all others), is not enough to guarantee life. As is well known, flames grow and consume matter; crystals are organized; viruses contain genetic information and reproduce; robots can repair themselves, etc. In all these cases, some properties of life are exhibited, but not enough for the systems to be considered typically living. However, where exactly to draw the line is not easy, since we spontaneously consider sterile organisms, for instance, to be alive even though they miss some key properties that we usually associate

with life, namely reproduction and the capability to evolve by Darwinian selection. In any case, when searching for traces of life in the deep past or in distant space, considering as a joint set the different characteristics inferred from typically alive terrestrial entities, such as compartmentalization, metabolism, reproduction, evolution by natural selection, would strengthen the confidence level of life detection.

At the same time, there is a need to recognize that distinguishing living from non-living systems is far from obvious. As shown in microbiology, numerous entities have been discovered whose classification as alive or not is not straightforward (e.g., giant viruses, endosymbiotic bacteria, etc.) (La Scola et al., 2003; Nakabachi et al., 2006). Further, the origin of life probably occurred along a continuum of multiple abiotic reactions and thresholds (Jeancolas et al., 2020). Thus, there is a gray border between life and non-life that excludes a dichotomous categorization of life but should be accounted for by a "degrees of life" view or a notion of "lifeness" (Bruylants et al., 2010; Sutherland, 2017; Malaterre and Chartier, 2021).

This has consequences for the concept of biosignature and its operationalization. Indeed, if life comes in degrees, then the "bio" of biosignature needs to be specified as a particular degree of lifeness. Further, the existence of more-orless alive entities will also likely blur the signal one may get, making it even more difficult to assess the presence of truly living entities (Smith et al., 2021a). There are, of course, unambiguous traces that could be called "biosignatures," such as complex molecules (e.g., long strands of DNA, carotenoids) or complex morphologies (e.g., a dinosaur skeleton) known only in biology. Even if such traces are highly idiosyncratic and specific to terrestrial life, analog ones linked to biological information, compartmentalization, or metabolism might serve as universal biosignatures (Smith et al., 2021a). Conversely, at the other end of the spectrum, there are unambiguously abiotic objects such as minerals, rocks, gases, liquids, etc.

It is, of course, within the fuzzy area between these extreme examples, from chemistry to life (with terrestrial or extraterrestrial biochemistries and morphologies) where signals exist that are the hardest to decipher in terms of biosignatures. This is, for instance, the case in micropale-ontology, where biosignatures may actually refer to possibly prebiotic organic traces (McMahon and Jordan, 2022). Further, in an extraterrestrial context, it is more difficult to set a threshold between biochemistry and abiotic chemistry as the latter might not be outcompeted by biology as it is on Earth and could possibly synthesize very complex organic compounds analogous to biomolecules (Barge *et al.*, 2022).

Overall, this shows that the "bio" that is embedded in the concept of biosignature is something worth reflecting upon. Not only does it come with its own set of implicit assumptions as to what we consider life to be, but it also presupposes a clear-cut delineation between the biotic and the abiotic worlds that is far from obvious, and that is likely to blur even more the conclusions one may wish to draw from biosignatures.

### 8. Conclusion

The concept of biosignature is intrinsically fraught with ambiguities. In this respect, it is far from unique; many scientific concepts are vague but nevertheless useful (*e.g.*, information, gene, evolution, probability) and perhaps in some ways they are useful *because* they are vague: flexible or "fuzzy" definitions may guard against inflexible thinking and promote interdisciplinarity (Löwy, 1992). No doubt there is much more to say about vagueness and fuzzy concepts (Kenney and Smith, 1996). Nevertheless, given that claims and debates about life detection are complex and invite considerable public and media scrutiny, it has been suggested that the associated language and concepts—and even the peer review process—may need to be restructured for the benefit of clear communication and public understanding.

We avoid such sweeping conclusions here. Nor do we offer a new definition of "biosignature" that might circumvent all ambiguities. Rather, we acknowledge that the concept is presently used in different ways in different contexts. This being so, we suggest that astrobiologists should exercise particular caution in thinking and communicating about biosignatures. We have two recommendations.

First, those *deploying* biosignature concepts in their own work should select their terms carefully and define them explicitly where appropriate, paying attention to the distinctions we have made in this paper (*e.g.*, between observations and observables). Such an approach may help to avoid unnecessary and unproductive semantic arguments, and to facilitate understanding across teams and disciplines. It should also extend to press releases and other public communications to avoid misleading journalists, to keep away from raising false hopes (and following distrust), and in general to improve public communication about some of the most profound and important questions in science and society.

Second, those *interpreting* biosignature concepts and terms in the work of others should ask themselves well-targeted questions, particularly whether the work is from a discipline outside the core expertise of the interpreter. Pertinent questions include:

- If several similar concepts are used in a publication, are they used as synonyms or with specific differences?
- Are terms such as "biomarker" being used in a subdiscipline-specific way?
- What does the word "biosignature" (or similar) refer to? Is it being used to refer to an observation (*e.g.*, signal from a spectrograph), an observable feature (a transmission spectrum), an observable object or substance (ozone), or an intermediary object or substance (oxygen that is transformed into ozone), or a plurality of any of these?
- Upon which models and assumptions do the backward abductive inferences from observations to the presence of life rely?
- Is the context of the signature well-described and is this context fully considered in the assessment of biogenicity?
- If the detection is presented with error bars/caveats/less than total confidence, is this because of uncertainty about the association of the phenomenon with life, the identification of the phenomenon in the data, or the quality of the data themselves? Is an abiotic hypothesis tested? Has enough science been done to explore the possibility of abiotic "mimics" in the relevant environment?
- Does the concept of biosignature that is used correspond to a stronger (binary) or weaker (probabilistic) inference to the presence of life?

 What implicit conceptualization of life do the authors have in mind?

Going through this list of questions when writing articles or preparing communications should help authors remove ambiguities as to what they consider the term "biosignature"—or some of its synonyms—to actually mean. Given the plurality of epistemic contexts where biosignature concepts intervene, we do not propose another scientific method (*i.e.*, what to do to interpret, confirm and/or falsify one's data). Rather, we emphasize the need for clear and unambiguous communication.

#### **Acknowledgments**

The authors thank the International Space Science Institute (ISSI) in Bern for supporting the Working Group TRACERS, as well as members of the European Astrobiology Institute project team "Tracing Life and Identifying Habitable Environments."

#### **Authors' Contributions**

Inge Loes ten Kate, Emmanuelle J. Javaux, and Lena Noack led the ISSI proposal that supported this work. Christophe Malaterre coordinated and led the writing of the paper. All other authors contributed significantly to the conceptualization and writing of the paper.

#### **Author Disclosure Statement**

No competing financial interests exist.

#### **Funding Information**

Christophe Malaterre acknowledges funding from Canada Social Sciences and Humanities Research Council (Grant 430-2018-00899) and Canada Research Chairs (CRC-950-230795).

Inge Loes ten Kate acknowledges funding from NWO Origins Center Startimpuls.

Sean McMahon acknowledges funding and support from the EURiCA project "Exploring Uncertainty and Risk in Contemporary Astrobiology," funded by a Leverhulme Trust Research Project Grant (RPG-2021-274).

Emmanuelle J. Javaux and Yannick J. Lara acknowledge funding from BELSPO for BRAIN 2.0 PORTAL (B2/212/P1/PORTAL). Emmanuelle J. Javaux and Vinciane Debaille acknowledge funding from the EoS "ET-Home" project (EOS30442502) and FRS-FNRS PDR (PDR35284099) "Life in Archean coastal environments".

Frank Postberg, Nozair Khawaja, and Fabian Klenner were supported by the European Research Council (ERC) under the European Union's Horizon 2020 research and innovation program (Consolidator Grant 724908-Habitat OASIS).

Lena Noack was supported by the European Union via the European Research Council (ERC, DIVERSE, 101087755) and by the German Research Foundation (DFG) for project NO1324/6-1 funded within the Priority Programme SPP1992 "Exploring the Diversity of Extrasolar Planets".

#### References

Abrahamsson V, Kanik I. In situ organic biosignature detection techniques for space applications. *Front Astron Space Sci* 2022;9:59670; doi: 10.3389/fspas.2022.959670

Anbar AD. Iron stable isotopes: Beyond biosignatures. *Earth Planet Sci Lett* 2004;217(3):223–236; doi: 10.1016/S0012-821X(03)00572-7

- Baqué M, Backhaus T, Meeßen J, *et al.* Biosignature stability in space enables their use for life detection on Mars. *Sci Adv* 2022;8(36):eabn7412; doi: 10.1126/sciadv.abn7412
- Barge LM, Rodriguez LE, Weber JM, *et al.* Determining the "Biosignature Threshold" for life detection on biotic, abiotic, or prebiotic worlds. *Astrobiology* 2022;22(4):481–493; doi: 10.1089/ast.2021.0079
- Barnes JW, Turtle EP, Trainer MG, et al. Science goals and objectives for the Dragonfly Titan Rotorcraft Relocatable Lander. Planet Sci J 2021;2(4):130; doi: 10.3847/PSJ/abfdcf
- Baurley JW, McMahan CS, Ervin CM, *et al.* Biosignature discovery for substance use disorders using statistical learning. *Trends Mol Med* 2018;24(2):221–235; doi: 10.1016/j.molmed.2017.12.008
- Beaty DW, Grady MM, McSween HY, *et al.* The potential science and engineering value of samples delivered to Earth by Mars sample return. *Meteorit Planet Sci* 2019;54(Suppl 1): S3–S152; doi: 10.1111/maps.13242
- Benner SA. Detecting Darwinism from molecules in the Enceladus plumes, Jupiter's moons, and other planetary water lagoons. *Astrobiology* 2017;17(9):840–851; doi: 10.1089/ast .2016.1611
- Brasier MD, Wacey D. Fossils and astrobiology: New protocols for cell evolution in deep time. *Int J Astrobiol* 2012;11(4): 217–228.
- Brasier MD, Green OR, Jephcoat AP, *et al.* Questioning the evidence for Earth's oldest fossils. *Nature* 2002;416: article 6876; doi: 10.1038/416076a
- Brown FS, Adelson HE, Chapman MC., *et al.* The biology instrument for the Viking Mars mission. *Rev Sci Instrum* 1978;49(2):139–182.
- Bruylants G, Bartik K, Reisse J. Is it useful to have a clear-cut definition of life? On the use of fuzzy logic in prebiotic chemistry. *Orig Life Evol Biosph* 2010;40(2):137–143; doi: 10.1007/s11084-010-9192-3
- Campbell KA, Lynne BY, Handley KM., *et al.* Tracing biosignature preservation of geothermally silicified microbial textures into the geological record. *Astrobiology* 2015;15(10): 858–882; doi: 10.1089/ast.2015.1307
- Carré L, Zaccai G, Delfosse X, et al. Relevance of earth-bound extremophiles in the search for extraterrestrial life. Astrobiology 2022;22(3):322–367; doi: 10.1089/ast.2021.0033
- Catling DC, Krissansen-Totton J, Kiang NY, et al. Exoplanet biosignatures: A framework for their assessment. Astrobiology 2018;18(6):709–738; doi: 10.1089/ast.2017.1737
- Chan MA, Hinman NW, Potter-McIntyre SL, *et al.* Deciphering biosignatures in planetary contexts. *Astrobiology* 2019;19(9): 1075–1102; doi: 10.1089/ast.2018.1903
- Costello ES, Phillips CB, Lucey PG, et al. Impact gardening on Europa and repercussions for possible biosignatures. *Nat Astron* 2021;5(9):Article 9; doi: 10.1038/s41550-021-01393-1
- Dannenmann M, Klenner F, Bönigk J, *et al.* Toward detecting biosignatures of DNA, lipids, and metabolic intermediates from bacteria in ice grains emitted by Enceladus and Europa. *Astrobiology* 2023;23(1):60–75; doi: 10.1089/ast.2022.0063
- Davila AF, Fairén AG, Schulze-Makuch D, et al. The ALH84001 Case for Life on Mars. In: From Fossils to Astrobiology: Records of Life on Earth and Search for Extraterrestrial Biosignatures. (Seckbach J, Walsh M. eds.). Springer: Netherlands; 2008; pp. 471–489.

Des Marais DJ, Allamandola LJ, Benner SA, *et al.* The NASA Astrobiology Roadmap. *Astrobiology* 2003;3(2):219–235.

- Des Marais DJ, Nuth JA, Allamandola LJ, *et al.* The NASA Astrobiology Roadmap. *Astrobiology* 2008;8(4):715–730; doi: 10.1089/ast.2008.0819
- Duhem, P. La Théorie physique, son objet, sa structure. Paris, Chevalier et Rivière; 1906; The aim and structure of physical theory (trans: P.P. Wiener). Princeton, Princeton University Press; 1954.
- Edwards HGM, Jehlička J, Němečková K, et al. Scytonin in gypsum endolithic colonisation: First Raman spectroscopic detection of a new spectral biosignature for terrestrial astrobiological analogues and for exobiological mission database extension. Spectrochim Acta A Mol Biomol Spectrosc 2023; 292:122406; doi: 10.1016/j.saa.2023.122406
- Enya K, Yoshimura Y, Kobayashi K, *et al.* Extraterrestrial life signature detection microscopy: Search and analysis of cells and organics on Mars and other solar system bodies. *Space Sci Rev* 2022;218(6):49; doi: 10.1007/s11214-022-00920-4
- French JE, Blake DF. Discovery of naturally etched fission tracks and alpha-recoil tracks in submarine glasses: Reevaluation of a putative biosignature for Earth and Mars. *Int J Geophys* 2016;2016:e2410573.
- Gargaud M, Mustin C, Reisse J. Traces of past or present life: Bio-signatures and potential life indicators? *Comptes Rendus Palevol* 2009;8(7):593–603; doi: 10.1016/j.crpv.2009.10.001
- Gibney E. Asteroids, Hubble rival and Moon base: China sets out space agenda. *Nature* 2022;603(7899):19–20; doi: 10.1038/d41586-022-00439-2
- Gillen C, Jeancolas C, McMahon S, *et al*. The Call for a New Definition of Biosignature. *Astrobiology*; 2023.
- Glavin DP, Burton AS, Elsila JE, *et al.* The search for chiral asymmetry as a potential biosignature in our solar system. *Chem Rev* 2020;120(11):4660–4689; doi: 10.1021/acs.chemrev.9b00474
- Grasset O, Dougherty MK, Coustenis A, et al. JUpiter ICy moons Explorer (JUICE): An ESA mission to orbit Ganymede and to characterise the Jupiter system. *Planet Space Sci* 2013;78:1–21; doi: 10.1016/j.pss.2012.12.002
- Greaves JS, Richards AMS, Bains W, et al. Reply to: No evidence of phosphine in the atmosphere of Venus from independent analyses. Nat Astron 2021a;5:636–639; doi: 10.1038/s41550-021-01424-x
- Greaves JS, Richards AMS, Bains W, *et al.* Phosphine gas in the cloud decks of Venus. *Nat Astron* 2021b;5(7):Article 7; doi: 10.1038/s41550-020-1174-4
- Green J, Hoehler T, Neveu M, *et al.* Call for a framework for reporting evidence for life beyond Earth. *Nature* 2021;598: Article 7882; doi: 10.1038/s41586-021-03804-9
- Harman GH. The inference to the best explanation. *Philos Rev* 1965;74(1):88; doi: 10.2307/2183532
- Hendrix AR, Hurford TA, Barge LM, et al. The NASA Road-map to Ocean Worlds. Astrobiology 2018;19(1):1–27; doi: 10.1089/ast.2018.1955
- Horneck G, Walter N, Westall F, et al. AstRoMap European Astrobiology Roadmap. Astrobiology 2016;16(3):201–243; doi: 10.1089/ast.2015.1441
- Howell SM, Pappalardo RT. NASA's Europa Clipper—A mission to a potentially habitable ocean world. *Nat Commun* 2020;11:Article 1; doi: 10.1038/s41467-020-15160-9
- Javaux EJ. Challenges in evidencing the earliest traces of life. *Nature* 2019;572(7770):451–460; doi: 10.1038/s41586-019-1436-4

- Jeancolas C, Malaterre C, Nghe P. Thresholds in origin of life scenarios. iScience 2020;23(11):101756; doi: 10.1016/j.isci .2020.101756
- Jehlička J, Edwards HGM, Osterrothová K, et al. Potential and limits of Raman spectroscopy for carotenoid detection in microorganisms: Implications for astrobiology. Philos Trans A Math Phys Eng Sci 2014;372(2030):20140199; doi: 10 .1098/rsta.2014.0199
- Jet Propulsion Laboratory. NASA begins Astrobiology Institute. *Universe* 1998;28:1–2.
- Jirova G, Wittlingerova Z, Zimova M, et al. Bioindicators of wastewater ecotoxicity. Neuro Endocrinol Lett 2016; 37(Suppl 1):17–24.
- Kenney R, Smith P. *Vagueness: A Reader*. MIT Press: Cambridge, MA; 1996.
- Kleidon A. Life, hierarchy, and the thermodynamic machinery of planet Earth. *Phys Life Rev* 2010;7(4):424–460; doi: 10.1016/j.plrev.2010.10.002
- Klenner F, Postberg F, Hillier J, *et al.* Discriminating abiotic and biotic fingerprints of amino acids and fatty acids in ice grains relevant to ocean worlds. *Astrobiology* 2020a;20(10): 1168–1184; doi: 10.1089/ast.2019.2188
- Klenner F, Postberg F, Hillier J, *et al.* Analog experiments for the identification of trace biosignatures in ice grains from extraterrestrial ocean worlds. *Astrobiology* 2020b;20(2):179–189; doi: 10.1089/ast.2019.2065
- Kminek G, Meyer MA, Beaty DW, *et al.* Mars sample return (MSR): Planning for returned sample science. *Astrobiology* 2022;22(Suppl 1):S-1–S-4; doi: 10.1089/ast.2021.0198
- Knutsen EW, Villanueva GL, Liuzzi G, et al. Comprehensive investigation of Mars methane and organics with ExoMars/ NOMAD. Icarus 2021;357, 114266; doi: 10.1016/j.icarus .2020.114266
- Krissansen-Totton J, Bergsman DS, Catling DC. On detecting biospheres from chemical thermodynamic disequilibrium in planetary atmospheres. *Astrobiology* 2016;16(1):39–67.
- La Scola B, Audic S, Robert C, *et al.* A giant virus in amoebae. *Science* 2003;299(5615):2033–2033.
- Lara YJ, McCann A, Malherbe C, et al. Characterization of the halochromic gloeocapsin pigment, a cyanobacterial biosignature for paleobiology and astrobiology. Astrobiology 2022;22(6):735–754; doi: 10.1089/ast.2021.0061
- Laudan L. Demystifying Underdetermination. In: Scientific Theories, vol. 14. (Savage CW. ed.). University of Minnesota Press: Minneapolis; 1990; pp 267–297.
- Levin GV, Straat PA. The case for extant life on Mars and its possible detection by the Viking Labeled Release experiment. Astrobiology 2016;16(10):798–810; doi: 10.1089/ast.2015.1464
- Limaye SS, Mogul R, Baines KH, *et al.* Venus, an astrobiology target. *Astrobiology* 2021;21(10):1163–1185; doi: 10.1089/ast.2020.2268
- Lipton P. Inference to the Best Explanation. New York, Routledge; 1991.
- Loeb A. On the possibility of an artificial origin for 'Oumuamua. Astrobiology 2022;22(12):1392–1399; doi: 10.1089/ast .2021.0193
- Löwy I. The strength of loose concepts—Boundary concepts, federative experimental strategies and disciplinary growth: The case of immunology. *Hist Sci* 1992;30(4):371–396; doi: 10.1177/007327539203000402
- MacKenzie SM, Neveu M, Davila AF, *et al.* The Enceladus Orbilander mission concept: Balancing return and resources in the search for life. *Planet Sci J* 2021;2(2):77; doi: 10.3847/PSJ/abe4da

- Malaterre C, Chartier J-F. Beyond categorical definitions of life: A data-driven approach to assessing lifeness. *Synthese* 2021; 198, 4543–4572; doi: 10.1007/s11229-019-02356-w
- Mantovan G, Montalto M, Piotto G, *et al.* Validation of TESS exoplanet candidates orbiting solar analogues in the all-sky PLATO input catalogue. *Mon Not Royal Astron Soc* 2022; 516(3):4432–4447; doi: 10.1093/mnras/stac2451
- Marshall SM, Murray ARG, Cronin L. A probabilistic framework for identifying biosignatures using Pathway Complexity. *Philos Trans A Math Phys Eng Sci* 2017;375(2109): 20160342; doi: 10.1098/rsta.2016.0342
- Marshall SM, Mathis C, Carrick E, *et al.* Identifying molecules as biosignatures with assembly theory and mass spectrometry. *Nat Commun* 2021;12(1):3033; doi: 10.1038/s41467-021-23258-x
- McKay DS, Gibson EK, Thomas-Keprta KL, *et al.* Search for Past Life on Mars: Possible Relic Biogenic Activity in Martian Meteorite ALH84001. *Science* 1996;273(5277):924–930; doi: 10.1126/science.273.5277.924
- McMahon S, Cosmidis J. False biosignatures on Mars: Anticipating ambiguity. *J Geol Soc* 2021;179(2):jgs2021-050; doi: 10.1144/jgs2021-050
- McMahon S, Jordan SF. A fundamental limit to the search for the oldest fossils. *Nat Ecol Evol* 2022;6(7):832–834; doi: 10.1038/s41559-022-01777-0
- Meadows VS. Planetary Environmental signatures for habitability and life. In: *Exoplanets: Detection, Formation, Properties, Habitability* (Mason JW. ed.). Springer: Berlin; 2008; pp. 259–284.
- Meadows VS, Reinhard CT, Arney GN, et al. Exoplanet biosignatures: Understanding oxygen as a biosignature in the context of its environment. Astrobiology 2018;18(6):630–662.
- Meadows VS., Graham H, Abrahamsson V, *et al.* Community report from the biosignatures standards of evidence workshop. *arXiv* 2022:2210.14293; doi: 10.48550/arXiv.2210.14293
- Meech KJ, Weryk R, Micheli M, *et al.* A brief visit from a red and extremely elongated interstellar asteroid. *Nature* 2017; 552(7685):Article 7685; doi: 10.1038/nature25020
- Meyer MA, Carr MH, Clark B, et al. An Exobiological Strategy for Mars Exploration (SP-530). NASA: Washington, D.C.; 1995.
- Meyer MA, Kminek G, Beaty DW, *et al.* Final Report of the Mars Sample Return Science Planning Group 2 (MSPG2). *Astrobiology* 2022;22(Suppl 1):S-5–S-26; doi: 10.1089/ast .2021.0121
- Morrison D, Meyer MA. NASA Roadmap Workshop. Astrobiology Roadmap; 1998. Available from: https://astrobiology.nasa.gov/nai/media/roadmap/1998/index.html [Last accessed: March 13, 2023].
- Mustard J, Adler M, Allwood A, *et al.* Report of the Mars 2020 Science Definition Team. 154 pp, posted July, 2013, by the Mars Exploration Program Analysis Group (MEPAG) at http://mepag.jpl.nasa.gov/reports/MEP/Mars\_2020\_SDT\_Report Final.pdf
- Nakabachi A, Yamashita A, Toh H, *et al.* The 160-kilobase genome of the bacterial endosymbiont *Carsonella. Science* 2006;314(5797):267–267; doi: 10.1126/science.1134196
- National Academies of Sciences, Engineering, and Medicine. An Astrobiology Strategy for the Search for Life in the Universe. National Academies Press: Washington, D.C.; 2019.
- National Academies of Sciences, Engineering, and Medicine. Pathways to Discovery in Astronomy and Astrophysics for the 2020s. National Academies Press; Washington, D.C.; 2021.

- National Academies of Sciences, Engineering, and Medicine. Origins, Worlds, and Life: A Decadal Strategy for Planetary Science and Astrobiology 2023–2032; National Academies Press; Washington, D.C.; 2022.
- Neveu M, Hays LE, Voytek MA, et al. The ladder of life detection. Astrobiology 2018;18(11):1375–1402; doi: 10.1089/ast.2017.1773
- Noffke N. The criteria for the biogeneicity of microbially induced sedimentary structures (MISS) in Archean and younger, sandy deposits. *Earth Sci Rev* 2009;96(3):173–180; doi: 10.1016/j.earscirev.2008.08.002
- Noffke N, Awramik SM. Stromatolites and MISS—Differences between relatives. *GSA Today* 2013;23:9.
- Pan M-r, Ji J-h, Wang S. The statistical investigation of exoplanets around M dwarfs. *Chin Astron Astrophys* 2021;45(4):507–530.
- Patty CHL, Ten Kate IL, Sparks WB, *et al.* Remote Sensing of homochirality: A proxy for the detection of extraterrestrial life. In: *Chiral Analysis, 2nd ed.* (Polavarapu PL. ed.) Elsevier: Amsterdam; 2018; pp. 29–69.
- Pohorille A, Sokolowska J. Evaluating biosignatures for life detection. *Astrobiology* 2020;20(10):1236–1250; doi: 10.1089/ast.2019.2151
- Quanz SP, Ottiger M, Fontanet E, et al. Large interferometer for exoplanets (LIFE)-I. Improved exoplanet detection yield estimates for a large mid-infrared space-interferometry mission. Astron Astrophys 2022;664:A21; doi.org/10.1051/0004-6361/ 202140366
- Quine WV. Two dogmas of empiricism. *Philos Rev* 1951;60(1): 20–43; doi: 10.2307/2181906
- Rein H, Fujii Y, Spiegel DS. Some inconvenient truths about biosignatures involving two chemical species on Earth-like exoplanets. *Proc Natl Acad Sci U S A* 2014;111(19):6871–6875; doi: 10.1073/pnas.1401816111
- Rho JH, Bauman AJ, Boettger HG, *et al.* A search for porphyrin biomarkers in nonesuch shale and extraterrestrial samples. *Space Life Sci* 1973;4(1):69–77; doi: 10.1007/BF02626343
- Rouillard J, van Zuilen M, Pisapia C, *et al.* An alternative approach for assessing biogenicity. *Astrobiology* 2021;21(2): 151–164; doi: 10.1089/ast.2020.2282
- Rule RG, Pratt BR. The pseudofossil Horodyskia: Flocs and flakes on microbial mats in a shallow Mesoproterozoic sea (Appekunny Formation, Belt Supergroup, western North America). *Precambrian Res* 2019;333:105439; doi: 10.1016/j.precamres.2019.105439
- Sagan C, Lederberg J. The prospects for life on Mars: A pre-Viking assessment. *Icarus* 1976;28(2):291–300.
- Sagan C, Thompson WR, Carlson R, *et al.* A search for life on Earth from the Galileo spacecraft. *Nature* 1993;365(6448): 715–721.
- Sauterey B, Charnay B, Affholder A, *et al.* Early Mars habitability and global cooling by H<sub>2</sub>-based methanogens. *Nat Astron* 2022;6(11):Article 11; doi: 10.1038/s41550-022-01786-w
- Schwieterman EW, Cockell CS, Meadows VS. Non-photosynthetic pigments as potential biosignatures. *Astro-biology* 2015;15(5):341–361; doi: 10.1089/ast.2014.1178
- Schwieterman EW, Kiang NY, Parenteau MN, et al. Exoplanet biosignatures: A review of remotely detectable signs of life. Astrobiology 2018;18(6):663–708; doi: 10.1089/ast.2017.1729
- Schwieterman EW, Reinhard CT, Olson SL, *et al.* Rethinking CO antibiosignatures in the search for life beyond the solar system. *Astrophys J* 2019;874(1):9; doi: 10.3847/1538- 4357/ab05e1
- Seager S. The search for habitable planets with biosignature gases framed by a 'Biosignature Drake Equation'. *Int J Astrobiol* 2018;17(4):294–302; doi: 10.1017/S1473550417000052

Seaton KM, Cable ML, Stockton AM. Analytical chemistry in astrobiology. *Anal Chem* 2021;93(15):5981–5997; doi: 10.1021/acs.analchem.0c04271

- Sephton MA, Waite JH, Brockwell TG. How to detect life on icy moons. *Astrobiology* 2018;18(7):843–855; doi: 10.1089/ast.2017.1656
- Sforna MC, Philippot P, Somogyi A, et al. Evidence for arsenic metabolism and cycling by microorganisms 2.7 billion years ago. Nat Geosci 2014;7(11):811–815.
- Sforna MC, Loron CC, Demoulin CF, et al. Intracellular bound chlorophyll residues identify 1 Gyr-old fossils as eukaryotic algae. Nat Commun 2022;13(1):Article 1; doi: 10.1038/ s41467-021-27810-7
- Sheikh SZ. Nine axes of merit for technosignature searches. *Int J Astrobiol* 2020;19(3):237–243; doi: 10.1017/S1473550419000284
- Sinton WM. Spectroscopic evidence for vegetation on Mars. *Astrophys J* 1957;126, 231–239.
- Sinton WM. Further evidence of vegetation on Mars: The presence of large organic molecules is indicated by recent infrared-spectroscopic tests. *Science* 1959;130(3384):1234–1237.
- Slade D, Price A, Hamp R, et al. Biosignatures in the solar system. The Biochemist 2018;40(6):6–9; doi: 10.1042/BIO04006006
- Smith HH, Hyde AS, Simkus DN, *et al.* The grayness of the origin of life. Life 2021a;11(6):Article 6; doi: 10.3390/life11060498
- Smith S, Price DC, Sheikh SZ, *et al.* A radio technosignature search towards Proxima Centauri resulting in a signal of interest. *Nat Astron* 2021b;5(11):Article 11; doi: 10.1038/s41550-021-01479-w
- Sparks WB, Hough J, Germer TA, et al. Detection of circular polarization in light scattered from photosynthetic microbes. Proc Natl Acad Sci U S A 2009;106(19):7816–7821; doi: 10 .1073/pnas.0810215106
- Stanford PK. Refusing the devil's bargain: What kind of underdetermination should we take seriously? *Philos Sci* 2001; 68(Suppl 3):S1–S12; doi: 10.1086/392893
- Summons RE, Welander PV, Gold DA. Lipid biomarkers: Molecular tools for illuminating the history of microbial life. *Nat Rev Microbiol* 2022;20(3):174–185.
- Sutherland JD. Opinion: Studies on the origin of life—The end of the beginning. *Nat Rev Chem* 2017;1(2):0012; doi: 10.1038/s41570-016-0012
- Tacconi LJ, Arridge CS, Buananno A, *et al.* Voyage 2050. Final recommendations from the Voyage 2050 Senior Committee. *European Space Agency* 2021. https://www.cosmos.esa.int/documents/1866264/1866292/Voyage2050-Senior-Committee-report-public.pdf/e2b2631e-5348-5d2d-60c1-437225981b6b?t = 1623427287109 [Last accessed: February 7, 2023].
- Tanaka Y-K, Hirata T. Stable isotope composition of metal elements in biological samples as tracers for element metabolism. *Anal Sci* 2018;34(6):645–655; doi: 10.2116/analsci.18SBR02
- Tarnas JD, Mustard JF, Sherwood Lollar B, *et al.* Earth-like habitable environments in the subsurface of Mars. *Astrobiology* 2021;21(6):741–756; doi: 10.1089/ast.2020.2386
- Thomas-Keprta KL, Clemett SJ, Bazylinski DA, *et al.* Magnetofossils from ancient Mars: A robust biosignature in the Martian meteorite ALH84001. *Appl Environ Microbiol* 2002; 68(8):3663–3672.
- Thompson MA, Krissansen-Totton J, Wogan N, et al. The case and context for atmospheric methane as an exoplanet

- biosignature. *Proc Natl Acad Sci U S A* 2022;119(14): e2117933119; doi: 10.1073/pnas.2117933119
- Tirard S, Morange M, Lazcano A. The definition of life: A brief history of an elusive scientific endeavor. *Astrobiology* 2010; 10(10):1003–1009.
- Vago J, Westall F; Pasteur Instrument Teams, *et al.* Habitability on early Mars and the search for biosignatures with the ExoMars rover. *Astrobiology* 2017;17(6–7):471–510; doi: 10.1089/ast.2016.1533
- Vago J, Witasse O, Svedhem H, et al. ESA ExoMars program: The next step in exploring Mars. Solar Syst Res 2015;49, 518–528.
- Varnali T, Edwards HGM. A potential new biosignature of life in iron-rich extreme environments: An iron (III) complex of scytonemin and proposal for its identification using Raman spectroscopy. *Planet Space Sci* 2013;82–83, 128–133; doi: 10.1016/j.pss.2013.04.008
- Villanueva GL, Cordiner M, Irwin PGJ, et al. No evidence of phosphine in the atmosphere of Venus from independent analyses. Nat Astron 2021;5(7):Article 7; doi: 10.1038/s41550-021-01422-z
- Vítek P, Wierzchos J. Desert Biosignatures. In: Microbial Ecosystems in Central Andes Extreme Environments: Biofilms, Microbial Mats, Microbialites and Endoevaporites. (Farías ME. ed.). Springer: Cham; 2020; pp 73–85.
- Westall F, Brack A. The importance of water for life. *Space Sci Rev* 2018;214(2):50; doi: 10.1007/s11214-018-0476-7
- Xu L, Li H, Pei Z, *et al.* A brief introduction to the international lunar research station program and the interstellar express mission. *Chin J Space Sci* 2022;42(4):511–513.
- Zhan Z, Huang J, Seager S, et al. Organic carbonyls are poor biosignature gases in exoplanet atmospheres but may gener-

ate significant CO. *Astrophys J* 2022;930(2):133; doi: 10 .3847/1538-4357/ac64a8

Address correspondence to:
Christophe Malaterre
Département de philosophie
Chaire de recherche du Canada en philosophie
des sciences de la vie
Université du Québec à Montréal (UQAM)
455 Boulevard René-Lévesque Est
Montréal, QC H3C 3P8
Canada

E-mail: malaterre.christophe@uqam.ca

Inge Loes ten Kate
Department of Earth Sciences
Utrecht University
Budapestlaan 4
Utrecht 3584 CD
the Netherlands

E-mail: i.l.tenkate@uu.nl

Submitted 17 April 2023 Accepted 25 August 2023 Associate Editor: Christopher McKay

#### **Abbreviations Used**

ELT = Extremely Large Telescope JUICE = Jupiter Icy Moons Explorer JWST = James Webb Space Telescope