European Journal of Heart Failure (2021) 23, 186–194 doi:10.1002/ejhf.2025

of Cardiology



# Telemonitoring in patients with chronic heart failure and moderate depressed symptoms: results of the Telemedical Interventional Monitoring in Heart Failure (TIM-HF) study

Johanna Koehler<sup>1,2\*†</sup>, Andreas Stengel<sup>3,4†</sup>, Tobias Hofmann<sup>3</sup>, Karl Wegscheider<sup>5</sup>, Kerstin Koehler<sup>1</sup>, Susanne Sehner<sup>5</sup>, Matthias Rose<sup>3</sup>, Oliver Deckwart<sup>1</sup>, Stefan D. Anker<sup>6,7</sup>, Friedrich Koehler<sup>1</sup>, and Ulrich Laufs<sup>8</sup>

<sup>1</sup>Charité - Universitätsmedizin Berlin, Medical Department, Division of Cardiology and Angiology, Centre for Cardiovascular Telemedicine, Berlin, Germany; <sup>2</sup>Universität Leipzig -Faculty of Medicine, Leipzig, Germany; <sup>3</sup>Charité Center for Internal Medicine and Dermatology, Department for Psychosomatic Medicine; Charité Universitätsmedizin Berlin, and Berlin Institute of Health, Berlin, Germany; <sup>4</sup>Department of Psychosomatic Medicine and Psychotherapy, University Hospital Tübingen, Tübingen, Germany; <sup>5</sup>Institute of Medical Biometry and Epidemiology, University Medical Center Hamburg-Eppendorf (UKE), Hamburg, Germany; <sup>6</sup>Department of Cardiology (CVK); and Berlin Institute of Health Center for Regenerative Therapies (BCRT); German Centre for Cardiovascular Research (DZHK) partner site Berlin, Charité Universitätsmedizin Berlin, Berlin, Germany; <sup>7</sup>Department of Cardiology and Pneumology, University Medical Center Göttingen, Georg-August University, Göttingen, Germany; and <sup>8</sup>Klinik und Poliklinik für Kardiologie, Universitätsklinikum Leipzig, Leipzig, Germany

Received 8 April 2020; revised 18 September 2020; accepted 9 October 2020; online publish-ahead-of-print 9 November 2020

Aims	Depression is a frequent comorbidity in patients with chronic heart failure (CHF). Telemonitoring has emerged as a novel option in CHF care. However, patients with depression have been excluded in most telemedicine studies. This pre-specified subgroup analysis of the Telemedical Interventional Monitoring in Heart Failure (TIM-HF) trial investigates the effect of telemonitoring on depressive symptoms over a period of 12 months.
Methods and results	The TIM-HF study randomly assigned 710 patients with CHF to either usual care (UC) or a telemedical intervention (TM) using non-invasive devices for daily monitoring electrocardiogram, blood pressure and body weight. Depression was evaluated by the 9-item Patient Health Questionnaire (PHQ-9) with scores $\geq 10$ defining clinically relevant depressive symptoms. Mixed model repeated measures were performed to calculate changes in PHQ-9 score. Quality of life was measured by the Short Form-36. At baseline, 156 patients had a PHQ-9 score $\geq 10$ points (TM: 79, UC: 77) with a mean of 13.2 points indicating moderate depressiveness. Patients randomized to telemedicine showed an improvement of their PHQ-9 scores, whereas UC patients remained constant ( $P = 0.004$ ). Quality of life parameters were improved in the TM group compared to UC. Adjustment was performed for follow-up, New York Heart Association class, medication, age, current living status, number of hospitalizations within the last 12 months and serum creatinine. In the study population without depression, the PHQ-9 score was similar at baseline and follow-up.
Conclusion	Telemedical care improved depressive symptoms and had a positive influence on quality of life in patients with CHF and moderate depression.
Keywords	Heart failure • Depression • Telemedicine • Quality of life

\*Corresponding author. Charité – Universitätsmedizin Berlin, Zentrum für kardiovaskuläre Telemedizin, Charitéplatz 1, 10117 Berlin, Germany. Tel: +49 30 450514184, Fax: +49 30 4507514440, Email: JohannaElisabeth.Koehler@mri.tum.de <sup>†</sup>These authors contributed equally.

© 2020 The Authors. European Journal of Heart Failure published by John Wiley & Sons Ltd on behalf of European Society of Cardiology. This is an open access article under the terms of the Creative Commons Attribution-NonCommercial License, which permits use, distribution and reproduction in any medium, provided the original work is properly cited and is not used for commercial purposes.

## Introduction

Depression is common and affects ~20% of patients with chronic heart failure (CHF).<sup>1</sup> Depression in CHF is associated with higher mortality, higher risk for hospitalizations and an increased utilization of healthcare. CHF events such as hospitalizations worsen depressive symptoms.<sup>2</sup> Therefore, the guidelines of the European Society of Cardiology recommend screening and - if positive for major depression — a combination of psychosocial interventions and pharmacological treatment, as well as cognitive behavioural therapy.<sup>3</sup> However, evidence-based treatment options are very limited.4-6 Indeed, an association between the prescription of anti-depressants and higher cardiovascular mortality has been discussed.<sup>7</sup> Additional therapeutic options such as collaborative care management, physical training and internet-based cognitive behavioural therapy on depressive symptoms appear to be promising but are inconclusive in terms of effectiveness on clinical outcomes. Furthermore, quality of life is reduced in patients with CHF.8-11

Remote patient management using telemedicine has emerged as a tool to optimize therapy, improve compliance, and enable detection of signs and symptoms of cardiac decompensation in CHF.<sup>12,13</sup> However, there are very limited data available on the effects of a telemedicine programme on depressive symptoms and quality of life. The complex intervention interferes with patients' daily life and thus could potentially exert positive effects but also may induce or increase both depressiveness and quality of life.

The Telemedical Interventional Monitoring in Heart Failure (TIM-HF) trial was a randomized, multicentre, controlled intervention study designed to investigate the effects of telemonitoring in patients with stable CHF in New York Heart Association (NYHA) functional class II and III and with a left ventricular ejection fraction (LVEF)  $\leq 25\%$  measured at least twice within the past 6 months or a LVEF  $\leq 35\%$  and at least one cardiac decompensation with hospitalization due to CHF or therapy with intravenous diuretics within 24 months prior enrolment. Depressive symptoms were prospectively assessed in TIM-HF using the well-established Patient Health Questionnaire (PHQ-9) at baseline as well as after 3, 6, 9, 12, 18 and 24 months.<sup>14</sup> Overall, TIM-HF did not show a positive effect in the primary endpoint of all-cause mortality.<sup>15</sup>

The impact of the telemedical intervention used in the TIM-HF trial on depressive symptoms and quality of life were pre-specified endpoints of the TIM-HF trial. Therefore, the aim of this analysis was to characterize the time course of depressive symptoms in patients with CHF receiving telemedical intervention compared to usual care in the TIM-HF study.

## **Methods**

#### Study design/the TIM-HF study

TIM-HF was a randomized, prospective multicentre clinical trial investigating the impact of telemonitoring on mortality in ambulatory patients with CHF (NCT00543881).<sup>15</sup> Between January 2008 and June 2009, 710 patients were enrolled by 165 cardiology, internal medicine or general medicine practices in Germany. To fulfil the inclusion criteria, CHF symptoms had to be stable and patients had to receive optimal medical treatment according to the current guidelines. Furthermore, all patients had to meet NYHA class II or III criteria and to be diagnosed with a LVEF  $\leq$ 25% measured at least twice within the past 6 months or a LVEF  $\leq$ 35% and at least one cardiac decompensation with hospitalization due to CHF or therapy with intravenous diuretics within 24 months prior enrolment.

Exclusion criteria were age <18 years, diagnosis of any disease reducing life expectancy to less than one year, insufficient compliance and planned revascularization or cardiac resynchronization therapy. Further exclusion criteria were unstable angina pectoris, congenital heart defect, primary heart valve disease, hypertrophic or restrictive cardiomyopathy and chronic kidney disease.

#### Intervention and follow-up

Patients were randomized (1:1) to receive usual care (UC group) or a telemedical intervention (TM group). In both groups the main responsibility for patients' therapy was taken by their primary care physicians.

Patients of the TM group had a telemonitoring system installed at home to perform daily measurements of a 3-lead electrocardiogram, blood pressure and their weight by themselves additionally to usual care. The devices were connected by secure Bluetooth<sup>TM</sup> to a personal digital assistant which transferred the data via an integrated cell phone module to the telemedical centre (TMC). The data were accessible to the primary care physicians.

A home emergency call system provided the possibility to contact the TMC where physicians ensured medical support for 24 h a day, 7 days a week. Patients were regularly contacted by a member of the TMC on a monthly basis and in case of requests by the patient or in case adaptations were necessary.

The first patient was randomized on 10 January 2008. The follow-up period of the study stopped at a fixed stopping date (30 April 2010). Therefore, every patient had an individual follow-up period with a minimum of 12 months and a maximum of 28 months. The impact of the intervention on depressive symptoms and quality of life was investigated for the first 12 months since the number of missing values increased after 12 months (*Figure 1* and online supplementary *Table S2*).

Outpatient visits were scheduled every 3 months during the first year and every 6 months during the second year. During visits a blood sampling and physical examination was performed as well as the assessment of symptoms of depression and quality of life.

# Assessment of depressive symptoms and quality of life

Depressive symptoms were prospectively evaluated by the 9-item Patient Health Questionnaire (PHQ-9) in self-administration at baseline and on every follow-up visit (months 3, 6, 9, 12, 18, 24). The PHQ-9 represents the 9-item depression module of the PHQ, a questionnaire used to screen for the five most common mental health disorders in primary care. Every item corresponds to one of the Diagnostic and Statistical Manual of Mental Disorders IV (DSM-IV) criteria for depression.<sup>16</sup> The PHQ-9 scale ranges from 0 to 27. A score  $\geq$ 10 has a sensitivity of 88% and a specificity of 88% for the diagnosis of major depression.<sup>14</sup> Therefore, this cut-off was prospectively defined in the statistical analysis plan.<sup>17</sup> Referring to this scale, 5–9 points reflect 'mild depression', 10–14 points 'moderate depression', 15–19 points 'moderately severe' and 20–27 points 'severe depression'.<sup>14</sup> The PHQ-9 has been validated for detection of depressive symptoms in patients with

© 2020 The Authors. European Journal of Heart Failure published by John Wiley & Sons Ltd on behalf of European Society of Cardiology.

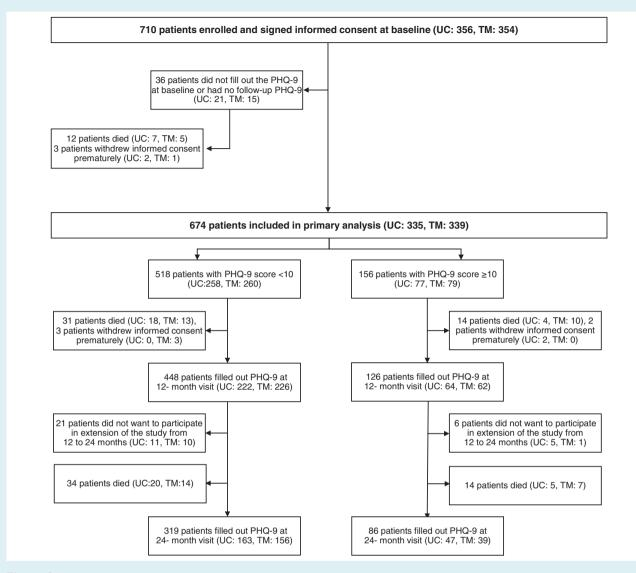


Figure 1 Study design. Non-depressed patients: PHQ-9 <10; clinically relevant depressive symptoms: PHQ-9  $\geq$ 10. TM, telemedical group; PHQ-9, 9-item Patient Health Questionnaire; UC, usual care group.

CHF.<sup>18</sup> According to the rules of the manual of PHQ-9, scores with a maximum of two missing items were augmented by the average of the completed items. All others were set missing, and sum scores were replaced by imputed values by multiple imputation.

Additionally health-related quality of life was measured by the 36-item Short Form health survey of the Medical Outcome Study (SF-36) in self-administration at every visit. The SF-36 represents an internationally well-established instrument and contains eight different scales including limitations in physical activities because of health problems, limitations in social activities because of physical or emotional problems, limitations in usual role activities because of physical health problems, bodily pain, general mental health (psychological distress and well-being), limitations in usual role activities because of emotional problems, vitality (energy and fatigue) and general health perceptions. These domains can be summarized in physical (PCS) and mental component scores (MCS). The scale ranges between 0 and 100 points, whereas lower scores reflect higher impairment.<sup>19</sup>

#### **Statistical analysis**

All analyses were conducted using IBM SPSS Statistics (version 25) and StataCorp. 2019 (Stata Statistical Software: Release 16; StataCorp LLC, College Station, TX, USA). Patients without complete PHQ-9 at baseline or without any follow-up PHQ-9 were excluded from analysis (n = 36, 5.1%). Included were all patients who completed the questionnaire at baseline and on at least one further visit regardless if the last visit was missed.

Categorical baseline characteristics were described by frequencies and percentages and compared using  $\chi^2$  test. Continuous variables were reported as means with standard deviation using independent samples t-test. Missing values were imputed using chained equations (MICE) with 50 imputations. The imputation model includes the following variables (at all described time points): PHQ (baseline up to 24 months), SF-36 components (baseline up to 24 months), NYHA class (baseline, 3 months, 6 months), dyspnoea on exertion (baseline and 3 months); furthermore sex, age, body mass index, living alone, number of hospitalizations within the last 12 months, alcohol consumption, baseline creatinine serum level and N-terminal pro-brain natriuretic peptide (NT-proBNP), LVEF, diabetes, right ventricular and biventricular pacemaker, implantable cardioverter defibrillator, peripheral artery disease, history of myocardial infarction, dyspnoea at rest, medication with statins, antidepressants or sedatives at baseline. Imputation was performed stratified by treatment. PHQ and SF-36 components as well as alcohol consumption and NT-proBNP were imputed by predictive mean matching with the 10 nearest neighbours; for all other variables, we used a parametric approach depending on the measurement level of the variable.<sup>20</sup> Mixed model repeated measures were used to compare mean changes in the PHQ-9 score. Study group and depressive symptoms at baseline were modelled as fixed effects as well as their two-way interaction and their three-way interaction with the effect over time. For adjustment, baseline characteristics were added to the model that were prospectively expected to potentially affect depressiveness. Age, NYHA class, depression level at baseline, dyspnoea on exertion, hospitalizations within the last 12 months, current living situation, baseline creatinine serum level and medication with statins, antidepressants or sedatives were included in the statistical model. Two-sided *P*-values below  $\alpha = 0.05$  were considered significant.

## Results

#### **Clinical characteristics**

Out of 710 patients, 674 patients completed at least seven out of nine items of the PHQ-9 at baseline and at least one additional PHQ-9 questionnaire during follow-up. The median follow-up was 25.0 months (mean 21.5). The mean age was  $67.0 \pm 10.8$  years and 81.3% of the patients were male.

Figure 1 depicts the numbers of TIM-HF patients divided into two groups with and without a depression score of at least 10 points at baseline. In 156 patients, the PHQ-9 score was 10 points or above (TM: 79, UC: 77). The mean PHQ-9 score in those 156 patients was  $13.2 \pm 3.2$  points (median 12.0 points TM  $12.9 \pm 3.0$ , median 12.0 points vs. UC  $13.4 \pm 3.3$ , median 12.0 P = 0.360), presenting moderate but clinically relevant depressive symptoms at baseline. Patients in the non-depressed groups presented mean PHQ-9 scores of  $4.5 \pm 2.5$  points in the TM group vs.  $4.6 \pm 2.6$ points in the UC group (P = 0.560, median 4.0 vs. 4.0). Overall, 124 TM patients and 122 UC patients were mildly depressed (mean  $6.7 \pm 1.3$  vs.  $6.9 \pm 1.4$ ), 59 TM patients and 57 UC patients were moderately depressed (mean  $11.4 \pm 1.3$  vs.  $11.7 \pm 1.4$ ), 17 TM patients and 16 UC patients were moderately severely depressed (mean 16.5  $\pm$  1.3 vs. 17.1  $\pm$  1.4) and 3 TM patients and 4 UC patients were severely depressed (mean  $21.7 \pm 0.6$  vs.  $22.0 \pm 2.2$ ).

There was no significant difference at baseline in PCS between groups (TM  $36.6 \pm 10.2$  vs. UC  $36.7 \pm 10.7$ , P = 0.848) and MCS (TM  $48.5 \pm 11.0$  vs. UC  $48.9 \pm 10.7$ , P = 0.707).

Patients in the TM group reporting depressive symptoms at baseline were characterized by older age ( $68.3 \pm 9.1$  years vs. UC  $64.3 \pm 11.4$  years, P = 0.017), higher prevalence of NYHA class III (74.7% vs. UC 55.8%, P = 0.013), higher serum creatinine levels ( $117.0 \pm 47.3$  vs. UC  $103.0 \pm 34.6 \mu$ mol/L, P = 0.037), mid-regional pro-adrenomedullin levels ( $1.2 \pm 0.6$  vs. UC  $1.0 \pm 0.5$  nmol/L, P = 0.013) and more frequent prescription of cardiac glycosides

(39.2% vs. UC 23.4%, P = 0.033; online supplementary Table S1). In 518 patients without depressive symptoms, there were no significant differences in baseline characteristics between both study arms except hyperlipidaemia, baseline serum sodium and haemoglobin levels at baseline.

#### **Depressive symptoms**

The questionnaire was completed by 574 patients (85%) after 12 months, 78.5% of the TM patients vs. 83.1% of the UC patients with depressive symptoms at baseline (*Figure 2B* and online supplementary *Table S2*). After 12-month follow-up, 10 patients (12.7%) in the TM group and 4 patients (5.2%) in the UC group of these patients have died (*Figure 1*). Mortality was significantly higher in patients with comorbid depression at baseline in the TM group compared to UC (P = 0.004), but this effect did not persist after adjustment for NYHA class, age and serum creatinine levels (P = 0.147). Patients who died during follow-up were included in the analysis of PHQ-9 and quality of life.

The data show a significant interaction of randomization and depression level at baseline on changes in PHQ-9 scores during follow-up. The effects persisted with P = 0.004 after adjustment for baseline NYHA class, dyspnoea on exertion, medication of statins, sedatives, antidepressants, current living situation, age, number of hospitalizations within the last 12 months and serum creatinine.

Patients with depressive symptoms at baseline in the TM group showed an improvement of mean change [-1.6 points, 95% confidence interval (CI) -2.4 to -0.7, P < 0.001], whereas PHQ-9 score in the UC group showed no significant change (-0.2 points, 95% CI -1.05 to 0.74) (*Table 2* and *Figure 2A*). Thirty-three patients (11.5%) in the TM group and 32 patients (11.2%) in the UC group of the depressed patients at baseline reported an improvement of depression status measured by PHQ-9 <10 points after 12 months.

In both study groups without depression at baseline, depression levels remained constant over time (change from baseline: TM -0.3, 95% CI -0.7 to 0.1, P = 0.170 vs. UC -0.02, 95% CI -0.41 to 0.38, P = 0.930). However, the differences between groups did not reach statistical significance (P = 0.312) (Table 2 and Figure 2A).

The estimated marginal means in *Figure 2B* show a constant benefit of the telemedicine intervention over time in patients with depressive symptoms. Trends were not significantly different.

### **Quality of life**

There is a significant difference in mean change of the physical and mental component summary in favour of the TM group regardless of the level of depression at baseline (PCS 1.34 points, 95% Cl 0.30 to 2.38, P = 0.011 and MCS 1.29 points, 95% Cl 0.17 to 2.41, P = 0.024; Table 3 and Figure 2B).

## Discussion

In patients with CHF, the specific telemedical intervention used in TIM-HF improved pre-existing depressive symptoms. This positive effect was observed as early as 3 months after starting the

	PHQ-9 <10 (n = 518)		PHQ-9≥10 ( <i>n</i> = 156)		
	Usual care (n = 258)	Telemedicine (n = 260)	Usual care (n = 77)	Telemedicine (n = 79)	
Demographics and history					
Sex					
Male	220 (85.3)	211 (81.2)	56 (72.7)	61 (77.2)	
Female	38 (14.7)	49 (18.8)	21 (27.3)	18 (22.8)	
Age, years	67.64 ± 10.31	66.77 ± 11.41	64.34 ± 11.35	68.30 ± 9.13*	
Living alone	45 (17.4)	53 (20.4)	23 (29.9)	17 (21.5)	
NYHA class	· · ·	· · ·			
II	139 (53.9)	149 (57.3)	34 (44.2)	20 (25.4)	
111	119 (46.1)	111 (42.7)	43 (55.8)	59 (74.7)*	
Left ventricular ejection fraction, %	26.93 ± 5.78	27.02 ± 5.74	27.16 ± 6.28	26.68±5.37	
Duration of heart failure, years	6.83 ± 6.29	6.61 ± 6.82	7.00 ± 7.19	6.86 ± 5.80	
Body mass index, kg/m <sup>2</sup>	$28.00 \pm 4.87$		$29.35 \pm 6.56$	$28.65 \pm 5.73$	
Blood pressure, mmHg					
Systolic	123.00 ± 17.15	120.80 ± 16.44	116.86 ± 15.54	119.57 ± 15.98	
Diastolic	74.76 ± 9.42	74.46 ± 10.12	73.09 ± 10.87	73.77 ± 9.92	
History of myocardial infarction	129 (51.8)	129 (50.6)	39 (51.3)	39 (50.0)	
History of PCI	109 (42.2)	110 (42.3)	30 (39.0)	30 (38.0)	
Implantable cardioverter defibrillator	111 (43.0)	121 (46.5)	38 (49.4)	35 (44.3)	
History of CABG	67 (26.0)	74 (28.5)	23 (29.9)	23 (29.1)	
Alcohol, drinks per week	$3.07 \pm 6.20$	$2.34 \pm 3.91$	$2.41 \pm 4.97$	$1.98 \pm 3.88$	
Current smoker	31 (12.0)	38 (14.6)	11 (14.3)	5 (6.3)	
Comorbidities		( · ··· )			
Diabetes mellitus	97 (37.6)	97 (37.5)	33 (42.9)	36 (45.6)	
Hyperlipidaemia	190 (73.6)	182 (70.0)*	56 (72.7)	56 (70.9)	
History of depression	10 (4.0)	5 (2.0)	12 (16.9)	15 (20.3)	
Laboratory values at baseline	,		()		
Haemoglobin, mmol/L	8.6 ± 1.5	8.3 ± 1.8*	8.2 ± 1.5	8.4±1.6	
Serum creatinine, µmol/L	108.28 ± 33.53	108.77 ± 40.94	$103.02 \pm 34.63$	117.00 ± 47.25*	
Uric acid, µmol/L	$432.56 \pm 125.54$	429.59 ± 146.97	$412.93 \pm 141.02$	436.13 ± 157.08	
Serum sodium, mmol/L	$139.14 \pm 3.27$	$139.73 \pm 3.00^{*}$	139.44 ± 3.76	138.97 ± 3.21	
Potassium, mmol/L	4.62 ± 0.60	4.62 ± 0.62	$4.54 \pm 0.53$	$4.57 \pm 0.53$	
Total cholesterol, mmol/L	$4.69 \pm 1.53$	$4.66 \pm 1.52$	4.89 ± 1.54	$4.61 \pm 1.57$	
Haematocrit, %	42.20 ± 3.86	$41.40 \pm 4.68^{*}$	40.95 ± 4.21	41.43 ± 4.80	
C-reactive protein, mg/L	$4.76 \pm 6.13$	5.21 ± 6.70	$5.46 \pm 7.76$	8.95 ± 15.56	
Thyroid-stimulating hormone, mU/L	$1.50 \pm 1.28$	1.61 ± 1.50	$2.23 \pm 2.68$	$1.76 \pm 1.86$	
NT-proBNP, pg/mL	2107.36 ± 3381.85	2279.01 ± 3028.66	$2676.26 \pm 4557.62$	3086.79 ± 3915.92	
MR-proADM, nmol/L	$0.93 \pm 0.45$	$0.93 \pm 0.43$	$0.97 \pm 0.49$	1.18±0.56*	

Table 1 Baseline demographic data and clinical characteristics

Data are presented as mean  $\pm$  standard deviation.

CABG, coronary artery bypass grafting; MR-proADM, mid-regional pro-adrenomedullin; NT-proBNP, N-terminal pro-brain natriuretic peptide; NYHA, New York Heart Association; PCI, percutaneous coronary intervention; PHQ-9, 9-item Patient Health Questionnaire.

\*Statistically significant differences between study groups at P < 0.05.

intervention and persisted to the end of the follow-up. Secondly, in CHF patients without depressive symptoms at baseline, telemedical monitoring did not cause depressive symptoms. In addition, patients randomized to telemedicine show better quality of life compared to patients receiving usual care regardless the level of depression (*Table 3* and *Figure 3*).

In the study population in TIM-HF, 22% of the CHF patients (n = 156) exhibited clinically relevant depressive symptoms at baseline, which is consistent with other HF studies.<sup>1</sup> During follow-up none of the patients underwent psychological treatment. The pre-defined subgroup of the TIM-HF patients with PHQ-9

scores  $\geq 10$  at baseline suffered from higher rates in mortality and hospitalizations.<sup>17</sup> TIM-HF confirmed the negative impact of comorbid depression on clinical outcomes.<sup>1,2</sup>

There are many studies investigating the effect of conventional psychiatric therapy strategies for patients suffering from depression in the subgroup of depressive patients with CHF but the results of these trials are inconsistent. For example, the benefit of selective serotonin reuptake inhibitors (SSRI) on depressive symptoms in CHF is uncertain. Both escitalopram<sup>4</sup> and sertraline<sup>5</sup> did not provide greater reduction of depressive symptoms than placebo. The use of tricyclic antidepressants is not recommended since they

Table 2 Estimated ad	iusted mean change	es in 9-item Pa	atient Health C	Duestionnaire and b	petween-group differences

Level of depression at baseline	Change from baseline			Between-group differences		
	Adjusted mean (95% CI)	SE	P-value	Adjusted mean (95% CI)	SE	P-value
Non-depressed (PHQ-9<10)						
Telemedicine	-0.28 (-0.68 to 0.12)	0.21	0.170	0.26 (-0.25 to 0.77)	0.26	0.312
Usual care	-0.02 (-0.41 to 0.38)	0.20	0.930			
Depressed (PHQ-9≥10)						
Telemedicine	-1.57 (-2.44 to -0.70)	0.44	<0.001	1.42 (0.46 to 2.37)	0.49	0.004
Usual care	-0.15 (-1.05 to 0.74)	0.46	0.741			

Mixed model repeated measures, autoregressive model, dependent variables: mean change of PHQ-9, adjusted for follow-up, New York Heart Association class, dyspnoea on exertion, medication of statins, sedatives, antidepressants, current living situation, age, number of hospitalizations within the last 12 months and serum creatinine. Missing values were imputed using the multiple imputation method.

Cl, confidence interval; PHQ-9, 9-item Patient Health Questionnaire; SE, standard error.

#### Table 3 Estimated adjusted mean changes in Short Form-36 and between-group differences

SF-36	Change from baseline	Between-group differences				
	Adjusted mean (95% CI)	SE	P-value	Adjusted mean (95% CI)	SE	P-value
Physical component summary						
Telemedicine	1.713 (0.980 to 2.447)	0.374	<0.001	1.34 (0.30 to 2.38)	0.53	0.011
Usual care	0.372 (-0.384 to 1.128)	0.386	0.335			
Mental component summary						
Telemedicine	1.286 (0.462 to 2.110)	0.420	0.002	1.29 (0.17 to 2.41)	0.57	0.024
Usual care	-0.005 (-0.806 to 0.797)	0.409	0.991			

Mixed model repeated measures, dependent variables: mean change in SF-36 physical component summary and mental component summary, adjusted for follow-up, New York Heart Association class, dyspnoea on exertion, medication of statins, sedatives, antidepressants, current living situation, age, number of hospitalizations within the last 12 months and serum creatinine. Missing values were imputed using the multiple imputation method. Cl, confidence interval; SE, standard error; SF-36, Short Form-36.

can worsen CHF due to causing hypotension and worsening of arrhythmias.<sup>3,21</sup> In fact, the prescription of antidepressants may be associated with higher cardiovascular mortality.<sup>7</sup> Similarly, the evidence for positive effects of psychotherapy on clinical outcomes in patients with CHF is inconclusive.<sup>6</sup> Physical training is able to improve depressive symptoms, but this approach is limited by the decreased exercise capacity in particular in patients with advanced CHF and represents a challenge to implement in routine care.<sup>9,22</sup> The inconsistent results using conventional psychiatric therapy in patients with CHF can be explained by the complex interactions between CHF and depression.<sup>23</sup> Therefore optimizing CHF therapy as well as addressing inactivity and the inability to engage in effortful behaviour could represent an approach to improve both CHF and depression as well as their interaction.<sup>24</sup> The telemedical care intervention used in TIM-HF aimed to reduce all-cause mortality and hospitalization rates. There was no specific antidepressant treatment intended. Nonetheless, the data showed significant differences in depression levels within the study period between the UC and TM groups in patients with depressive symptoms at baseline. Although the observed mean changes in the TM group did not reach the minimal clinically important difference in PHQ-9 scores of 5 points defined by Löwe et al.,<sup>25</sup> the data suggest that this kind of telemedical care does not worse depressive

symptoms. Furthermore, the level of depressiveness in patients receiving usual care remained constant, while in comparison the TM group showed a consistent improvement. The range of change is consistent with other studies investigating therapy effects on depression, for example in the CASA trial,<sup>10</sup> which showed significant mean differences in PHQ-9 between intervention and control groups of not more than 1.6 points and is also considered a positive study on treating depression in CHF. Huffman *et al.*<sup>8</sup> reported significant improvements of a collaborative care management intervention in patients with CHF of 2.05 points in the MOSAIC trial.<sup>8</sup>

There are several aspects of the specific telemedical intervention used in TIM-HF that may explain the positive effect on depressive symptoms. First of all, patients were encouraged to perform daily measurements. When patients did not send the vital parameters, they were called the same day by a member of the TMC for further investigation. By this strategy high adherence to telemonitoring was achieved regardless of the level of depression.<sup>26</sup> In addition, another trial observed also higher adherence to medical therapy by using telemedicine.<sup>27</sup> Furthermore, this intervention includes a collaborative care management component, which has been shown to improve depressive symptoms in several previous studies.<sup>8,10,28</sup> A network between general practitioner, cardiologist, TMC and patient was established. Beyond the daily transfer of vital

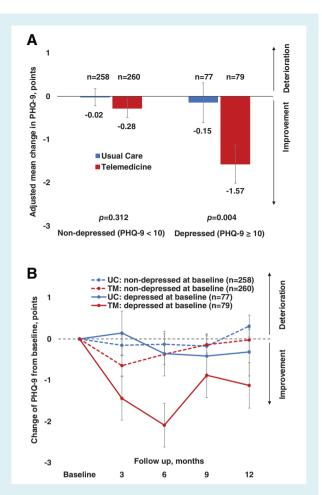


Figure 2 (A) Estimated adjusted mean changes in 9-item Patient Health Questionnaire (PHQ-9) scores from baseline. Mixed model repeated measures, dependent variable: mean change in PHQ-9, adjusted for follow-up, New York Heart Association class, dyspnoea on exertion, medication of statins, sedatives, antidepressants, current living situation, age, number of hospitalizations within the last 12 months and serum creatinine. Missing values were imputed using the multiple imputation method. (B) Mean changes in PHQ-9 score over time. Mixed model repeated measures, autoregressive model, dependent variable: mean change in PHQ-9, triple interaction 'follow-up, depression level at baseline and randomization'; adjusted for follow-up, New York Heart Association class, dyspnoea on exertion, medication of statins, sedatives, antidepressants, current living situation, age, number of hospitalizations within the last 12 months and serum creatinine. Missing values were imputed using the multiple imputation method. Trends were not significantly different.

parameters, there was a monthly structured telephone interview provided by the heart failure nurse of the TMC, which included also questions about the mood of the patient. A unique part of the telemedical intervention in TIM-HF was a 24/7 emergency service provided by physicians of the TMC. A specific consultation with regard to depressive symptoms was not included.

Despite these positive effects on depressive symptoms, patients in the intervention group with depression at baseline showed

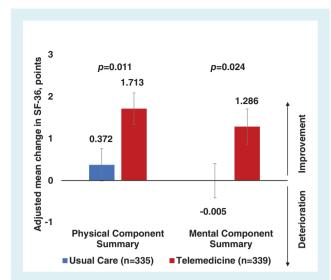


Figure 3 Estimated adjusted mean changes in Short Form-36 (SF-36). Mixed model repeated measures, dependent variables: mean change in SF-36 physical component summary and mental component summary, adjusted for follow-up, New York Heart Association class, dyspnoea on exertion, medication of statins, sedatives, antidepressants, current living situation, age, number of hospitalizations within the last 12 months and serum creatinine. Missing values imputed using the multiple imputation method.

higher mortality and more days lost due to hospitalization and death compared to patients with depressive symptoms in the usual care group.<sup>17</sup> Our analysis explains this discrepancy of positive effects on depression and adverse clinical outcomes. PHQ-9 score was not part of the randomization process. Patients with depressed symptoms in the TM group were 4 years older, had higher serum creatinine levels and 74.7% were in NYHA class III, compared to 55.3% of the UC patients. After adjustment for these variables, differences between groups were not significant anymore.

Nevertheless, in the depressed TM group, the number of missing values was higher due to higher mortality compared to UC. To avoid a survivor bias, we included patients who died by imputation of missing values in the analysis of PHQ-9 and quality of life.

Besides the strengths of the study described above, several limitations should be considered. Regression towards the mean may have influenced the changes from baseline, although it seems unlikely if one considers the results of the UC sub-group in Figure 2B. For treatment group comparisons, regression towards the mean is anyway controlled by randomization. We cannot exclude a selection bias by the physicians neglecting the severe clinically depressed patients of participating in clinical studies. The analysis, despite being pre-defined, has also the caveats of a retrospective view. In the mixed model repeated measures procedure, data were assumed to be missing at random. A selection bias with regard to depression cannot be excluded with regard to missing questionnaires at different time points. We tried to address this problem by imputation of missing values by use of the multiple imputation method. Also the PHQ-9 itself - although validated for patients with CHF<sup>18</sup> — and especially its cut-off of 10 points

for clinical depression as a screening tool for CHF patients in telemedical studies can be discussed. For example, the PHQ-9 contains two items which are not only typical for depression but also symptoms in CHF: 'feeling tired or having little energy' and 'significant weight change or change in appetite'. In some studies investigators deleted these items to minimize bias. On the other hand, patients tend to misinterpret the item considering trouble staying asleep asking for nycturia. Therefore, patients may present higher levels of depressiveness in PHQ-9 compared to their actual clinical status. Thus, the cut-off of 10 points may need re-assessment when used to select patients profiting from a telemedical intervention. The SF-36 represents not a disease specific tool to evaluate quality of life. Therefore, it did not include questions on specific CHF symptoms. The minimal clinically important difference in SF-36 is described with five points.<sup>29</sup> In our analysis the estimated mean change difference between groups in PCS is 1.34 points (P = 0.011) and in MCS 1.29 points (P = 0.024). Though statistically significant, the clinical relevance is doubtful.

In summary, the study shows for the first time that telemedicine treatment has no negative impact on depressive symptoms in patients with CHF with or without depressive symptoms. The analysis provides evidence that in patients with CHF and clinically relevant depressiveness, telemedical care is able to improve depressive symptoms. Patients receiving telemedical care reported significantly better quality of life compared to the UC group, though of uncertain clinical relevance. As a consequence telemedical care can be offered to patients with CHF and moderate depression.

## **Supplementary Information**

Additional supporting information may be found online in the Supporting Information section at the end of the article.

#### Acknowledgements

Open access funding enabled and organized by Projekt DEAL.

### Funding

The technology development as well as the clinical trial was funded in a public-private partnership through a research grant of the German Federal Ministry of Economics and Technology (01MG531) and by the following companies: Robert Bosch Healthcare GmbH, Waiblingen, Germany; InterComponentWare AG, Walldorf, Germany; and Aipermon GmbH & Co KG, Munich, Germany.

**Conflict of interest:** A.S. has worked as consultant for a + r Berlin, Boehringer Ingelheim, Dr. Wilmar Schwabe and Takeda. S.D.A. reports receiving fees from Abbott, Bayer, Boehringer Ingelheim, Cardiac Dimension, Impulse Dynamics, Novartis, Servier, and Vifor Pharma, and grant support from Abbott Vascular and Vifor Pharma. F.K. reports receiving fees from Novartis, Abbott, Boston Scientific, Sanofi-Aventis Deutschland GmbH, Linde/Saúde, Amgen GmbH, and Roche Pharma AG. U.L. has received honoraria for lectures from Bayer, Boehringer Ingelheim, Novartis and Servier. All other authors have nothing to disclose.

#### References

- Rutledge T, Reis VA, Linke SE, Greenberg BH, Mills PJ. Depression in heart failure. J Am Coll Cardiol 2006;48:1527–1537.
- Sokoreli I, Pauws SC, Steyerberg EW, de Vries GJ, Riistama JM, Tesanovic A, Kazmi S, Pellicori P, Cleland JG, Clark AL. Prognostic value of psychosocial factors for first and recurrent hospitalizations and mortality in heart failure patients: insights from the OPERA-HF study. Eur J Heart Fail 2018;20:689–696.
- 3. Ponikowski P, Voors AA, Anker SD, Bueno H, Cleland JG, Coats AJ, Falk V, González-Juanatey JR, Harjola VP, Jankowska EA, Jessup M, Linde C, Nihoy-annopoulos P, Parissis JT, Pieske B, Riley JP, Rosano GM, Ruilope LM, Ruschitzka F, Rutten FH, van der Meer P. 2016 ESC guidelines for the diagnosis and treatment of acute and chronic heart failure: the Task Force for the diagnosis and treatment of acute and chronic heart failure of the European Society of Cardiology (ESC). Developed with the special contribution of the Heart Failure Association (HFA) of the ESC. Eur J Heart Fail 2016;18:891–975.
- 4. Angermann CE, Gelbrich G, Störk S, Gunold H, Edelmann F, Wachter R, Schunkert H, Graf T, Kindermann I, Haass M, Blankenberg S, Pankuweit S, Prettin C, Gottwik M, Böhm M, Faller H, Deckert J, Ertl G; MOOD-HF Study Investigators and Committee Members. Effect of escitalopram on all-cause mortality and hospitalization in patients with heart failure and depression: the MOOD-HF randomized clinical trial. JAMA 2016;315:2683–2693.
- O'Connor CM, Jiang W, Kuchibhatla M, Silva SG, Cuffe MS, Callwood DD, Zakhary B, Stough WG, Arias RM, Rivelli SK, Krishnan R; SADHART-CHF Investigators. Safety and efficacy of sertraline for depression in patients with heart failure: results of the SADHART-CHF (Sertraline Against Depression and Heart Disease in Chronic Heart Failure) trial. J Am Coll Cardiol 2010;56:692–699.
- Freedland KE, Carney RM, Rich MW, Steinmeyer BC, Rubin EH. Cognitive behavior therapy for depression and self-care in heart failure patients: a randomized clinical trial. JAMA Intern Med 2015;1773–1782.
- Brouwers C, Christensen SB, Damen NL, Denollet J, Torp-Pedersen C, Gislason GH, Pedersen SS. Antidepressant use and risk for mortality in 121,252 heart failure patients with or without a diagnosis of clinical depression. Int J Cardiol 2016;203:867–873.
- Huffman JC, Mastromauro CA, Beach SR, Celano CM, DuBois CM, Healy BC, Suarez L, Rollman BL, Januzzi JL. Collaborative care for depression and anxiety disorders in patients with recent cardiac events: the Management of Sadness and Anxiety in Cardiology (MOSAIC) randomized clinical trial. JAMA Intern Med 2014;174:927–935.
- Blumenthal JA, Babyak MA, O'Connor C, Keteyian S, Landzberg J, Howlett J, Kraus W, Gottlieb S, Blackburn G, Swank A, Whellan DJ. Effects of exercise training on depressive symptoms in patients with chronic heart failure: the HF-ACTION randomized trial. *JAMA* 2012;308:465–474.
- Bekelman DB, Allen LA, McBryde CF, Hattler B, Fairclough DL, Havranek EP, Turvey C, Meek PM. Effect of a collaborative care intervention vs usual care on health status of patients with chronic heart failure: the CASA randomized clinical trial. JAMA Intern Med 2018;178:511–519.
- Johansson P, Westas M, Andersson G, Alehagen U, Broström A, Jaarsma T, Mourad G, Lundgren J. An internet-based cognitive behavioral therapy program adapted to patients with cardiovascular disease and depression: randomized controlled trial. *JMIR Ment Health* 2019;6:e14648.
- 12. Ammenwerth E, Modre-Osprian R, Fetz B, Gstrein S, Krestan S, Dörler J, Kastner P, Welte S, Rissbacher C, Pölzl G. HerzMobil, an integrated and collaborative telemonitoring-based disease management program for patients with heart failure: a feasibility study paving the way to routine care. *JMIR Cardio* 2018;2:e11.
- 13. Koehler F, Koehler K, Deckwart O, Prescher S, Wegscheider K, Kirwan BA, Winkler S, Vettorazzi E, Bruch L, Oeff M, Zugck C, Doerr G, Naegele H, Störk S, Butter C, Sechtem U, Angermann C, Gola G, Prondzinsky R, Edelmann F, Spethmann S, Schellong SM, Schulze PC, Bauersachs J, Wellge B, Schoebel C, Tajsic M, Dreger H, Anker SD, Stangl K. Efficacy of telemedical interventional management in patients with heart failure (TIM-HF2): a randomised, controlled, parallel-group, unmasked trial. *Lancet* 2018;**392**:1047–1057.
- Kroenke K, Spitzer RL, Williams JB. The PHQ-9: validity of a brief depression severity measure. J Gen Intern Med 2001;16:606-613.
- Koehler F, Winkler S, Schieber M, Sechtem U, Stangl K, Böhm M, Boll H, Baumann G, Honold M, Koehler K, Gelbrich G, Kirwan BA, Anker SD. Impact of remote telemedical management on mortality and hospitalizations in ambulatory patients with chronic heart failure. *Circulation* 2011;123:1873–1880.
- American Psychiatric Association. Diagnostic and Statistical Manual of Mental Disorders, 4th ed. Washington, DC: American Psychiatric Association; 1994.
- Koehler F, Winkler S, Schieber M, Sechtem U, Stangl K, Böhm M, de Brouwer S, Perrin E, Baumann G, Gelbrich G, Boll H, Honold M, Koehler K, Kirwan BA, Anker SD. Telemedicine in heart failure: pre-specified and exploratory subgroup analyses from the TIM-HF trial. Int J Cardiol 2012;161:143–150.

- Bhatt KN, Kalogeropoulos AP, Dunbar SB, Butler J, Georgiopoulou VV. Depression in heart failure: can PHQ-9 help? Int J Cardiol 2016;221:246–250.
- Ware JE Jr. SF-36 Health Survey. The Use of Psychological Testing for Treatment Planning and Outcomes Assessment, 2nd ed. Mahwah, NJ: Lawrence Erlbaum Associates Publishers; 1999. pp 1227–1246.
- White IR, Royston P, Wood AM. Multiple imputation using chained equations: issues and guidance for practice. Stat Med 2011;30:377-399.
- Cohen HW, Gibson G, Alderman MH. Excess risk of myocardial infarction in patients treated with antidepressant medications: association with use of tricyclic agents. Am J Med 2000;108:2–8.
- Tu RH, Zeng ZY, Zhong GQ, Wu WF, Lu YJ, Bo ZD, He Y, Huang WQ, Yao LM. Effects of exercise training on depression in patients with heart failure: a systematic review and meta-analysis of randomized controlled trials. *Eur J Heart Fail* 2014;16:749-757.
- Angermann CE, Ertl G. Depression, anxiety, and cognitive impairment: comorbid mental health disorders in heart failure. *Curr Heart Fail Rep* 2018;15:398–410.
- Gathright EC, Dolansky MA, Gunstad J, Redle JD, Josephson RA, Moore SM, Hughes JW. The impact of medication nonadherence on the relationship between mortality risk and depression in heart failure. *Health Psychol* 2017;36:839–847.

- Löwe B, Unützer J, Callahan CM, Perkins AJ, Kroenke K. Monitoring depression treatment outcomes with the patient health questionnaire-9. *Med Care* 2004;42:1194–1201.
- Prescher S, Deckwart O, Koehler K, Lücke S, Schieber M, Wellge B, Winkler S, Baumann G, Koehler F. Will telemonitoring be adopted by patients with chronic heart failure? *Dtsch Med Wochenschr* 2014;139:829–834.
- Prescher S, Deckwart O, Winkler S, Koehler K, Honold M, Koehler F. Telemedical care: feasibility and perception of the patients and physicians: a survey-based acceptance analysis of the Telemedical Interventional Monitoring in Heart Failure (TIM-HF) trial. *Eur J Prev Cardiol* 2013;**20**:18–24.
- Angermann CE, Störk S, Gelbrich G, Faller H, Jahns R, Frantz S, Loeffler M, Ertl G; Competence Network Heart Failure. Mode of action and effects of standardized collaborative disease management on mortality and morbidity in patients with systolic heart failure: the Interdisciplinary Network for Heart Failure (INH) study. *Circ Heart Fail* 2012;5:25–35.
- Wyrwich KW, Tierney WM, Babu AN, Kroenke K, Wolinsky FD. A comparison of clinically important differences in health-related quality of life for patients with chronic lung disease, asthma, or heart disease. *Health Serv Res* 2005;40: 577–591.