RESEARCH ARTICLE

Open Access



Cost-effectiveness analysis of left atrial appendage occlusion compared with pharmacological strategies for stroke prevention in atrial fibrillation

Vivian Wing-Yan Lee^{1*}, Ronald Bing-Ching Tsai¹, Ines Hang-Iao Chow¹, Bryan Ping-Yen Yan², Mehmet Gungor Kaya³, Jai-Wun Park⁴ and Yat-Yin Lam²

Abstract

Background: Transcatheter left atrial appendage occlusion (LAAO) is a promising therapy for stroke prophylaxis in non-valvular atrial fibrillation (NVAF) but its cost-effectiveness remains understudied. This study evaluated the cost-effectiveness of LAAO for stroke prophylaxis in NVAF.

Methods: A Markov decision analytic model was used to compare the cost-effectiveness of LAAO with 7 pharmacological strategies: aspirin alone, clopidogrel plus aspirin, warfarin, dabigatran 110 mg, dabigatran 150 mg, apixaban, and rivaroxaban. Outcome measures included quality-adjusted life years (QALYs), lifetime costs and incremental cost-effectiveness ratios (ICERs). Base-case data were derived from ACTIVE, RE-LY, ARISTOTLE, ROCKET-AF, PROTECT-AF and PREVAIL trials. One-way sensitivity analysis varied by CHADS₂ score, HAS-BLED score, time horizons, and LAAO costs; and probabilistic sensitivity analysis using 10,000 Monte Carlo simulations was conducted to assess parameter uncertainty.

Results: LAAO was considered cost-effective compared with aspirin, clopidogrel plus aspirin, and warfarin, with ICER of US\$5,115, \$2,447, and \$6,298 per QALY gained, respectively. LAAO was dominant (i.e. less costly but more effective) compared to other strategies. Sensitivity analysis demonstrated favorable ICERs of LAAO against other strategies in varied CHADS₂ score, HAS-BLED score, time horizons (5 to 15 years) and LAAO costs. LAAO was cost-effective in 86.24 % of 10,000 simulations using a threshold of US\$50,000/QALY.

Conclusions: Transcatheter LAAO is cost-effective for prevention of stroke in NVAF compared with 7 pharmacological strategies.

Condensed abstract: The transcatheter left atrial appendage occlusion (LAAO) is considered cost-effective against the standard 7 oral pharmacological strategies including acetylsalicylic acid (ASA) alone, clopidogrel plus ASA, warfarin, dabigatran 110 mg, dabigatran 150 mg, apixaban, and rivaroxaban for stroke prophylaxis in non-valvular atrial fibrillation management.

Keywords: Atrial fibrillation, Cost-effectiveness, Left atrial appendage occlusion, Stroke prevention

Abbreviations: AF, Atrial fibrillation; ASA, Acetylsalicyclic acid; ICERs, Incremental cost-effectiveness ratios; ICH, Intracranial hemorrhage; LAA, Left atrial appendage; LAAO, Left atrial appendage occlusion; NOACs, Novel oral anticoagulants; NVAF, Non-valvular atrial fibrillation; QALYs, Quality-adjusted life years; TEE, Transesophageal echocardiography; TIA, Transient ischemic attack

¹School of Pharmacy, Faculty of Medicine, The Chinese University of Hong Kong, 8th Floor, Lo Kwee-Seong Integrated Biomedical Sciences Building, Area 39, Shatin, Hong Kong

Full list of author information is available at the end of the article



© 2016 The Author(s). **Open Access** This article is distributed under the terms of the Creative Commons Attribution 4.0 International License (http://creativecommons.org/licenses/by/4.0/), which permits unrestricted use, distribution, and reproduction in any medium, provided you give appropriate credit to the original author(s) and the source, provide a link to the Creative Commons license, and indicate if changes were made. The Creative Commons Public Domain Dedication waiver (http://creativecommons.org/publicdomain/zero/1.0/) applies to the data made available in this article, unless otherwise stated.

^{*} Correspondence: vivianlee@cuhk.edu.hk

Background

Atrial fibrillation (AF) is associated with 4-5 fold increase risk for thromboembolic stroke [1]. Oral anticoagulation therapy with warfarin is the standard therapy for stroke prevention, but is difficult to maintain within the narrow therapeutic range and is under-prescribed in clinical practice. Potential alternatives to warfarin include anti-platelet therapy [2], novel oral anticoagulants (NOACs) such as direct thrombin or factor Xa inhibitors [3, 4] and exclusion of the left atrial appendage (LAA) as a major embolic source [5, 6]. The randomizedcontrolled WATCHMAN Left Atrial Appendage System for Embolic Protection in Patients with Atrial Fibrillation (PROTECT-AF) trial [5] demonstrated that device occlusion of the LAA orifice by the WATCHMAN device (Boston Scientific, Natick, MA, USA) was noninferior to warfarin for the prevention of thromboembolic events in NVAF patients. The cost of this device ranges from US\$5,770 to US\$10,000 depending on the country.

According to recent published economic evaluation studies of LAA compared with warfarin or NOACs, the results indicated that LAA was a cost-effective alternative for stroke prevention in AF patients [7, 8]. However, comprehensive comparison with LAA and each oral anticoagulant should be evaluated to demonstrate significant outcomes. This study estimated the lifetime cost-effectiveness of transcatheter left atrial appendage occlusion (LAAO) for stroke prophylaxis in a hypothetical cohort of 65-year-old patients with non-valvular AF as compared to other pharmacological strategies.

Methods

Decision analytical model

A Markov decision analytic model was used to perform a cost-effectiveness analysis from a US healthcare provider perspective expressed in US dollars. The model was developed using TreeAge Pro Suite 2014 software (TreeAge Software, Inc., Williamstown, MA) for evaluating the long-term costs and effectiveness of treatment strategies for stroke prevention. Outcome measures included quality-adjusted life years (QALYs), lifetime costs and incremental cost-effectiveness ratios (ICERs). All costs and QALYs were discounted at an annual rate of 3 %. The ICERs of < US\$50,000 per QALY was considered cost-effective [9].

Model

The model of patients wth AF for stroke prevention was adapted from literature and cardiology consultation [8, 10]. A cohort of 65-year-old patients with non-valvular AF without contraindication to anti-thrombotic therapies was simulated moving between different health states in each Markov cycle of 1 year. The time horizon was lifetime (85 years old). Health states in the model included patient in AF without event, with event before, ischemic stroke (no residual, mild moderate to severe, fatal), transient ischemic attack (TIA), hemorrhage [minor, major, intracranial hemorrhage (ICH), fatal], myocardial infarction (MI), death from vascular cause, and death from all causes. Seven different pharmacological strategies for stroke prevention including acetylsalicyclic acid (ASA) alone (75 to 100 mg), clopidogrel (75 mg) plus ASA, warfarin, dabigatran 110 mg, dabigatran 150 mg, apixaban (5 mg) and rivaroxaban (20 mg) were compared with LAAO. After LAAO, we assumed patients were treated with warfarin for 45 days followed by clopidogrel plus ASA for 180 days, and then lifelong ASA in our study model as in the WATCHMAN trial. There are studies such as the ASA Plavix Feasibility Study with Watchman Left Atrial Appendage Closure Technology (ASAP) study, which used antiplatelet therapy alone after LAAO [5, 11, 12].

Model parameters

Base-case values for analytic model were derived from published randomized studies including Atrial Fibrillation Clopidogrel Trial with Irbesartan for Prevention of Vascular Events (ACTIVE), Randomized Evaluation of Long-Term Anticoagulation Therapy (RE-LY), Apixaban for Reduction in Stroke and Other Throm-boembolic Events in Atrial Fibrillation (ARISTOTLE), Rivaroxaban Once Daily Oral Direct Factor Xa Inhibition Compared with Vitamin K Antagonism for Prevention of Stroke and Embolism Trial in Atrial Fibrillation (ROCKET-AF), Watchman Left Atrial Appendage System for Embolic Protection in Patients With Atrial Fibrillation (PROTECT-AF), and Prospective Randomized Evaluation of the WATCH-MAN LAA Closure Device In Patients with Atrial Fibrillation Versus Long Term Warfarin Therapy (PREVAIL) trials [2-5, 13, 14]. Table 1 summarized the clinical inputs and data sources used in the base-case analysis. Warfarin event rates were pooled warfarin events from RE-LY, ROCKET-AF, and ARISTOTLE trails [3, 4, 13].

Ischemic stroke

The annual ischemic stroke rates were $2 \cdot 8 \%$, $1 \cdot 9 \%$, $1 \cdot 21 \%$, $1 \cdot 34 \%$, $0 \cdot 92 \%$, $0 \cdot 97 \%$, $1 \cdot 34 \%$ and $0 \cdot 84 \%$ for ASA alone, clopidogrel plus ASA, warfarin, dabigatran 110 mg, dabigatran 150 mg, apixaban, rivaroxaban, and LAA occlusion, respectively [2–4, 13, 15–18]. Additionally, TIA accounted for 28 % [15, 17] of all neurological ischemic events in this model. The annual ischemic stroke rate of LAA occlusion was pooled by PROTECT-AF and PREVAIL trails [5, 14]. Proportion of 4 sub-classifications of ischemic stroke (no residual, mild, moderate to severe, fatal) varied according to therapy [15, 17].

Table 1 Clinical inputs for base-case value and ranges in decision analytic model

ariable	Base-Case	Range		References
troke				
Annual rate of ischemic stroke, %				
Aspirin alone	2 · 80	2 · 80	4 · 50	[2, 18]
Clopidogrel plus aspirin	1 · 90	1.69	2.11	[2]
Warfarin	1 · 21	1.05	1 · 42	[3, 4, 13]
Dabigatran, 110 mg	1 · 34	1.31	1.55	[3, 15]
Dabigatran, 150 mg	0 · 92	0.75	1.09	[3, 15]
Apixaban	0 · 97	0.78	1.19	[13, 16]
Rivaroxaban	1 · 34	1.07	1.66	[4, 16]
LAA	0 · 84	0 · 40	1 · 10	[5, 14]
lschemic stroke with clopidogrel plus aspirin or aspirin alone, %				
Fatal (within 30 days)	17.90	10.10	17.90	[17]
Moderate to severe neurologic sequelae	30.00	30.00	41.70	[17]
Mild neurologic sequelae	41.00	34 · 80	41.00	[17]
No residual neurologic sequelae	11.00	11.00	13.30	[17]
lschemic stroke with warfarin, dabigatran, apixaban, rivaroxaban or LAA, %				
Fatal (within 30 days)	8 · 20	5 · 50	10.90	[15, 17]
Moderate to severe neurologic sequelae	40 · 20	35 · 30	45·10	[15, 17]
Mild neurologic sequelae	42.50	37.60	47.40	[15, 17]
No residual neurologic sequelae	9.10	6 · 20	12.00	[15, 17]
Annual rate of TIA, %	28.00	25.00	33.00	[15, 17]
lemorrhage				
Annual rate of minor hemorrhage, %				
Aspirin alone	1 · 40	1 · 27	1.53	[2]
Clopidogrel plus aspirin	3 · 50	2 · 58	4 · 42	[2]
Warfarin	18.63	11 · 40	25 · 80	[3, 4, 13]
Dabigatran, 110 mg	13.20	12.60	13.80	[3, 19]
Dabigatran, 150 mg	14.80	14 · 20	15 · 50	[3, 19]
Apixaban	18.10	17.54	19.35	[13]
Rivaroxaban	11.80	10 · 94	12.88	[4]
LAA (45 days warfarin followed by 180 days clopidogrel and aspirin then lifetime aspirin after LAA)	4 · 28	3 · 70	4 · 86	Assumption
LAA (lifetime aspirin after LAA)	1 · 40	1 · 27	1.53	Assumption
Annual rate of major hemorrhage, %				
Aspirin alone	1.00	0.68	1.32	[2]
Clopidogrel plus aspirin	1 · 50	1 · 35	1.65	[2]
Warfarin	3 · 32	3.09	3 · 57	[3, 4, 13]
Dabigatran, 110 mg	2.87	2.50	3.32	[3, 19]
Dabigatran, 150 mg	3 · 32	2.89	3.82	[3, 19]
Apixaban	2.13	1.85	2 · 47	[13]
Rivaroxaban	3 · 60	3.06	4.08	[4]
LAA (45 days warfarin followed by 180 days clopidogrel and aspirin then lifetime aspirin after LAA)	1 · 54	1 · 30	1.77	Assumption
LAA (lifetime aspirin after LAA)	1.00	0.68	1.32	Assumption

Table 1 Clinical inputs for base-case value and ranges in decision analytic model (Continued)

		()		
Annual rate of ICH, %				
Aspirin alone	0 · 20	0.19	0.21	[2]
Clopidogrel plus aspirin	0 · 40	0 · 24	0.59	[2]
Warfarin	0.75	0.70	0 · 80	[3, 4, 13]
Dabigatran, 110 mg	0.23	0 · 14	0.32	[3, 15]
Dabigatran, 150 mg	0.30	0 · 20	0 · 40	[3, 15]
Apixaban	0.33	0 · 24	0 · 46	[13]
Rivaroxaban	0.50	0.33	0.65	[4]
LAA (45 days warfarin followed by 180 days clopidogrel and aspirin then lifetime aspirin after LAA)	0.37	0 · 27	0 · 47	Assumption
LAA (lifetime aspirin after LAA)	0 · 20	0.19	0.21	Assumption
Annual rate of major hemorrhage as fatal, %				
Aspirin alone	0 · 20	0 · 14	0 · 26	[2]
Clopidogrel plus aspirin	0.30	0.19	0.51	[2]
Warfarin	0 · 90	0 · 50	1 · 80	[3, 4, 13]
Dabigatran, 110 mg	1 · 22	1.08	1 · 36	[3]
Dabigatran, 150 mg	1 · 45	1.33	1 · 56	[3]
Apixaban	0.37	0 · 30	0 · 42	[13]
Rivaroxaban	0 · 20	0.16	0 · 40	[4]
LAA (45 days warfarin followed by 180 days clopidogrel and aspirin then lifetime aspirin after LAA)	0 · 45	0.38	0.51	Assumption
LAA (lifetime aspirin after LAA)	0 · 20	0 · 14	0 · 26	Assumption
lyocardial infarction				
Annual rate of MI, %				
Aspirin alone	0 · 90	0.77	1.03	[2]
Clopidogrel plus aspirin	0.70	0.53	0 · 93	[2]
Warfarin	0.78	0.61	1.12	[3, 4, 13]
Dabigatran, 110 mg	0.82	0.61	1 · 12	[3, 19]
Dabigatran, 150 mg	0.81	0.60	1.09	[3, 19]
Apixaban	0.53	0 · 40	0.71	[13]
Rivaroxaban	0.91	0.71	1.19	[4]
LAA (45 days warfarin followed by 180 days clopidogrel and aspirin then lifetime aspirin after LAA)	0.76	0.57	1 · 00	Assumption
LAA (lifetime aspirin after LAA)	0 · 90	0.77	1.03	Assumption
ericardial Effusions, %				
Rate of Pericardial effusions				
LAA (within 7 days)	2.07	1 · 50	2 · 40	[5, 14]
Success implantation, %				
Rate of LAA device implanted after discontinuing warfarin	0.868	0.8342	0.9018	[18]
ospitalization				
Annual rate of Hospitalization, %				
Warfarin	20.80	15.5	26 · 10	[3]
Dabigatran, 110 mg	19.40	13.49	25 · 32	[3]
Dabigatran, 150 mg	20 · 20	19.94	20.46	[3]
Apixaban	20.80	15.50	26 · 10	Assumed equal to Wafa
Rivaroxaban	20.80	15 · 50	26 · 10	Assumed equal to Wafa

Table 1 Clinical inputs for base-case value and ranges in decision analytic model (Continued)

	/	,		
LAA	1 · 08	0.00	5 · 00	[5]
Relative Risk of Hospitalization, %				
Warfarin vs. aspirin	1 · 22	0.64	2 · 36	[20]
Warfarin vs. clopidogrel plus aspirin	1 · 22	0.64	2 · 36	Assumed equal to Aspirin
Death				
Death from vascular cause, %				
Aspirin alone	4 · 70	4 · 48	4 · 92	[2]
Clopidogrel plus aspirin	4 · 70	4 · 18	5 · 26	[2]
Warfarin	2 · 10	1.71	2.69	[3, 4, 13]
Dabigatran, 110 mg	2 · 43	2 · 23	2.63	[3]
Dabigatran, 150 mg	2 · 28	2.03	2 · 53	[3]
Apixaban	1 · 80	1 · 54	2 · 10	[13]
All-cause mortality, %				
Aspirin alone	6 · 60	5.53	7.67	[2]
Clopidogrel plus aspirin	6 · 40	5.87	7.13	[2]
Warfarin	2 · 89	0.50	4.13	[3]
Dabigatran, 110 mg	3 · 75	3.51	3 · 99	[3]
Dabigatran, 150 mg	3 · 64	3 · 28	4 · 00	[3]
Apixaban	3 · 52	3 · 15	3 · 90	[13]
Rivaroxaban	4.50	4.01	4.99	[4]
LAA	3.20	1.56	4.84	[21]

Hemorrhage

Hemorrhages were classified into 4 categories: minor, major, ICH and fatal (Table 1). The annual rates of ICH were 0.2 %, 0.4 %, 0.75 %, 0.23 %, 0.3 %, 0.33 %, and 0.5 % for ASA alone, clopidogrel plus ASA, warfarin, dabigatran 110 mg, dabigatran 150 mg, apixaban, and rivaroxaban, respectively [2-4, 13, 15]. The rate of ICH after LAAO was 0.37 % for the first year and 0.2 % for the second year onwards. A pro-rata method was used to estimate the event rates for LAAO based on patients' duration of taking ASA, clopidogrel plus ASA, or warfarin therapy (Table 1). We assumed the bleeding rate in the first year after LAAO was lower than warfarin or clopidogrel plus ASA since patients were treated with warfarin for only 45 days followed by clopidogrel plus ASA for 180 days. Bleeding rate from the second year onwards was assumed to be the same as ASA alone [5, 12].

Myocardial infarction

The annual rates of MI was 0.9% for ASA, 0.7% for clopidogrel plus ASA, 0.78% for warfarin, 0.82% for dabigatran 110 mg, 0.81% for dabigatran 150 mg, 0.53% for apixaban, and 0.91% for rivaroxaban [2–4, 13, 19]. We assumed the rate of MI in the first year after LAAO was lower than warfarin or clopidogrel plus ASA since patients were treated with warfarin for only 45 days followed by clopidogrel plus ASA for 180 days. The rate of MI from the

second year onwards was assumed to be the same as ASA alone [5, 12].

Pericardial effusions

The rate of serious pericardial effusions was $2 \cdot 07$ % for patients who received LAAO within 7 days based on the PROTECT-AF and PREVAIL studies [5, 14].

Success rate of LAA occlusion

LAAO success was defined when anticoagulation could be discontinued after implantation of LAAO device. According to published data, the success rate of LAAO was 86.8 % and others were under warfarin therapy in the LAAO strategy [18].

Hospitalization

The rates of hospitalization may be occurred after patients with moderate to severe stroke or pericardial effusions which were obtained from the RE-LY [3], PRO-TECT-AF [5], and the Birmingham Atrial Fibrillation Treatment of the Aged (BAFTA) trial [20]. The hospitalization rates for warfarin, dabigatran 110 mg, dabigatran 150 mg, and LAAO device were 20.8 %, 20.2 %, 19.4 %, and 1.08 %, respectively. The rates of apixaban and rivaroxaban were assumed to be the same as warfarin (Table 1).

Table 2 Health utilities and	costs for base-case value and	l ranges in decision analytic model
	costs for base case value and	runges in decision unarytic model

Variable	Base-Case	Range		References
Quality of life				
Mean utility score				
Aspirin alone	0 · 998	0 · 994	1.0	[10]
Clopidogrel plus aspirin	0 · 998	0 · 994	1.0	Assumed equal to Aspirin
Warfarin	0 · 987	0.953	1.0	[10]
Dabigatran	0 · 994	0.975	1.0	[17, 19]
Apixaban	0 · 994	0.975	1.0	Assumed equal to Dabigatrar
Rivaroxaban	0 · 994	0.975	1.0	Assumed equal to Dabigatrar
LAA	0 · 998	0 · 994	1.0	Assumed equal to Aspirin
Stroke				
Mild neurologic sequelae	0.75	0.75	1.0	[10]
Moderate to severe neurologic				
sequelae	0.39	0.39	1.0	[10]
Myocardial infarction	0 · 84	0.84	1.0	[23]
Hemorrhage				
Minor hemorrhage	0.8	0.5	0.99	[15–17, 24]
Major hemorrhage	0.8	0.5	0.99	[15–17, 24]
Cost, US\$				
Annual cost of medication or device				
Aspirin alone	10.0	5.0	15.0	[10]
Clopidogrel plus aspirin	1,857 · 0	365 · 0	2,785.5	[10]
Warfarin	180.0	60 · 0	270.0	[10]
Dabigatran	3,240 · 0	2,500 · 0	4,860	[10]
Apixaban	3,920 · 1	1960 · 1	5,880 · 2	[25]
Rivaroxaban	2,660 · 9	1,330 · 4	3,991 · 3	[25]
LAA	22,500	20,384	24,614	[26], Assumption
Cost of INR + minimal established patient visit	26.0	10.0	39.0	[10]
Short term cost of neurological event				
Moderate to severe ischemic neurological event	14,680 · 0	6,000 · 0	25,000 · 0	[10]
Minor ischemic neurological event	9,200 · 0	3,500 · 0	15,000 · 0	[10]
TIA	7,500 · 0	3,000 · 0	12,000 · 0	[10]
ICH	38,500 · 0	15,000 · 0	60,000 · 0	[10]
Long term cost of neurological event				
Moderate to severe ischemic neurological event	5,400 · 0	2,000 · 0	8,000 · 0	[10]
Minor ischemic neurological event	2,470 · 0	1,000 · 0	4,000v0	[10]
TIA	5,700 · 0	2,000 · 0	9,000 · 0	[10]
ICH	7,200 · 0	3,000 · 0	12,000 · 0	[10]
Other costs, US\$				[10]
Transesophageal echocardiogram	334.0	167.0	501.0	[27]
Major bleeding without residua	4,400 · 0	1,500 · 0	6,000 · 0	[10]
Minor bleeding	69.0	34.5	200 · 0	[10]

Table 2 Health utilities and costs for base-case value and ranges in decision analytic model (Continued)

				· /
Cost of non-stroke, non-hemorrhage death	10,000 · 0	5,000 · 0	20,000 · 0	[10]
MI	17,000 · 0	5,000 · 0	50,000 · 0	[10]
Hospitalization for stroke	80,964 · 0	40,482 · 0	121,446 · 0	Assumption
Hospitalization for pericardial effusions	73,770 · 0	36,885 · 0	110,655 · 0	Assumption

Death

The rates of cardiovascular and all-cause mortality for ASA alone, clopidogrel plus ASA, warfarin, dabigatran 110 mg, dabigatran 150 mg and apixaban were $4 \cdot 7$ % and $6 \cdot 6$ %, $4 \cdot 7$ % and $6 \cdot 4$ %, $2 \cdot 1$ % and $2 \cdot 89$ %, $2 \cdot 43$ % and $3 \cdot 75$ %, $2 \cdot 28$ % and $3 \cdot 64$ %, $1 \cdot 8$ % and $3 \cdot 52$ %, respectively [2–4, 13]. The all-cause mortality rates of rivaroxaban and LAAO were 4.5 % and 3.2 % input the model [4, 21].

Quality of life

Health utilities were obtained from published data (Table 2). The mean utility score was 0.998 for ASA, 0.987 for warfarin [10]. The utility score for dabigatran of 0.994 was based on estimation of previous studies for another direct thrombin inhibitor, ximelagatran [15, 17, 22]. The utility score for dual anti-platelet therapy with clopidogrel plus ASA, and LAAO were assumed to be the same as ASA; otherwise, the utility score for apixaban and rivaroxaban were assumed to be the same as dabigatran in this study.

The mean utility score was 0.75 for mild stroke, 0.39 for moderate to severe stroke [10]. The utility score of MI (0.84) was derived from a nationally representative EQ-5D index scores for a study of chronic conditions in the US [23]. The utility score for minor or major hemorrhage was 0.8 [15–17, 24].

Cost measurement

Direct inpatient and outpatient medical costs were estimated from a healthcare provider perspective (Table 2). The cost data for the base-case and their ranges were based on a two cost-effectiveness studies of stroke prevention in AF patients [10, 25]. These costs included the costs of anti-thrombotic therapy, hemorrhage, neurological ischemia, dyspepsia, or MI. The estimated cost for LAAO procedure was based on the mean charge of US\$14,614 for LAA implantation procedure [26] plus the cost of the LAA occluding device of US\$7,885 (US\$5,770-US\$10,000) that led to the total cost in our analysis as US\$22,500. Transesophageal echocardiography (TEE) was performed at the time of LAA device implantation and at 45 days, thus the cost of TEE was US\$334 [27].

Sensitivity analysis

One-way sensitivity analysis was performed by varying $CHADS_2$ score, HAS-BLED score, time horizons, and different costs of LAA occlusion for all treatment

strategies in this study. The stroke rate for patients with AF was increased by $CHADS_2$ score (0–6), which were assumed to be 0.8 %, 2.2 %, 4.5 %, 8.6 %, 10.9 %, 12.3 % and 13.7 %, respectively [18]. The hemorrhage rates were increased by HAS-BLED score (0-5 score), which were assumed to be $1 \cdot 13$ %, $1 \cdot 02$ %, $1 \cdot 88$ %, $3 \cdot$ 74 %, $8 \cdot 7$ %, and $12 \cdot 5$ %, respectively [8]. Time horizon was varied from 20 to 5, 10, and 15 years to assess shorter-term cost-effectiveness from a start-age of 65 years. Sensitivity analysis was also performed with lower and higher costs of LAAO. One-way sensitivity analysis illustrated with tornado diagram was used to assess parameter uncertainty and estimate which parameters had the greatest impact in the model. The parameter was identified as sensitive when either the range was the widest or the ICER value was greater than a threshold of US\$50,000. The parameters in warfarin and LAAO strategies were pooled from two or more trials (Tables 1 and 2).

Probabilistic sensitivity analysis (PSA) using 10,000 Monte Carlo simulations was conducted to assess parameter uncertainty. The ranges of all parameters were obtained from published studies and calculating formula of 95 % confidence interval (Tables 1 and 2). A beta distribution was used for those parameters between 0 and 1. Cost data were non-negative quantitative data thus applying a gamma distribution.

Results

Base-case analysis

Under base-case conditions, LAAO was considered costeffective compared with the 7 alternative pharmacological stroke prevention strategies for a hypothetical cohort of 65year-old patient with non-valvular AF (Table 3 and Fig. 1). In descending sequence, the total costs of all strategies were apixaban (\$53,315), rivaroxaban (\$51,064), dabigatran 150 mg (\$43,946), dabigatran 110 mg (\$42,712), LAAO (\$37,789), warfarin (\$28,090), clopidogrel plus ASA (\$26,287) and ASA alone (\$12,877), respectively. LAAO was associated with the greatest QALYs (10.99 QALYs), followed by rivaroxaban (9.86 QALYs), warfarin (9.45 QALYs), apixaban (9.40 QALYs), dabigatran 150 mg (9.0 QALYs), dabigatran 110 mg (8.76 QALYs), clopidogrel plus ASA ($6 \cdot 29$ QALYs) and ASA alone ($6 \cdot 12$ QALYs).

The ICER per QALY gained for LAA occlusion compared with ASA alone, clopidogrel plus ASA and warfarin were \$5,115, \$2,447 and \$6,298, respectively.

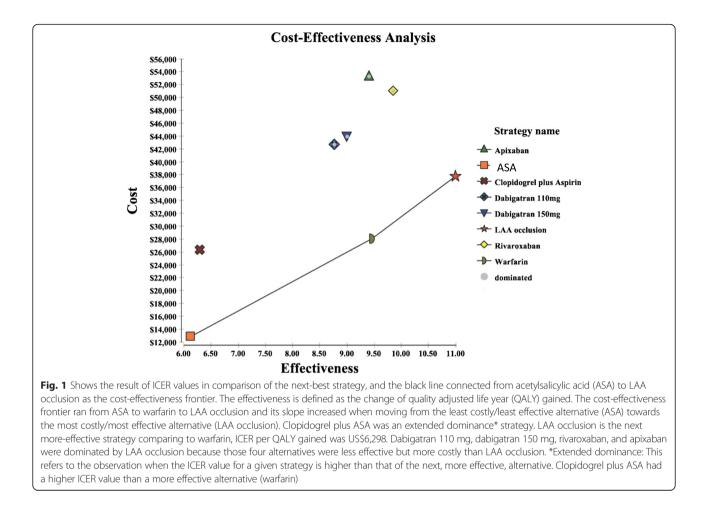
Therapy	Total Discounted Costs, USD	Total Discounted QALYs, Year	Cost per QALY	ICER, vs. Aspirin	ICER, vs. Clopidogrel plus Aspirin	ICER, vs. Warfarin	ICER, vs. LAA Occlusion	ICER, vs. Dabigatran 110 mg	ICER, vs. Dabigatran 150 mg	ICER, vs. Rivaroxaban	ICER, vs. Apixaban	ICER, vs. Next- best strategy
Aspirin	\$12,877	6.12	\$2,104	_	Dominated ^a	Dominated ^a	Dominated ^a	Dominated ^a	Dominated ^a	Dominated ^a	Dominated ^a	_
Clopidogrel plus aspirin	\$26,287	6 · 29	\$4,179	\$78,882	_	Dominated ^a	Dominated ^a	Dominated ^a	Dominated ^a	Dominated ^a	Dominated ^a	Extended dominance
Warfarin	\$28,090	9.45	\$2,972	\$4,568	\$571	—	Dominated ^a	Dominated ^b	Dominated ^b	Dominated ^a	Dominated ^b	\$571
LAA Occlusion	\$37,789	10.99	\$3,438	\$5,115	\$2,447	\$6,298	_	Dominated ^b	Dominated ^b	Dominated ^b	Dominated ^b	\$6,298
Dabigatran 110 mg	\$42,712	8.76	\$4,876	\$11,301	\$6,650	Dominated ^c	Dominated ^c	—	Dominated ^a	Dominated ^a	Dominated ^a	Dominated ^a
Dabigatran 150 mg	\$43,946	9.00	\$4,883	\$10,788	\$6,516	Dominated ^c	Dominated ^c	\$5,142	—	Dominated ^a	Dominated ^a	Dominated ^a
Rivaroxaban	\$51,064	9.86	\$5,179	\$10,210	\$6,940	\$56,034	Dominated ^c	\$7,593	\$8,277	_	Dominated ^a	Dominated ^a
Apixaban	\$53,315	9.40	\$5,672	\$12,329	\$8,691	Dominated ^c	Dominated ^c	\$16,567	\$23,423	Dominated ^c	_	Dominated ^a

Table 3 Lifetime results of total Costs, total QALYs and ICERs for each stroke prevention strategy (start age at 65-year-old patients)

Abbreviations: LAA left atrial appendage, ICER incremental cost-effectiveness ratio, QALY quality-adjusted life year, Extended dominance the alternative has a higher ICER than a more effective comparator

^aLess costly and less effective strategy

^bLess costly but more effective strategy ^cMore costly but less effective strategy



LAAO was dominant (i.e. less costly but more effective) compared to dabigatran 110 mg, dabigatran 150 mg, apixaban, and rivaroxaban.

Sensitivity analysis

Sensitivity analysis demonstrated that LAAO remained cost-effective compared with other strategies when stroke risk was varied from CHADS₂ score 0 to 6 (Table 4). In particular, dabigatran 110 mg, dabigatran 150 mg, apixaban and rivaroxaban were dominated by LAAO. When hemorrhage rate was varied by HAS-BLED score from 0 to 5 for anticoagulant drugs in the simulation model, LAAO remained cost-effective compared with each strategy. Varying the time horizon from 20 to 15, 10 and 5 years did not affect the cost-effectiveness of LAAO against all other treatment strategies except for warfarin (ICER: US\$74,422) with a short 5 years time horizon. In tornado diagram, the results demonstrated the parameters with greatest impact were all-cause mortality of warfarin (-\$32,048-\$12,994) and all-cause mortality of LAAO (\$3,631-\$24,716), respectively (Fig. 2). PSA results demonstrated that the probability of LAAO strategy was the most cost-effective compared with other 7 strategies in 86.24 % of 10,000 Monte Carlo simulations at the threshold of US\$50,000/QALY (Fig. 3).

Discussion

Previous study has demonstrated the cost-effectiveness of LAAO, dabigatran and warfarin in the management of NVAF [28]. This was the first comprehensive analysis to compare the cost-effectiveness between seven pharmacological strategies including newer oral anticoagulants and transcatheter LAA occlusion for stroke prevention in NVAF patients. We demonstrated that LAAO was associated with the highest QALYs gained and the lowest ICER per QALY gained compared to 7 other pharmacological regimens in the prevention of AF-related stroke. Sensitivity analysis also demonstrated that LAAO remained cost-effective compared with all 7 alternative strategies across the spectrum of stroke risks, bleeding risk and time horizon.

Atrial fibrillation is a growing problem in an aging society. It causes >50 000 strokes and \$12 billion in medical expenditure each year in United States. Warfarin used to be the standard of care in preventing stroke but it is difficult to be used conveniently and safely [29].

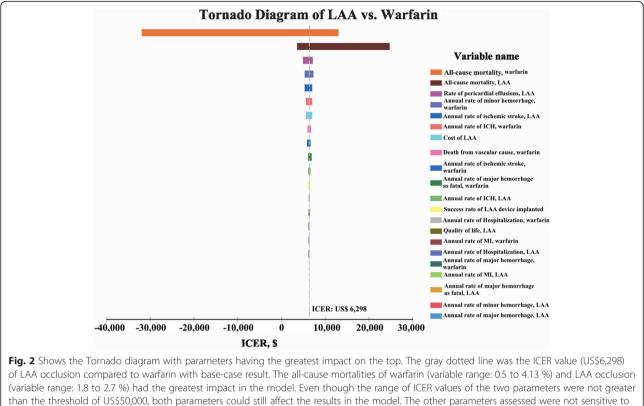
	Aspirin		Clopidogrel + Aspirin		Warfarin		Dabigatran 110 mg		Dabigatran 150 mg		Apixaban		Rivaroxaban		LAAO	
CHADS ₂ Score	Cost	QALY	Cost	QALY	Cost	QALY	Cost	QALY	Cost	QALY	Cost	QALY	Cost	QALY	Cost	QALY
0 (0 · 8 %)	\$10,117	6.36	\$24,998	6 · 42	\$27,027	9.54	\$41,569	8.87	\$43,685	9.02	\$52,949	9.44	\$50,966	9.98	\$37,567	11.01
1 (2 · 2 %)	\$12,073	6.19	\$26,627	6 · 25	\$30,565	9 · 25	\$44,469	8.60	\$46,627	8.75	\$55,868	9.15	\$54,107	9.67	\$40,971	10.65
2 (4 · 5 %)	\$15,048	5.93	\$29,098	5 · 99	\$35,853	8.81	\$48,807	8 · 20	\$51,021	8.34	\$60,207	8.71	\$58,766	9.19	\$46,033	10.11
3 (8 · 6 %)	\$19,710	5.52	\$32,949	5.57	\$43,894	8.11	\$55,412	7.57	\$57,698	7.69	\$66,749	8.01	\$65,765	8.44	\$53,661	9.25
4 (10 · 9 %)	\$22,017	5.31	\$34,846	5 · 36	\$47,753	7 · 76	\$58,587	7 · 25	\$60,899	7.37	\$69,859	7.67	\$69,080	8.07	\$57,288	8.83
5 (12.3 %)	\$23,327	5.19	\$35,919	5.24	\$49,905	7.57	\$60,359	7.07	\$62,684	7.18	\$71,586	7.47	\$70,915	7.86	\$59,299	8.59
6 (13.7 %)	\$24,571	5.08	\$36,937	5.13	\$51,922	7.38	\$62,021	6.90	\$64,357	7.01	\$73,198	7.28	\$72,626	7.66	\$61,177	8.36
ICER, US\$ LAAO	Score 0: S	\$5,903	Score 0: \$	2,738	Score 0: \$	7,170										
vs. each strategy	Score 1: S	\$6,479	Score 1: \$	3,260	Score 1: \$7,433											
	Score 2: S	\$7,413	Score 2: \$4,110 Score 2: \$7,831		7,831											
	Score 3: S	\$9,102	Score 3: \$	5,628	Score 3: \$8,568		Dominated	Dominated		ł	Dominated			Dominated		
	Score 4: S	\$10,020	Score 4: \$	6,467	Score 4: \$8	3,911										
	Score 5: S	\$10,580	Score 5: \$	6,979	Score 5: \$9,210											
	Score 6: S	\$11,160	Score 6: \$	7,505	Score 6: \$9,444											
HAS-BLED Score	Cost	QALY	Cost	QALY	Cost	QALY	Cost	QALY	Cost	QALY	Cost	QALY	Cost	QALY	Cost	QALY
0 (1.13 %)	\$12,877	6.12	\$26,287	6 · 29	\$36,827	9 · 40	\$62,062	8.64	\$61,719	8.88	\$72,551	9.30	\$69,642	9.78	\$38,858	10.98
1 (1.08 %)	\$12,877	6.12	\$26,287	6 · 29	\$34,333	9 · 42	\$59,791	8.66	\$59,450	8.89	\$69,999	9.31	\$66,679	9.79	\$38,552	10.99
2 (1.88 %)	\$12,877	6.12	\$26,287	6 · 29	\$53,095	9.31	\$76,902	8.55	\$76,534	8.77	\$89,207	9.21	\$88,969	9.69	\$40,851	10.97
3 (3.74 %)	\$12,877	6.12	\$26,287	6 · 29	\$88,462	9.09	\$109,305	8.35	\$108,814	8.55	\$125,481	9.02	\$130,998	9.50	\$45,208	10.95
4 (8.7 %)	\$12,877	6.12	\$26,287	6.29	\$156,713	8.67	\$172,530	7 · 94	\$171,469	8.09	\$195,786	8.65	\$212,146	9.13	\$53,713	10.89
5 (12.5 %)	\$12,877	6.12	\$26,287	6.29	\$191,794	8 · 45	\$205,517	7.73	\$203,929	7.85	\$232,133	8.45	\$253,872	8.94	\$58,139	10.87
ICER, US\$ LAAO	Score 0: S	\$5,346	Score 0: \$	2,680	Score 0: \$	1,285										
vs. each strategy	Score 1: S	\$5,272	Score 1: \$	2,610	Score 1: \$2	2,687										
	Score 2: S	\$5,768	Score 2: \$	3,112	Score 2: D	ominated										
	Score 3: S	\$6,694	Score 3: \$	4,060	Score 3: D	ominated	Dominated	ł	Dominated	k	Dominated	ł	Dominated	ł	—	
	Score 4: S	\$8,561	Score 4: \$	5,962	Score 4: D	ominated										
	Score 5: S	\$9,529	Score 5: \$	6,955	Score 5: D	ominated										
Time horizon	Cost	QALY	Cost	QALY	Cost	QALY	Cost	QALY	Cost	QALY	Cost	QALY	Cost	QALY	Cost	QALY
5 years	\$6,100	3 · 47	\$12,529	3 · 50	\$6,898	4 · 02	\$17,516	3 · 94	\$17,374	3 · 97	\$20,356	4.03	\$17,040	4.08	\$24,015	4.25
10 years	\$9,788	5.06	\$19,929	5 · 15	\$14,876	6.63	\$29,508	6.36	\$29,707	6 · 46	\$35,233	6.63	\$31,205	6.81	\$29,026	7.28

Table 4 Sensitivity analysis of total Costs, total QALYs, and ICERs of LAA occlusion compared with each strategy by varying CHADS2 score, HAS-BLED score, time horizons, and LAA occlusion costs

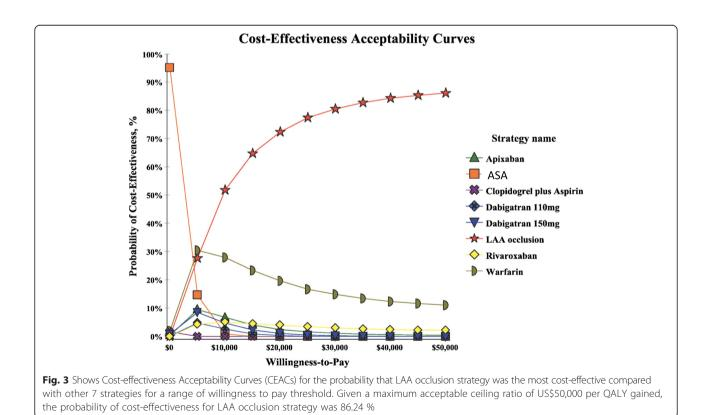
Table 4 Sensitivity analysis of total Costs, total QALYs, and ICERs of LAA occlusion compared with each strategy by varying CHADS2 score, HAS-BLED score, time horizons,	, and
LAA occlusion costs (Continued)	

15 years	\$11,801	5.78	\$24,048	5 · 92	\$22,111	8.34	\$37,471	7 · 85	\$38,190	8.02	\$45,834	8.31	\$42,397	8.63	\$33,699	9.44
ICER, US\$ LAAO	0 5 years: \$22,968 10 years: \$8,666		0 5 years:	\$15,315	5 years: \$7	5 years: \$74,422		5 years: \$20,965		05 years: \$23,718		5 years: \$16,632		5 years: \$41,029		
vs. each strategy			10 years: \$4,217		10 years: \$21,769		10 years: D	10 years: Dominated 10 yea		10 years: Dominated		10 years: Dominated		10 years: Dominated		
	15 years:	\$5,983	15 years: \$	2,742	15 years: \$	10,535	15 years: D	ominated	15 years: D	ominated	15 years: D	ominated	15 years: D	ominated		
LAAO costs	Cost	QALY	Cost	QALY	Cost	QALY	Cost	QALY	Cost	QALY	Cost	QALY	Cost	QALY	Cost	QALY
Low cost (\$20,384)	\$12,877	6.12	\$26,287	6.29	\$28,090	9.45	\$42,712	8.76	\$43,946	9.00	\$53,315	9.40	\$51,064	9.86	\$36,731	10.99
Base-case (\$22,500)	\$12,877	6.12	\$26,287	6.29	\$28,090	9.45	\$42,712	8.76	\$43,946	9.00	\$53,315	9.40	\$51,064	9.86	\$37,789	10.99
High cost (\$24,614)	\$12,877	6.12	\$26,287	6.29	\$28,090	9.45	\$42,712	8.76	\$43,946	9.00	\$53,315	9.40	\$51,064	9.86	\$38,846	10.99
ICER, US\$ LAAO	Low cost:	\$4,898	Low cost:	\$2,222	Low cost: \$5,611		t: \$5,611									
vs. each strategy	Base-case: \$5,115		115 Base-case: \$2,447		Base-case:	\$6,298	Dominated		Dominated	Dominated		Dominated				
	High cost	: \$5,332	High cost:	\$2,672	High cost:	\$6,984										

Abbreviations: LAAO left atrial appendage occlusion, *ICER* incremental cost-effectiveness ratio, *QALY* quality-adjusted life year, *CHADS*₂ congestive heart failure, hypertension, age > 75, diabetes mellitus, and previous stroke/transient ischemic attack, *HAS-BLED* hypertension, abnormal renal/liver function, stroke, bleeding history or predisposition, Labile international normalized ratio, Elderly (>65 years), drugs/alcohol concomitantly, *ICER* calculated as the difference in cost divided by the difference in QALYs for each therapy compared with LAAO strategy, *Dominated* LAAO is less costly but more effective strategy compare with each strategy







NOACs may be comparable to warfarin in terms of clinical efficacy but the benefit does not come without risk of bleeding. Transcatheter LAAO potentially reduces both risks of stroke and bleeding associated with longterm anticoagulation and the 2012 European Society of Cardiology Guidelines recommended such intervention can be considered in patients with high stroke risk and contraindications for oral anticoagulants [30]. A few studies attempted to evaluate the cost-effectiveness of these newer stroke preventive strategies. One key analysis based on the RE-LY study [3] showed the ICERs of dabigatran 110 mg and 150 mg compared with warfarin were US\$16,147-115,129 and US\$39,680-263,543, respectively, which were much higher compared to the ICER for LAAO in our current study. SM Singh, A Micieli and HC Wijeysundera [8] demonstrated LAAO was cost-effective as compared to dabigatran and warfarin but they did not address the impact of other commonly used NOACs and the treatment duration on the cost-effective performance of the device therapy [28]. In current analysis, we demonstrated the superior costeffectiveness of the device compared to other NOACs, which is independent of stroke risk (CHADS₂ score), bleeding risk (HAS-BLED score) and treatment duration (i.e. device strategy was cost-effective even at 5 year follow-up). In particular, LAAO was considered costeffective comparing to all alternative strategies when HAS-BLED score and CHADS₂ score were varied. Considering most adverse events occur during and shortly after device implantation [5, 20], while events with oral anticoagulants develop continuously over time, our findings may provide additional insights in selecting specific therapy for individual patient groups.

Three endovascular LAA occluding devices have been widely used in humans and many other new devices are under pre-clinical evaluation [31]. The PLAATO device was the oldest with reported favorable clinical results up to 5 years but the device has been withdrawn from the market because of financial considerations [32]. PROTECT-AF trial [5] showed the WATCHMAN device was non-inferior to warfarin in reducing ischemic stroke in AF patients with $CHADS_2$ score of ≥ 1 and the device arm was associated with less hemorrhagic stroke. Early registry results with Amplatzer Cardiac Plug (St Jude Medical Inc, US), consistently reported a high implantation success rate >95 %, implying its wide applicability to AF patients [6, 33]. The longest followup data were also shown to demonstrate the promising results with Amplatzer device in AF patients for stroke prevention [33]. While the device therapy addresses both the concerns of inconvenience (no issue with drug interaction, blood monitoring and compliance) and safety (bleeding) associated with long term oral anticoagulant usage, it also has shortcomings in particular procedural-related complications [5, 6, 12, 14] and the risks of having incomplete LAAO and thrombus formation on the device during long-term follow up. The costs of managing these events needed to be studied especially when the device strategy has been widely adopted in in-experienced centers.

Limitations

There are a number of limitations of the current study. Firstly, there was no directly comparative trial between LAAO and oral anticoagulation. Secondly, the base-case values of the current model simulation were derived from individual clinical trials from different countries and healthcare systems with variable costs of management. Thirdly, a number of base-case assumptions were necessary when trial data were lacking. Fourthly, data from randomized clinical trials could not be generalizable to "real world" clinical practice. It should also be noted that only direct medical cost was considered in the analysis. Fifthly, we assumed that warfarin was discontinued after 45 days post LAAO although some patients may require warfarin beyond 45 days when TEE confirmed clots or device leak. Furthermore, the long-term follow-up data for the newer LAAO devices were obtained from a single study with 10-year follow up of Amplatzer left atrial appendage occlusion [33], it may add to model uncertainties and parameter uncertainties in the results, however, sensitivity analyses demonstrated the robustness of study results.

Conclusions

In conclusion, our Markov analytic model demonstrated that transcatheter LAAO was cost-effective compared to ASA alone, clopidogrel plus ASA, warfarin, dabigatran 110 mg, dabigatran 150 mg, rivaroxaban and apixaban for stroke prevention in patients with NVAF.

Acknowledgements

We would like to acknowledge Markus Siebert and Maria Koullick (St. Jude Medical, USA) who gave us invaluable advice regarding healthcare costs for LAA occlusion in the United States.

Availability of data and materials

The data sharing for this project is not feasible since we are using the Treeage software to simulate the analysis.

Authors' contributions

IC and RT analyzed data and prepared report for this project. VL was responsible for study design, interpretation of data and logistics of this project. BY and YYL were responsible for study design and interpretation of data. MGK and JWP provided consultation on study design and interpretation of data. All authors read and approved the final manuscript.

Competing interests

Dr Yat-Yin Lam is the consultant and clinical proctor for St Jude Medical and Boston Scientific LAA occluders. Dr Jai-Wun Park is also the clinical proctor for St Jude Medical LAA occluder. Prof Vivian Lee has received sponsorship from Boehringer Ingelheim (HK) Ltd previously. The remaining authors have no conflicts of interest to declare.

Consent for publication

Not applicable.

Ethics approval and consent to participate

The study did not require ethic approval since it was a computer model simulation.

Author details

¹School of Pharmacy, Faculty of Medicine, The Chinese University of Hong Kong, 8th Floor, Lo Kwee-Seong Integrated Biomedical Sciences Building, Area 39, Shatin, Hong Kong. ²Department of Medicine and Therapeutics, Faculty of Medicine, The Chinese University of Hong Kong, Prince of Wales Hospital, Shatin, Hong Kong. ³Department of Cardiology, Erciyes University School of Medicine, Kayseri, Turkey. ⁴Charité University Medicine Berlin, Klinikum Coburg, Coburg, Germany.

Received: 11 March 2016 Accepted: 19 August 2016 Published online: 31 August 2016

References

- 1. Wolf PA, Abbott RD, Kannel WB. Atrial fibrillation as an independent risk factor for stroke: the Framingham Study. Stroke. 1991;22(8):983–8.
- Active Investigators, Connolly SJ, Pogue J, Hart RG, Hohnloser SH, Pfeffer M, Chrolavicius S, Yusuf S. Effect of clopidogrel added to aspirin in patients with atrial fibrillation. N Engl J Med. 2009;360(20):2066–78.
- Connolly SJ, Ezekowitz MD, Yusuf S, Eikelboom J, Oldgren J, Parekh A, Pogue J, Reilly PA, Themeles E, Varrone J, et al. Dabigatran versus Warfarin in patients with atrial fibrillation. N Engl J Med. 2009;361:1139–51.
- Patel MR, Mahaffey KW, Garg J, Pan G, Singer DE, Hacke W, Breithardt G, Halperin JL, Hankey GJ, Piccini JP, et al. Rivaroxaban versus warfarin in nonvalvular atrial fibrillation. N Engl J Med. 2011;365(10):883–91.
- Holmes DR, Reddy VY, Turi ZG, Doshi SK, Sievert H, Buchbinder M, Mullin CM, Sick P, PA Investigators. Percutaneous closure of the left atrial appendage versus warfarin therapy for prevention of stroke in patients with atrial fibrillation: a randomised non-inferiority trial. Lancet. 2009;374(9689):534–42.
- Park JW, Bethencourt A, Sievert H, Santoro G, Meier B, Walsh K, Lopez-Minquez JR, Meerkin D, Valdes M, Ormerod O, et al. Left atrial appendage closure with Amplatzer cardiac plug in atrial fibrillation: initial European experience. Catheter Cardiovasc Interv. 2011;77(5):700–6.
- Reddy VY, Akehurst RL, Armstrong SO, Amorosi SL, Beard SM, Holmes Jr DR. Time to cost-effectiveness following stroke reduction strategies in AF: warfarin versus NOACs versus LAA closure. J Am Coll Cardiol. 2015;66(24):2728–39.
- Singh SM, Micieli A, Wijeysundera HC. Economic evaluation of percutaneous left atrial appendage occlusion, dabigatran, and warfarin for stroke prevention in patients with nonvalvular atrial fibrillation. Circulation. 2013;127(24):2414–23.
- 9. Gold MR, Siegel JE, Russell LB, Weinstein MC. Cost-effectiveness in health and medicine. New York: Oxford University Press; 1996.
- 10. Shah SV, Gage BF. Cost-effectiveness of dabigatran for stroke prophylaxis in atrial fibrillation. Circulation. 2011;123(22):2562–70.
- Reddy VY, Mobius-Winkler S, Miller MA, Neuzil P, Schuler G, Wiebe J, Sick P, Sievert H. Left atrial appendage closure with the Watchman device in patients with a contraindication for oral anticoagulation: the ASAP study (ASA Plavix Feasibility Study With Watchman Left Atrial Appendage Closure Technology). J Am Coll Cardiol. 2013;61(25):2551–6.
- Reddy VYMD, Holmes DMD, Doshi SKMD, Neuzil PMDP, Kar SMD. Safety of percutaneous left atrial appendage closure: results from the watchman left atrial appendage system for embolic protection in patients with AF (PROTECT AF) clinical trial and the continued access registry. Circulation. 2011;123(4):417–24.
- Granger CB, Alexander JH, McMurray JJ, Lopes RD, Hylek EM, Hanna M, Al-Khalidi HR, Ansell J, Atar D, Avezum A, et al. Apixaban versus warfarin in patients with atrial fibrillation. N Engl J Med. 2011;365(11):981–92.
- 14. Holmes Jr DR, Kar S, Price MJ, Whisenant B, Sievert H, Doshi SK, Huber K, Reddy VY. Prospective randomized evaluation of the watchman left atrial appendage closure device in patients with atrial fibrillation versus long-term warfarin therapy: the PREVAIL trial. J Am Coll Cardiol. 2014;64(1):1–12.

- Freeman JV, Zhu RP, Owens DK, Garber AM, Hutton DW, Go AS, Wang PJ, Turakhia MP. Cost-effectiveness of dabigatran compared with warfarin for stroke prevention in atrial fibrillation. Ann Intern Med. 2011;154(1):1–11.
- Harrington AR, Armstrong EP, Nolan Jr PE, Malone DC. Cost-effectiveness of apixaban, dabigatran, rivaroxaban, and warfarin for stroke prevention in atrial fibrillation. Stroke. 2013;44(6):1676–81.
- O'Brien CL, Gage BF. Costs and effectiveness of ximelagatran for stroke prophylaxis in chronic atrial fibrillation. JAMA. 2005;293(6):699–706.
- Reddy VY, Doshi SK, Sievert H, Buchbinder M, Neuzil P, Huber K, Halperin JL, Holmes D. Percutaneous left atrial appendage closure for stroke prophylaxis in patients with atrial fibrillation: 2.3-Year Follow-up of the PROTECT AF (Watchman Left Atrial Appendage System for Embolic Protection in Patients with Atrial Fibrillation) Trial. Circulation. 2013;127(6):720–9.
- Bayard YL, Omran H, Neuzil P, Thuesen L, Pichler M, Rowland E, Ramondo A, Ruzyllo W, Budts W, Montalescot G, et al. PLAATO (Percutaneous Left Atrial Appendage Transcatheter Occlusion) for prevention of cardioembolic stroke in non-anticoagulation eligible atrial fibrillation patients: results from the European PLAATO study. EuroIntervention. 2010;6(2):220–6.
- Reddy VY, Doshi SK, Sievert H, Buchbinder M, Neuzil P, Huber K, Kar S, Halperin JL, Whisenant B, Swarup V et al.: Long-term PROTECT-AF analysis: Watchman attains efficacy superiority over warfarin in AF. In: Heart Rhythm Society (HRS) 34th Annual Scientific Sessions. Denver, Colorado; May 2013.
- Gage BF, Cardinalli AB, Owens DK. The effect of stroke and stroke prophylaxis with aspirin or warfarin on quality of life. Arch Intern Med. 1996;156(16):1829–36.
- 22. Sullivan PW, Ghushchyan V. Preference-Based EQ-5D index scores for chronic conditions in the United States. Med Decis Making. 2006;26(4):410–20.
- Fryback DG, Dasbach EJ, Klein R, Klein BE, Dorn N, Peterson K, Martin PA. The Beaver Dam Health Outcomes Study: initial catalog of health-state quality factors. Med Decis Making. 1993;13(2):89–102.
- 24. Thomson R, Parkin D, Eccles M, Sudlow M, Robinson A. Decision analysis and guidelines for anticoagulant therapy to prevent stroke in patients with atrial fibrillation. Lancet. 2000;355(9208):956–62.
- Centers for Medicare and Medicaid Services (CMS): Hospital Inpatient Prospective Payment Systems for Acute Care Hospitals and the Long Term Care Hospital Prospective Payment System and Proposed Fiscal Year 2015 Rates. In. US: Department of Health and Human services (HHS) 2014: https://www.gpo.gov/fdsys/pkg/FR-2014-05-15/pdf/2014-10067.pdf. Accessed 29 Aug 2016.
- American Society of Echocardiography. Coding and Reimbursement Newsletter. In:: American Medical Association: 2014. http://asecho.org/wordpress/wpcontent/uploads/2014/2006/2014-reimbursement-newsletter-.pdf. Accessed 1 July 2014.
- Pisters R, Lane DA, Nieuwlaat R, de Vos CB, Crijns HJ, Lip GY. A novel user-friendly score (HAS-BLED) to assess 1-year risk of major bleeding in patients with atrial fibrillation: the Euro Heart Survey. Chest. 2010;138(5):1093–100.
- Lam YY, Ma TKW, Yan BP. Alternatives to chronic warfarin therapy for the prevention of stroke in patients with atrial fibrillation. Int J Cardiol. 2011;150(1):4–11.
- Camm AJ, Lip GY, De Caterina R, Savelieva I, Atar D, Hohnloser SH, Hindricks G, Kirchhof P. 2012 focused update of the ESC Guidelines for the management of atrial fibrillation: an update of the 2010 ESC Guidelines for the management of atrial fibrillation. Developed with the special contribution of the European Heart Rhythm Association. Eur Heart J. 2012;33(21):2719–47.
- Cruz-Gonzalez I, Yan BP, Lam YY. Left atrial appendage exclusion: state-ofthe-art. Catheter Cardiovasc Interv. 2010;75(5):806–13.
- Lam YY, Yip GW, Yu CM, Chan WW, Cheng BC, Yan BP, Clugston R, Yong G, Gattorna T, Paul V. Left atrial appendage closure with AMPLATZER cardiac plug for stroke prevention in atrial fibrillation: initial Asia-Pacific experience. Catheter Cardiovasc Interv. 2012;79(5):794–800.
- Gage BF, van Walraven C, Pearce L, Hart RG, Koudstaal PJ, Boode BS, Petersen P. Selecting patients with atrial fibrillation for anticoagulation: stroke risk stratification in patients taking aspirin. Circulation. 2004;110(16):2287–92.
- Nietlispach F, Gloekler S, Krause R, Shakir S, Schmid M, Khattab AA, Wenaweser P, Windecker S, Meier B. Amplatzer left atrial appendage occlusion: single center 10-year experience. Catheter Cardiovasc Interv. 2013;82(2):283–9.