

Edge-mode combinations in the entanglement spectra of non-Abelian fractional quantum Hall states on the torus

Zhao Liu,^{1,2} Emil J. Bergholtz,^{3,4} Heng Fan,² and Andreas M. Läuchli^{3,5}¹Max-Planck-Institut für Quantenoptik, Hans-Kopfermann Straße 1, D-85748 Garching, Germany²Institute of Physics, Chinese Academy of Sciences, Beijing 100190, China³Max-Planck-Institut für Physik komplexer Systeme, Nöthnitzer Straße 38, D-01187 Dresden, Germany⁴Dahlem Center for Complex Quantum Systems and Institut für Theoretische Physik, Freie Universität Berlin, Arnimallee 14, D-14195 Berlin, Germany⁵Institut für Theoretische Physik, Universität Innsbruck, A-6020 Innsbruck, Austria

(Received 9 September 2011; revised manuscript received 8 November 2011; published 19 January 2012)

We present a detailed analysis of bipartite entanglement in the non-Abelian Moore-Read fractional quantum Hall state of bosons and fermions on the torus. In particular, we show that the entanglement spectra can be decomposed into intricate combinations of different sectors of the conformal field theory describing the edge physics, and that the edge level counting and tower structure can be microscopically understood by considering the vicinity of the thin-torus limit. We also find that the boundary entropy density of the Moore-Read state is markedly higher than in the Laughlin states investigated so far. Despite the torus geometry being somewhat more involved than in the sphere geometry, our analysis and insights may prove useful when adopting entanglement probes to other systems that are more easily studied with periodic boundary conditions, such as fractional Chern insulators and lattice problems in general.

DOI: [10.1103/PhysRevB.85.045119](https://doi.org/10.1103/PhysRevB.85.045119)

PACS number(s): 73.43.Cd, 71.10.Pm, 03.67.—a

I. INTRODUCTION

Quantum correlations give rise to many exotic phases of matter that cannot be characterized in terms of traditional concepts, such as local order parameters and symmetry. Recently, tools from the field of quantum information (QI) have been used to quantify such correlations.¹ Of special interest among the applications are systems in which more traditional condensed-matter methods are of limited use, for example topologically ordered matter.² Fractional quantum Hall (FQH) states stand out as experimentally verified topologically ordered phases driven by interactions, and their possible applications in the context of quantum computation are of great current interest.³ The microscopic understanding of these phases is mainly based on *ad hoc*, albeit brilliant, guesswork^{4–9} and numerical wave-function overlap calculations in small systems. A fundamental problem with using wave-function overlaps as a probe is, however, that it necessarily vanishes in the thermodynamic limit (for any realistic interaction). Recently, it has been realized that (bipartite) entanglement measures, most saliently the von Neumann entropy^{10,11} and the entanglement spectrum,¹² can provide valuable insights into these states—in principle even in the thermodynamic limit.

In this work, we focus our attention on entanglement in the archetypical non-Abelian FQH state, namely the Moore-Read state,⁵ which has received a tremendous amount of attention recently as a potential platform for topological quantum computation. Previous theoretical studies¹³ have accumulated evidence that the ground state of the two-dimensional electron gas at the Landau level filling fraction $\nu = 5/2$ is well described by the Moore-Read state, which may be thought of as paired composite fermions and has quasiparticles possessing fractional charge $\pm e/4$ and obeying non-Abelian braid statistics.⁵ In recent experiments, both the fractional charge and non-Abelian braid statistics have been claimed,¹⁴ but the interpretations of the experiments is still

under debate.¹⁵ Another possible host of the Moore-Read state is the Bose-Einstein condensate under rapid rotation, in which the bosonic state at $\nu = 1$ is particularly promising.¹⁶ However, the experimental realization of the bosonic FQHE is extremely challenging, although some strategies to overcome the difficulties have been proposed.¹⁷

To study bipartite entanglement, we (artificially) divide a system into two parts A and B (Fig. 1). In a tensor product Hilbert space, $\mathcal{H} = \mathcal{H}_A \otimes \mathcal{H}_B$, any pure state $|\Psi\rangle_{AB}$ can be decomposed using the Schmidt decomposition,¹⁸

$$|\Psi\rangle_{AB} = \sum_i e^{-\xi_i/2} |\psi_i^A\rangle \otimes |\psi_i^B\rangle, \quad (1)$$

where the states $|\psi_i^A\rangle$ ($|\psi_i^B\rangle$) form an orthonormal basis for the subsystem A (B) and the entanglement “energies” $\xi_i \geq 0$ are related to the eigenvalues, λ_i , of the reduced density matrix, $\rho_A = \text{tr}_B |\Psi\rangle_{AB} \langle\Psi|_{AB}$, of A as $\lambda_i = e^{-\xi_i}$.

For topologically ordered states in two dimensions, the entanglement entropy contains topological information about the state: $S_A = -\text{tr}[\rho_A \ln \rho_A] = -\sum_i \lambda_i \ln \lambda_i = \sum_i \xi_i e^{-\xi_i}$ is expected to scale as

$$S_A \approx \alpha L - n\gamma + O(1/L),$$

where L is the (total) block boundary length, n is the number of disconnected boundaries, and γ characterizes the topological field theory describing the state.^{10,11}

Li and Haldane¹² realized that the full so-called entanglement spectrum (ES), $\{\xi_i\}$, contains much more information than entanglement entropy. In particular, when plotted against the natural quantum numbers of the system, it shows a remarkable similarity with the conformal field theory (CFT) describing the chiral edge states¹⁹ of the FQH states.

To make practical use of the entanglement concepts, it is instrumental to find a protocol with which the theoretical ideas can be (numerically) tested in realistic circumstances. The most widely used concept of partitioning the system in

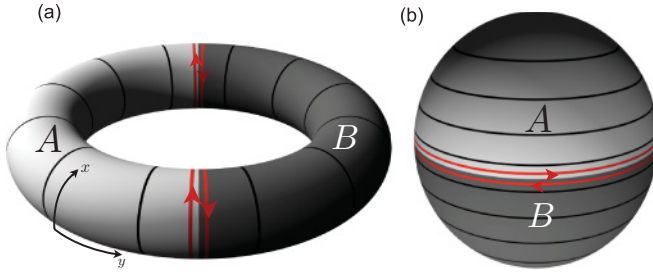


FIG. 1. (Color online) The torus setup (a) compared with the orbital partition on the sphere (b). The dark lines indicate the centers of the single-particle states and the differently shaded regions denote the approximate spatial partitioning corresponding to the half-block orbital partitioning. Red arrows represent the artificial edge states induced by splitting the system into A and B .

terms of the single-particle orbitals was introduced by Haque, Zozulya, and Schoutens²⁰ in their study of the topological entanglement entropy in Laughlin states on the sphere. A numerical determination of γ (and α) in realistic circumstances requires information about S_A for a number of different boundary lengths, L . Because of its technical simplicity, early attempts to obtain the entropy scaling in FQH states focused on the sphere geometry.²⁰ However, as recently demonstrated for Abelian FQH states, a substantially better finite-size scaling can be obtained on the torus where the boundary length can be varied continuously by varying the aspect ratio²¹ [cf. Figs. 1(a) and 1(b)]. (The idea of obtaining entanglement entropy scaling through varying discrete torus circumferences was also used in Ref. 22 for the dimer model on the triangular lattice.) Importantly, this extra degree of freedom available on the torus also provides a handle on when the extrapolations needed to extract γ can be trusted (and when they cannot).

With a few very recent exceptions,^{23–25} the efforts made in the study of the ES in FQH states are also numerical.^{12,26–37} In addition to these works, there has been a large number of recent studies extending the range of applicability of the ES to an increasing number of physical systems.³⁸ The studies of the ES in FQH states have focused predominantly on the sphere geometry. In this case, there is a genuine benefit with this choice since it amounts to probing the physics of a single FQH edge while the natural partition on the torus corresponds to two oppositely oriented edges [cf. the red arrows in Figs. 1(a) and 1(b), respectively]. A benefit with the torus setup is, however, that one can continuously connect to the exactly solvable thin-torus limit³⁹ from which many of the properties of the ES can be understood microscopically.²⁸

On the sphere one finds that the ES has a chiral structure¹² that is intimately related to the squeezing rule of model FQH states⁴⁰ that holds on genus-0 manifolds. The structure of the squeezed configurations also provides physical insight similar to what is possible in the thin-torus limit. While the squeezing rule does not hold on the torus (genus-1), the ES can nevertheless be described by combining two edge spectra, as was shown in Ref. 28 for the Laughlin state.

In spite of the technical difficulties involving two separate edges, these issues are worth dealing with, in particular since there are many physical systems of great interest that are only approachable using periodic boundary conditions.

Specifically, regular two-dimensional lattices do not admit generally a defect-free embedding onto the sphere (because of their different Euler characteristics). In particular, the recently proposed fractional Chern insulators^{41,42} appear to belong to this category.

The two-edge picture on the torus is reportedly^{33,42} difficult to extend to non-Abelian FQH states due to their nontrivial ground-state degeneracies, which do not result from simple center-of-mass translations as in the Abelian case. Thus, it is not *a priori* clear how to choose the ground state, $|\Psi\rangle_{AB}$, in Eq. (1) (or alternatively, how to define the density matrix of the full system $A \cup B$) out of this degenerate set. Note that the issue of degenerate ground states does not occur in the sphere case in which the model states are unique maximal density zero modes of their respective parent Hamiltonians.

Here, we adopt a very simple and natural choice for the set of $|\Psi\rangle_{AB}$ and show that a similar, but significantly richer, two-edge picture also holds true for the ES of non-Abelian FQH states on the torus. Specifically, we disentangle the physics of the edge modes appearing in the entanglement spectra in each of the topologically distinct sectors of the Moore-Read state of both fermions and bosons. We find that, even for a given cut in one of the ground states, the resulting towers are generated from combinations of different sectors of the underlying conformal field theory.

We also carefully analyze the scaling of the von Neumann entropy in the various sectors of the Moore-Read state. We find that the total entropy as well as the area-law entropy density, α , can be estimated (in particular quite accurately in the case of bosons) while the extrapolation is too sensitive to faithfully determine the topological part, γ .

The remainder of this paper is organized as follows. In Sec. II, we introduce the physical model and the method we use to obtain the ground states and calculate the ES. In Sec. III, we analyze the ES from two distinct perspectives. On the one hand, we explain the ES as the combination of edge modes and discuss the quantitative relation in this combination. On the other hand, we use the thin-torus limit and a perturbation theory to illuminate the microscopic origin of the observed ES, including the counting rules in different edge sectors. Finally, we discuss the entanglement entropy in Sec. IV.

II. MODEL AND METHOD

We study a two-dimensional N -boson (fermion) system subject to a perpendicular magnetic field on a torus with periods L_1 and L_2 in the x and y directions. The full symmetry analysis of this system was first provided by Haldane⁴³—here we use a convenient representation thereof. Periodic boundary conditions require that $L_1 L_2 = 2\pi N_s$ (in units of the magnetic length), where N_s is the (integer) number of magnetic flux quanta (the number of vortices for rotating Bose-Einstein condensates). We choose a basis of normalized single-particle lowest Landau level (LLL) wave functions as

$$\psi_j = \frac{1}{\sqrt{L_1 \pi^{1/2}}} \sum_{n=-\infty}^{+\infty} e^{i[(\frac{2\pi j}{L_1} + n L_2)x - (y + n L_2 + \frac{2\pi j}{L_1})^2/2]}, \quad (2)$$

where $j = 0, 1, 2, \dots, N_s - 1$ can be understood as the single-particle momentum in units of $2\pi/L_1$. Because ψ_j is centered along the line $y = -2\pi j/L_1$, the whole system can be divided

into N_s orbitals that are spatially localized in the y direction (but delocalized in the x direction). There are two translation operators, T_α , $\alpha = 1, 2$, that commute with the Hamiltonian H (and any translational invariant operator); they obey $T_1 T_2 = e^{2\pi i N/N_s} T_2 T_1$, and operators have eigenvalues $e^{2\pi i K_\alpha/N_s}$, $K_\alpha = 0, \dots, N_s - 1$. T_1 corresponds to x translations and $K_1 = \sum_{i=1}^N j_i \pmod{N_s}$ is the total x momentum in units of $2\pi/L_1$. T_2 translates a many-body state one lattice constant $L_2/N_s = 2\pi/L_1$ in the y direction and increases K_1 by N . At filling factor $\nu = p/q$ (with p and q co-prime), T_2^q commutes with T_1 , and T_2^k ($k = 0, 1, \dots, q-1$) generate q degenerate orthogonal states, which have different K_1 . This is the q -fold center-of-mass degeneracy common to all eigenstates of a translational invariant operator in a Landau level. Thus, the energy eigenstates are naturally labeled by a two-dimensional vector $K_\alpha = 0, \dots, N_s/q - 1$, where $e^{2\pi i K_2 q/N_s}$ is the T_2^q eigenvalue.

We use exact diagonalization to obtain the Moore-Read states, which are zero-energy ground states of certain three-body Hamiltonians (see Appendix A), in the orbital basis. The Moore-Read states are non-Abelian states, for which the degeneracy on the torus is enhanced (in this case by a factor 3)

compared to the q -fold degeneracy discussed above. It is readily seen from the thin-torus configurations (the ground states as $L_1 \rightarrow 0$) that they are not simply the translations of each other⁴⁴ (see below). To extract the ES, we choose the ground states as eigenstates of T_1 and T_2^q and bipartition the system into blocks A and B , which consist of l_A consecutive orbitals and the remaining $N_s - l_A$ orbitals, respectively. We label every ES level by the particle number $N_A = \sum_{j \in A} n_j$ and the total momentum $K_A = \sum_{j \in A} j n_j \pmod{N_s}$ in block A , where n_j is the particle number on the orbital j . (In this work, we present data only for the case in which $l_A = N_s/2$.)

To understand the ES, it is essential to understand what the partitioning of the state looks like in the thin-torus limit. For the bosonic case, there are three different thin-torus patterns leading to the following partitions (for $N = N_s = 16$):

$$\begin{aligned} &1111|\mathbf{11111111}|1111 \\ &0202|\mathbf{02020202}|0202 \pm 2020|\mathbf{20202020}|2020. \end{aligned} \quad (3)$$

For the fermionic case, there are six different thin torus patterns and the following partitions (for $N = 16, N_s = 32$):

$$\begin{aligned} &01010101|\mathbf{0101010101010101}|01010101 \\ &10101010|\mathbf{1010101010101010}|10101010 \\ &01100110|\mathbf{0110011001100110}|01100110 \pm 10011001|\mathbf{1001100110011001}|10011001 \\ &11001100|\mathbf{1100110011001100}|11001100 \pm 00110011|\mathbf{0011001100110011}|00110011. \end{aligned} \quad (4)$$

The bold block is our subsystem A . For bosons in Eq. (3), we have two qualitatively different cuts: $11|\mathbf{11} \dots \mathbf{11}|11$ and $02|\mathbf{02} \dots \mathbf{02}|02$ ($20|\mathbf{20} \dots \mathbf{20}|20$ gives a mirror image of this). For fermions in Eq. (4), we have four qualitatively different cuts: $01|\mathbf{01} \dots \mathbf{01}|01$ ($10|\mathbf{10} \dots \mathbf{10}|10$), $0110|\mathbf{0110} \dots \mathbf{0110}|0110$, $1001|\mathbf{1001} \dots \mathbf{1001}|1001$, and $1100|\mathbf{1100} \dots \mathbf{1100}|1100$ ($0011|\mathbf{0011} \dots \mathbf{0011}|0011$).

We stress that, as long as the edges are sufficiently well separated, one can understand the entanglement in terms of two noninteracting edges whose details depend on the local environment around the cuts.²⁸ This holds true also for the states that are connected to a thin-torus configuration, which is a linear superposition of two individual terms—in these cases, the ES is composed of two shifted and superimposed mirror images corresponding to the ES of a single term, respectively.

Our procedure is different from that in Refs. 33 and 42, where the authors calculate the ES via a mixed state density matrix of the form $\rho = \frac{1}{d} \sum_{i=1}^d |\Psi^i\rangle_{AB} \langle \Psi^i|$, where $\{|\Psi^i\rangle_{AB}\}$ denote d degenerate ground states. With this recipe, one finds that the ES corresponds to the superimposed ES of all the d thin-torus patterns. For the entanglement entropy, such a mixed-state prescription essentially shifts $S_A(L)$ by a constant and would thus result in a shifted prediction for the topological contribution, γ . In the case of Abelian states, it turns out that averaging the entropies (rather than the density matrices) over the different sectors, or equivalently over the possible translations of the region A , significantly reduces finite-size corrections and yields results in excellent agreement

with theory.²¹ We note that the mixed-state prescription shifts the entropies of Abelian states by a constant value, $\ln d$, and would thus lead to a topological entropy different from the theoretical predictions for the spatial (as opposed to orbital) cut—in fact, it would lead to $\gamma = 0$. For non-Abelian states, it is not yet settled which orbital basis prescription would lead to the same topological entropy as for the spatial cut.

III. ENTANGLEMENT SPECTRA: TWO-EDGE PICTURE AND THIN-TORUS ANALYSIS

The most prominent N_A sectors of the ES of the Moore-Read state for $N = 16$ are displayed in Fig. 5 ($\nu = 1$ bosons) and Fig. 6 ($\nu = 1/2$ fermions). The gross features of the Moore-Read ES on the torus are very similar to that of the Laughlin state—in both cases, multiple towers are formed.²⁸ In this section, we analyze the ES from two different perspectives: We explain the tower structure in terms of combinations of edge modes and highlight intriguing relations between the ES levels within the towers as well as between the levels in different particle number sectors. Moreover, we use the exactly solvable thin-torus limit and perturbation theory to understand the formation of various edge environments and towers.

The observed towers in the numerical ES can be reproduced by first assigning the edge modes of individual edge environments and then combining them appropriately. The number of independent edge modes at momentum Δk in an edge environment is determined by the underlying edge theory.

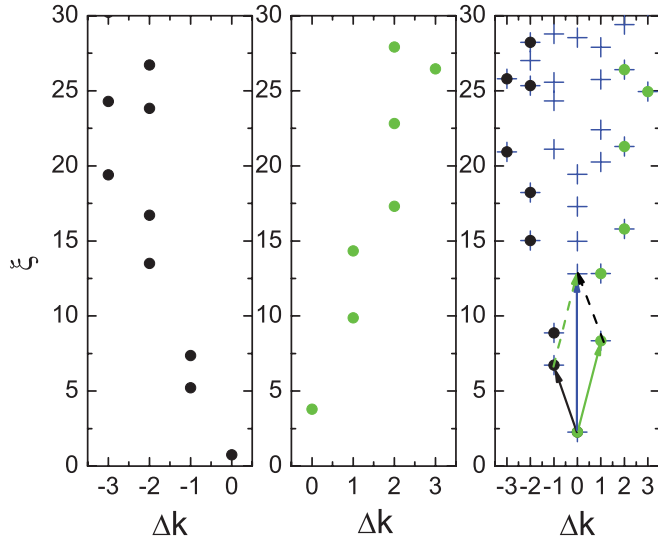


FIG. 2. (Color online) The edge modes of the environment in the left panel (black dots) and the environment in the middle panel (green dots) can combine to form a tower in the right panel (blue crosses). The relation in Eq. (5) is shown by the parallelogram. The edge mode at $\Delta k = -1$ marked by the solid black arrow and the edge mode at $\Delta k = 1$ marked by the solid green arrow can generate the level at $\Delta k = 0$ marked by the solid blue arrow. These data come from the ES of bosons in the 11 sector (see Fig. 5).

The edge theory of the Moore-Read state is richer than that of the Laughlin state and contains a free boson branch as well as a Majorana fermion branch.⁴⁵ The details are recapitulated in Appendix B for completeness. It is important to note that there are different sectors of the edge theory and that they come with different predictions for the counting of states as a function of momentum. This is reflected in our numerically obtained ES, where we observe the edge environments with different counting rules. It is interesting to see that two edge environments with different counting rules can also combine to form a tower.

There are intriguing quantitative relations in the combination of edge modes as first pointed out for the Laughlin state in Ref. 28. An explicit example of how two edges, with different dispersion, add up to a tower is given in Fig. 2. More generally, each edge mode can be labeled by three parameters: the edge environment \mathcal{X} to which it belongs, its momentum shift Δk_i compared with the bottom mode of the environment \mathcal{X} , and the change of the subsystem particle number $\Delta N_A^{\mathcal{X}}$ in the environment \mathcal{X} compared with the thin-torus state. Two edge modes with entanglement energy $\xi(\mathcal{X}, \Delta k_i, \Delta N_A^{\mathcal{X}})$ and $\xi(\mathcal{Y}, \Delta k_j, \Delta N_A^{\mathcal{Y}})$, respectively (here we assume $\Delta k_i \leq 0$ and $\Delta k_j \geq 0$), combine to form a level in the $\mathcal{X}\mathcal{Y}$ tower with entanglement energy

$$\begin{aligned} \xi(\mathcal{X}\mathcal{Y}, \Delta k_i + \Delta k_j, \Delta N_A^{\mathcal{X}} + \Delta N_A^{\mathcal{Y}}) \\ = \xi(\mathcal{X}, \Delta k_i, \Delta N_A^{\mathcal{X}}) + \xi(\mathcal{Y}, \Delta k_j, \Delta N_A^{\mathcal{Y}}) \\ - \frac{1}{2} [\xi(\mathcal{X}, 0, \Delta N_A^{\mathcal{X}}) + \xi(\mathcal{Y}, 0, \Delta N_A^{\mathcal{Y}})]. \end{aligned} \quad (5)$$

The validity of the two-edge picture is insensitive to the circumference L_1 as long as the edges are sufficiently well separated from each other, i.e., given that $d \sim L_2/2 =$

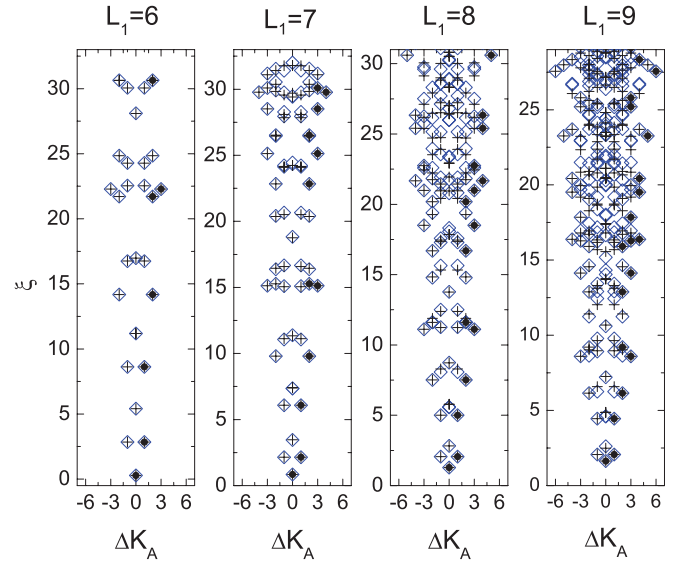


FIG. 3. (Color online) A plot of the main tower(s) of the ES in the 0101 fermionic Moore-Read state for various L_1 ($N_A = 8, N = N_s/2 = 16$). For small enough L_1 (in this case $L_1 \leq 7$ or so), the edges are well enough separated ($d \sim L_2/2 = \pi N_s/L_1$) and the two-edge prediction (black crosses) reproduces the numerically obtained ES levels (blue squares). For larger L_1 , the edges are spatially closer and the two-edge prediction gradually breaks down.

$\pi N_s/L_1$ is large enough, which is equivalent to small enough L_1 for a given system size. This is illustrated in Fig. 3, where the breakdown of the two-edge picture is signaled for the larger L_1 values, which is indeed a confirmation of the fact that the decomposition of the entire ES into a combination of edge modes is highly nontrivial. Note that this breakdown occurs despite the fact that the numerically exact Moore-Read state is obtained for all L_1 .

The relative pseudoenergies of the assigned single-edge modes depend smoothly on the torus thickness L_1 , to some degree even after the two-edge prediction breaks down. For a given L_1 , the edge levels correspond well to the single-edge levels extracted from the ES on a sphere with a corresponding length of the equator, as shown in Fig. 4. For large boundary lengths, the dispersion of a single edge becomes nonmonotonic—at least in the case of fermions [cf. Fig. 4(b)], as can be inferred from the original data obtained by Li and Haldane.¹² This does not imply that the two-edge picture will eventually break down, but it does imply that the edge assignment becomes much more cumbersome at large L_1 as the $\Delta k = 0$ levels no longer play the role of vacuum levels of each tower. Also, for this reason it is very useful to follow the evolution of the edge levels down to small L_1 where the dispersion is monotonic in order to eventually understand the ES also at large L_1 .

The adiabatic connection to the thin-torus ($L_1 \rightarrow 0$) limit also enables us to understand more detailed features of the ES by perturbing away from this solvable limit.²⁸ The perturbation theory is, however, hard to perform in a rigorous way, as was recently performed for the ES of one-dimensional models.⁴⁶ The reason for this is that the exponential behavior of the matrix elements implies that higher-order contributions from local terms come with amplitudes of the same order as longer-

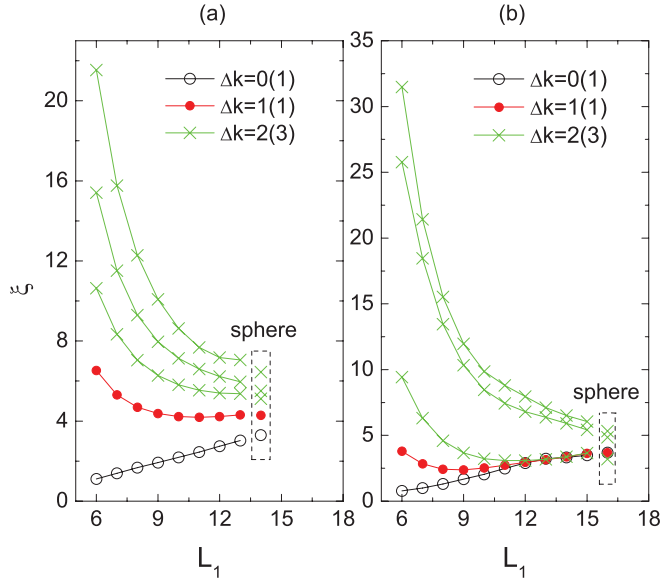


FIG. 4. (Color online) The single-edge modes identified from the ES as a function of L_1 . (a) The edge modes corresponding to the 0|2 cut in the bosonic Moore-Read state for $N = N_s = 12$. (b) The edge modes corresponding to the 0|0 cut in the fermionic Moore-Read state for $N = 12, N_s = 24$. The rectangles contain the single-edge ES levels in the spherical geometry,⁴⁷ here shifted: $\{\xi_i\} \rightarrow \{\xi_i + \text{const}\}$, for the best comparison with the torus results at $L_1 = 14$ for bosons and $L_1 = 16$ for fermions. The number of flux quanta on the sphere N_s^{SP} is chosen as the integer nearest to $L_1^2/(2\pi^2)$ so that the length of the equator of the sphere is nearly the same with L_1 . Here $N = 12, N_s^{\text{SP}} = 10$ for bosons and $N = 8, N_s^{\text{SP}} = 13$ for fermions.⁴⁸ One can see that in (b) the red dot is slightly lower than the black circle at $L_1 = 13$, meaning that a nonmonotonic dispersion of the edge appears.

range terms contribute at lower orders. Nevertheless, many insights can be gained from a perturbative perspective, as we discuss below.

It is instructive to divide the perturbations, which are three-particle hopping processes, into three different classes. In the first class, three particles belong to the same subsystem and none of them move across the edge. These processes do not qualitatively alter the entanglement between two subsystems. In the second class, two particles belong to one subsystem and one particle belongs to the other, but still none of them moves across the edge. In the third class, some of the particles move across the edge. As we show below, the processes in the second class are responsible for generating new levels within a tower, and those in the third class lead to levels in new towers stemming from new edge environments. The entire ES of the Moore-Read state is built from successive combinations of many of the processes in each of these three classes.

With the knowledge of the microscopic environment near a cut in the thin-torus limit, the counting of each edge follows from the exclusion principle that no more than two bosons (fermions) occupy two (four) adjacent orbitals. Similar exclusion rules are, in addition to the thin-torus limit,⁴⁴ also showing up in related approaches^{40,49} such as the squeezing rules related to Jack polynomials and the patterns of zeros approach.

A. Bosons

We now give a more detailed account of the Moore-Read ES in the case of bosons.

We first consider the 11 sector and systematically explain the ES in this sector, which is shown in Fig. 5. The lowest ES level is found in the $N_A = 8$ sector at $\Delta K_A = 0$, corresponding to the thin-torus configuration,

$$1111|11111111|1111.$$

At $L_1 = 0$, this is the only entanglement level. We call the edge environment $1111|1111 \mathcal{A}_B$, where the subscript B indicates the environment is for bosons. Here the subsystem on the left (right) side of this edge environment is A when we consider the right (left) edge of A. By definition, $\Delta N_A^{\mathcal{A}_B} = 0$. (In the following, when we discuss $\Delta N_A^{\mathcal{X}}$ of an edge environment \mathcal{X} , we suppose the subsystem A is on the left side of \mathcal{X} . If A is on the right side, one only needs to put a minus sign before the value that we give.) All other levels in the $\mathcal{A}_B \mathcal{A}_B$ tower ($\mathcal{A}_B \mathcal{A}_B$ denote the edge environments on the left and right edge of subsystem A) are generated from this level by the momentum-conserving hopping processes, which conserve N_A . For example, a hopping process at the right edge of subsystem A, $1111|1111 \rightarrow 1102|2011$, gives the lowest level at $\Delta K_A = 1$.

Some processes do not conserve N_A ; e.g., $1111|1111 \rightarrow 1103|0111$ or $1111|1111 \rightarrow 1110|3011$. We call the new kind of edge environment in this example \mathcal{B}_B . It is clear that $\Delta N_A^{\mathcal{B}_B} = \pm 1$. Two \mathcal{B}_B edges create the $\mathcal{B}_B \mathcal{B}_B$ tower in the $N_A = 8$ sector, whose dominant thin-torus configurations are

$$1103|01111103|0111 \\ 1110|30111110|3011.$$

Similarly, we can find another new edge environment. When applying a hopping process to the edge environment \mathcal{B}_B : $1103|0111 \rightarrow 1005|0011$ or $1110|3011 \rightarrow 1100|5001$, we obtain the edge environment \mathcal{C}_B with $\Delta N_A^{\mathcal{C}_B} = \pm 2$. Two \mathcal{C}_B edges create the $\mathcal{C}_B \mathcal{C}_B$ tower in the $N_A = 8$ sector, whose thin-torus configurations are

$$1005|001111005|0011 \\ 1100|50011100|5001.$$

The different edges can combine with each other to form towers in other N_A sectors. For example, in the $N_A = 7$ sector we predict and observe $\mathcal{A}_B \mathcal{B}_B, \mathcal{B}_B \mathcal{A}_B, \mathcal{B}_B \mathcal{C}_B$, and $\mathcal{C}_B \mathcal{B}_B$ towers. In the $N_A = 6$ sector, we can observe another $\mathcal{B}_B \mathcal{B}_B$ tower and $\mathcal{A}_B \mathcal{C}_B$ and $\mathcal{C}_B \mathcal{A}_B$ towers.

The $\mathcal{A}_B, \mathcal{B}_B$, and \mathcal{C}_B edges are sufficient to accurately reproduce the ES of the 11 sector up to $\xi = 30$ for $L_1 = 5.5$, as shown in the upper panels of Fig. 5. For larger L_1 , more towers appear and can be explained along the same lines.

Now we turn to the (asymmetric cut in the) 02 + 20 sector, for which the ES possesses more complicated structures than that in the 11 sector, as shown in Fig. 5. For simplicity, we start our analysis from only one term in the superposition of the thin-torus configuration, for example from the term $0202|02020202|0202$. The entire ES in the 02 + 20 sector is recovered by superposing two mirror images of the ES stemming from the single term.

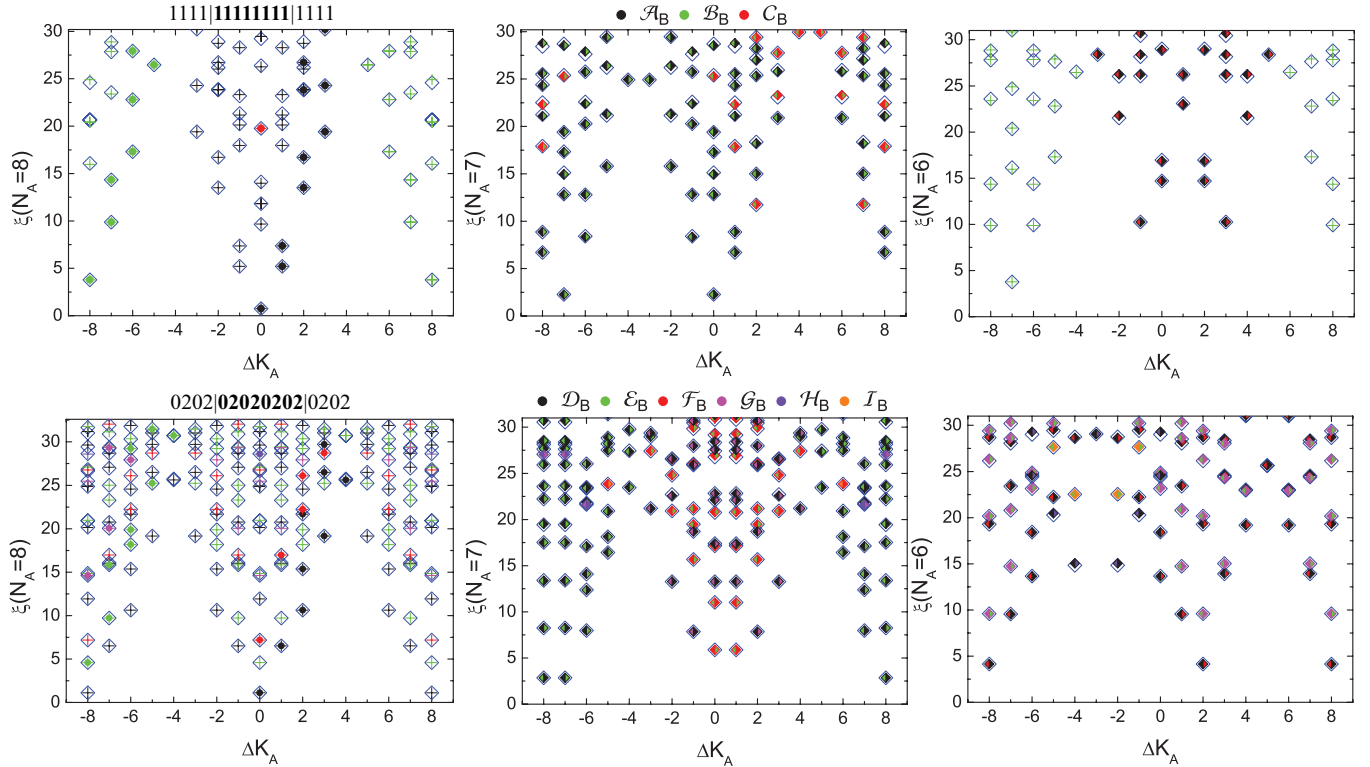


FIG. 5. (Color online) The ES of bosonic Moore-Read states in the 11 sector at $L_1 = 5.5$ (upper panels) and the 02 + 20 sector at $L_1 = 6$ (lower panels) for $N = N_s = 16$. The origin of ΔK_A is chosen to match the Tao-Thouless state. The blue squares represent numerically obtained data. The assigned edge modes are labeled by dots with different colors corresponding to different edge environments we describe in the text. The combination of two identical edge environments is marked by the crosses with the color of that edge environment. The combination of two different edge environments is marked by the squares filled with two colors, the left (right) one of which corresponds to the edge environment on the left (right) edge of the subsystem A. Here we do not differentiate the edge environments \mathcal{D}'_B to \mathcal{I}'_B from the edge environments \mathcal{D}_B to \mathcal{I}_B because the former are just the mirror symmetries of the latter and have a momentum shift $\pm N_s/2$.

In the thin-torus limit, the only entanglement level at $\Delta K_A = 0$ corresponds to the configuration

$$0202|02020202|0202.$$

We refer to this edge environment 0202|0202 as \mathcal{D}_B . All other levels in the $\mathcal{D}_B \mathcal{D}_B$ tower are generated from this level by the momentum-conserving hopping processes, which conserve N_A .

Through applying leading hopping processes, we can generate all edge environments we have observed in the ES (at $L_1 = 6$):

$$\begin{aligned} \mathcal{D}_B : 0202|0202, \Delta N_A^{\mathcal{D}_B} &= 0, \\ \mathcal{E}_B : 0201|2102, \Delta N_A^{\mathcal{E}_B} &= -1, \\ \mathcal{F}_B : 0200|4002, \Delta N_A^{\mathcal{F}_B} &= -2, \\ \mathcal{G}_B : 0104|0102, \Delta N_A^{\mathcal{G}_B} &= 1, \\ \mathcal{H}_B : 0006|0002, \Delta N_A^{\mathcal{H}_B} &= 2, \\ \mathcal{I}_B : 0100|6001, \Delta N_A^{\mathcal{I}_B} &= -3. \end{aligned}$$

These edges combine with each other to form towers in each N_A sector. For example, in the $N_A = 8$ sector we predict and observe $\mathcal{D}_B \mathcal{D}_B$, $\mathcal{E}_B \mathcal{E}_B$, $\mathcal{F}_B \mathcal{F}_B$, $\mathcal{G}_B \mathcal{G}_B$, and $\mathcal{H}_B \mathcal{H}_B$ towers, in the $N_A = 7$ sector we find $\mathcal{D}_B \mathcal{E}_B$, $\mathcal{E}_B \mathcal{F}_B$, $\mathcal{G}_B \mathcal{D}_B$, $\mathcal{H}_B \mathcal{G}_B$, and $\mathcal{F}_B \mathcal{I}_B$ towers, and in the $N_A = 6$ sector we find $\mathcal{D}_B \mathcal{F}_B$, $\mathcal{G}_B \mathcal{E}_B$, $\mathcal{H}_B \mathcal{D}_B$, and $\mathcal{E}_B \mathcal{I}_B$ towers.

Similarly, we can start the analysis from the other term $2020|20202020|2020$ in the thin-torus configuration. We also predict and observe the six edge environments \mathcal{D}'_B to \mathcal{I}'_B , which are just the mirror symmetries of the edge environments \mathcal{D}_B to \mathcal{I}_B for the term $0202|02020202|0202$. For example, the edge environment \mathcal{D}'_B is identified as $2020|2020$, which is the mirror symmetry of \mathcal{D}_B . Moreover, the combination of edge environments \mathcal{D}'_B to \mathcal{I}'_B can form towers in each N_A sector. For example, in the $N_A = 7$ sector we can observe the $\mathcal{E}'_B \mathcal{D}'_B$ tower as the mirror symmetry of the $\mathcal{D}_B \mathcal{E}_B$ tower.

We are also able to understand the counting rule of each edge environment from a simple exclusion rule in their thin-torus configuration. Here we take the edge environment \mathcal{A}_B in the 11 sector and \mathcal{D}_B in the 02 + 20 sector as examples. When analyzing the counting rule, we imagine the subsystem on the left (right) side of the edge environment as a quantum Hall system with an open right (left) edge, and then we move particles to the orbitals with higher (lower) momentum to increase (decrease) the momentum of the system. Meanwhile, the generalized exclusion rule^{40,44} of the Moore-Read state, namely no more than two bosons (fermions) on two (four) consecutive orbits, should not be violated. Through the analysis, we can find that the counting rule of the edge environment \mathcal{A}_B in the 11 sector is consistent with that of free bosons plus periodic Majorana fermions, while

the counting rule of the edge environment \mathcal{D}_B in the $02 + 20$ sector is consistent with that of free bosons plus antiperiodic Majorana fermions with an even F (see Appendix C). For some edge environments, only one side of it satisfies the generalized exclusion rule, for example the edge environment $\mathcal{E}_B = 0201|2102$ in the $02 + 20$ sector. In this case, we only need to analyze the subsystem on its left side. Through analysis, we can predict the counting rules of some edge environments and compare them with the counting rules that we observe in our numerical data. In the 11 sector, we have

$$\begin{aligned}\mathcal{A}_B &: 1, 2, 4, 8, 14, \dots; [1, 2, 4, 3]; \\ \mathcal{B}_B &: 1, 2, 4, 8, 14, \dots; [1, 2, 3, 1]; \\ \mathcal{C}_B &: 1, 2, 4, 8, 14, \dots; [1, 2, 1]\end{aligned}$$

and in the $02 + 20$ sector, we have

$$\begin{aligned}\mathcal{D}_B &: 1, 1, 3, 5, 10, \dots; [1, 1, 3, 3, 1]; \\ \mathcal{E}_B &: 1, 2, 4, 7, 13, \dots; [1, 2, 3, 2, 1]; \\ \mathcal{F}_B &: 1, 1, 3, 5, 10, \dots; [1, 1, 2, 1]; \\ \mathcal{G}_B &: 1, 2, 4, 7, 13, \dots; [1, 2, 2]; \\ \mathcal{H}_B &: 1, 1, 3, 5, 10, \dots; [1, 1]; \\ \mathcal{I}_B &: 1, 2, 4, 7, 13, \dots; [1],\end{aligned}$$

where we, for each edge environment, first give the expected counting rule and then list the observed result from our numerical data, as shown in Fig. 5, in the brackets. For example, $\mathcal{A}_B : 1, 2, 4, 8, 14, \dots; [1, 2, 4, 3]$ means that the expected number of edge modes for edge environment \mathcal{A}_B is $1, 2, 4, 8, 14, \dots$ at $\Delta k = 0, 1, 2, 3, 4, \dots$, while the observed number of edge modes is $1, 2, 4, 3$ at $\Delta k = 0, 1, 2, 3$. We see that the numerically observed count never exceeds the theoretical expectations (that are derived for an infinite system). There are two reasons for this. First, our data are only numerically accurate up to some finite ξ , and thus we count only the levels that are free of numerical noise. Second, the counting is truncated by the finite system size similar to the situation on the sphere^{12,34} and should be expected in any geometry.

B. Fermions

The thin-torus and edge analysis of the fermion ES (Fig. 6) is entirely analogous to the boson case, and thus we only provide a condensed exposition of the analysis here. Note, however, that the edge assignment would have been much trickier in the fermion case if we would have started out by considering the large L_1 regime where the edge dispersion is nonmonotonic.¹²

In the 0101 sector, we can observe three edge environments:

$$\begin{aligned}\mathcal{A}_F &: 01010101|01010101, \Delta N_A^{\mathcal{A}_F} = 0, \\ \mathcal{B}_F &: 01010100|11100101, \Delta N_A^{\mathcal{B}_F} = -1, \\ \mathcal{C}_F &: 00011111|00010101, \Delta N_A^{\mathcal{C}_F} = 1.\end{aligned}$$

Their counting rules are

$$\begin{aligned}\mathcal{A}_F &: 1, 2, 4, 8, 14, \dots; [1, 2, 4, 4, 1]; \\ \mathcal{B}_F &: 1, 2, 4, 8, 14, \dots; [1, 2, 3, 1]; \\ \mathcal{C}_F &: 1, 2, 4, 8, 14, \dots; [1, 1],\end{aligned}$$

which are the same as those for the 111 bosonic state. The combinations of edge environments can form towers in each N_A sector: $\mathcal{A}_F \mathcal{A}_F$, $\mathcal{B}_F \mathcal{B}_F$, and $\mathcal{C}_F \mathcal{C}_F$ towers in the $N_A = 8$ sector, $\mathcal{A}_F \mathcal{B}_F$ and $\mathcal{C}_F \mathcal{A}_F$ towers in the $N_A = 7$ sector, and $\mathcal{C}_F \mathcal{B}_F$ tower in the $N_A = 6$ sector.

In the $0110 + 1001$ sector, first we start our analysis from the term $01100110|0110011001100110|01100110$. We find two edge environments:

$$\begin{aligned}\mathcal{D}_F &: 01100110|01100110, \Delta N_A^{\mathcal{D}_F} = 0, \\ \mathcal{E}_F &: 01001111|00100110, \Delta N_A^{\mathcal{E}_F} = 1, \\ &01100100|11110010, \Delta N_A^{\mathcal{E}_F} = -1,\end{aligned}$$

whose counting rules are expected as

$$\begin{aligned}\mathcal{D}_F &: 1, 1, 3, 5, 10, \dots; [1, 1, 3, 3, 2, 1]; \\ \mathcal{E}_F &: 1, 2, 4, 7, 13, \dots; [1, 2, 1].\end{aligned}$$

If we start from the other term, $10011001|1001100110011001|10011001$, we also find the following two edge environments:

$$\begin{aligned}\mathcal{D}'_F &: 10011001|10011001, \Delta N_A^{\mathcal{D}'_F} = 0, \\ \mathcal{E}'_F &: 10011000|11110001, \Delta N_A^{\mathcal{E}'_F} = -1, \\ &10001111|00011001, \Delta N_A^{\mathcal{E}'_F} = 1,\end{aligned}$$

with counting rules being

$$\begin{aligned}\mathcal{D}'_F &: 1, 2, 4, 7, 13, \dots; [1, 2, 4, 3, 1]; \\ \mathcal{E}'_F &: 1, 1, 3, 5, 10, \dots; [1, 1, 2, 1].\end{aligned}$$

The combination of these edge environments can generate $\mathcal{D}_F \mathcal{D}_F$, $\mathcal{E}_F \mathcal{E}_F$, $\mathcal{D}'_F \mathcal{D}'_F$, and $\mathcal{E}'_F \mathcal{E}'_F$ towers in the $N_A = 8$ sector; $\mathcal{D}_F \mathcal{E}_F$, $\mathcal{E}_F \mathcal{D}_F$, $\mathcal{D}'_F \mathcal{E}'_F$, and $\mathcal{E}'_F \mathcal{D}'_F$ towers in the $N_A = 7$ sector; and $\mathcal{E}_F \mathcal{E}_F$ and $\mathcal{E}'_F \mathcal{E}'_F$ towers in the $N_A = 6$ sector.

In the $0011 + 1100$ sector, if we start from the term $00110011|0011001100110011|00110011$, we find the following four edge environments:

$$\begin{aligned}\mathcal{F}_F &: 00110011|00110011, \Delta N_A^{\mathcal{F}_F} = 0, \\ \mathcal{G}_F &: 00110010|11010011, \Delta N_A^{\mathcal{G}_F} = -1, \\ \mathcal{H}_F &: 00110000|11111100, \Delta N_A^{\mathcal{H}_F} = -2, \\ \mathcal{I}_F &: 00011111|00010011, \Delta N_A^{\mathcal{I}_F} = 1,\end{aligned}$$

with counting rules being

$$\begin{aligned}\mathcal{F}_F &: 1, 1, 3, 5, 10, \dots; [1, 1, 3, 3, 1]; \\ \mathcal{G}_F &: 1, 2, 4, 7, 13, \dots; [1, 2, 3, 2, 1]; \\ \mathcal{H}_F &: 1, 1, 3, 5, 10, \dots; [1]; \\ \mathcal{I}_F &: 1, 2, 4, 7, 13, \dots; [1].\end{aligned}$$

The combination of edges generates towers in each N_A sector: $\mathcal{F}_F \mathcal{F}_F$ and $\mathcal{G}_F \mathcal{G}_F$ towers in the $N_A = 8$ sector, $\mathcal{F}_F \mathcal{G}_F$, $\mathcal{G}_F \mathcal{H}_F$, and $\mathcal{I}_F \mathcal{F}_F$ towers in the $N_A = 7$ sector, and $\mathcal{F}_F \mathcal{H}_F$ and $\mathcal{I}_F \mathcal{G}_F$ towers in the $N_A = 6$ sector. If we start from the other term, $11001100|1100110011001100|11001100$, we find edge environments \mathcal{F}'_F to \mathcal{I}'_F which are just the mirror symmetries of \mathcal{F}_F to \mathcal{I}_F with the same counting rules. For example, the edge environment \mathcal{F}'_F is identified as $11001100|11001100$, which is the mirror symmetry of \mathcal{F}_F . Moreover, the combination of edge

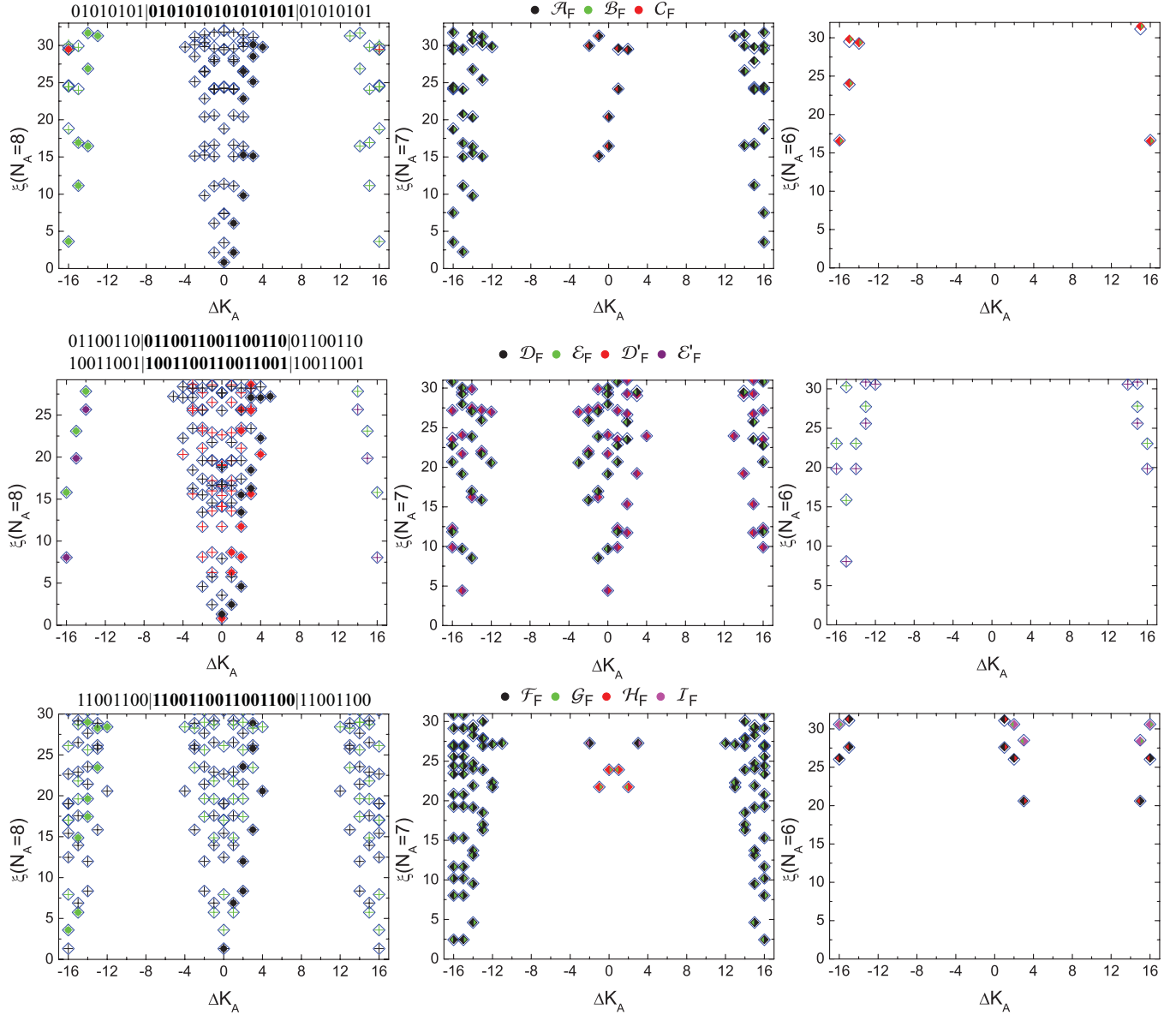


FIG. 6. (Color online) The ES of fermionic Moore-Read states in the 0101 sector at $L_1 = 7$ (upper panel), the 0110 + 1001 sector at $L_1 = 8$ (middle panel), and the 1100 + 0011 sector at $L_1 = 8$ (lower) for $N = 16$, $N_s = 32$. The origin of ΔK_A is chosen to match the thin-torus ground state. The blue squares represent numerically obtained data. The assigned edge modes are labeled by dots with different colors corresponding to different edge environments as described in the text. The combination of two identical edge environments is marked by the crosses with the color of that edge environment. The combination of two different edge environments is marked by the squares filled with two colors, the left (right) one of which corresponds to the edge environment on the left (right) edge of the subsystem A . Here we do not differentiate the edge environments \mathcal{F}'_F to \mathcal{I}'_F from \mathcal{F}_F to \mathcal{I}_F because the former are just the mirror symmetries of the latter and have a momentum shift $\pm N_s/2$.

environments \mathcal{F}'_F to \mathcal{I}'_F forms towers in different N_A sectors. For example, in the $N_A = 7$ sector we predict and observe the $\mathcal{G}'_F \mathcal{F}'_F$ tower as the mirror symmetry of the $\mathcal{F}_F \mathcal{G}_F$ tower.

IV. ENTANGLEMENT ENTROPY

The entanglement entropy of the Moore-Read state was studied earlier on the sphere and disk geometry,⁵⁰ and the topological part, γ , has been reported to be consistent, albeit not in perfect agreement, with the theoretical predictions. However, the limitations of these geometrical setups make it very hard to verify whether the scaling regime (2) is reached

or if the approximate agreement with theory is accidental. In addition, there are large finite-size effects on the disk due to the (large) physical edge of the system. Here we revisit this issue using the torus setup that allows for superior control of the entanglement scaling properties as demonstrated for Abelian FQH states in Ref. 21. This method of partitioning implies two disjoint edges between the blocks, each of length L_1 , so the entanglement entropy should satisfy the following specific scaling relation:

$$S_A \approx 2\alpha L_1 - 2\gamma + O(1/L_1),$$

where γ is the topological entropy whose theoretical value is $\ln(\sqrt{4})$ for bosons and $\ln(\sqrt{8})$ for fermions.^{10,11} (See Ref. 51

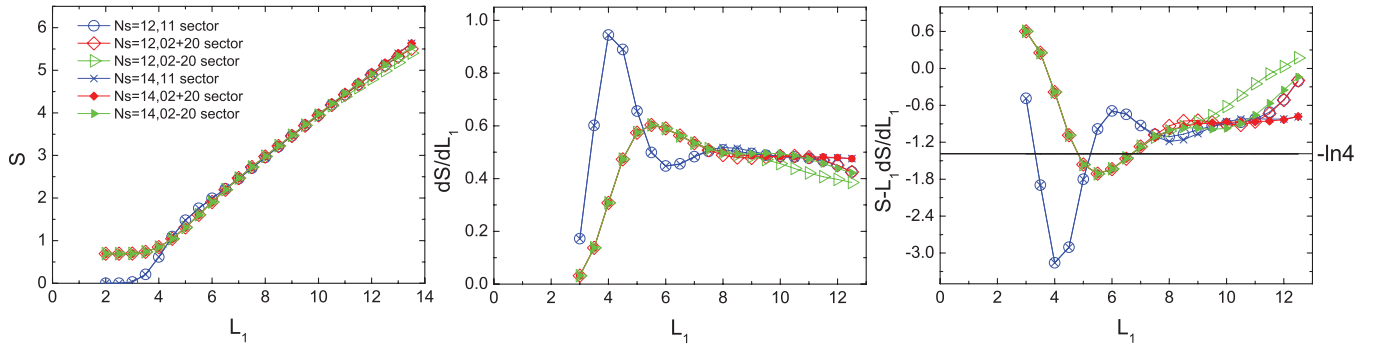


FIG. 7. (Color online) The bosonic Moore-Read state entropy S_A , its derivative dS_A/dL_1 , and the intercept of its linear approximation $S_A - L_1 \times dS_A/dL_1$ as functions of L_1 for $N = N_s = 12$ and $N = N_s = 14$ in the 11 sector, 02 + 20 sector, and 02-20 sector. The theoretical value of the topological entropy $2\gamma = -\ln 4$ is indicated by the black line. In a rather large window of L_1 , the entropy properties of the Moore-Read states in the 11 sector and 02 + 20 sector are quite similar.

for the scaling relation of entanglement entropy in various physical systems.)

Figures 7 and 8 show the entropy S_A , its derivative dS_A/dL_1 , and the intercept of its linear approximation, $S_A - L_1 \times dS_A/dL_1$, as functions of L_1 in different sectors for different system sizes. Arguably the boson results (Fig. 7) look more promising. In this case, the entropy in the different sectors differs for small L_1 , as can be expected from the thin-torus limit where the 20 ± 02 states have an entropy of $\ln 2$ while the 11 sector has zero entropy. However, from $L_1 \approx 7$ the entropies, S_A , in the three sectors are very similar (left panel), although the more sensitive indicators dS_A/dL_1 (middle panel) and in particular $S_A - L_1 \times dS_A/dL_1$ (right panel) show some differences. The density entropy in the bosonic Moore-Read state appears to be about $\alpha \approx 0.25$. In the case of fermions (Fig. 8), we find that the scaling regime is not yet reached, even though one may make a crude estimate of the entropy density, $\alpha \approx 0.2$.

The entropy density of a state is an indicator of how challenging it is to simulate the state on a classical computer, through a one-dimensional algorithm such as DMRG,^{52,53} which has already been applied to the FQHE problem,⁵⁴ or through recently proposed true two-dimensional algorithms such as PEPS⁵⁵ or MERA.⁵⁶ The larger entropy densities

of Moore-Read states imply that they are more difficult to simulate than the Laughlin states.

Even for our largest system sizes, where we have obtained data for a range of L_1 values ($N = 14$ for bosons and $N = 16$ for fermions), we cannot extract a reliable topological entropy (see Figs. 7 and 8). However, we can observe some interesting phenomena. First, the entropy densities $\alpha = dS_A/d(2L_1)$ of Moore-Read states are significantly larger than that of the fermionic Laughlin state at $\nu = 1/3$ (Ref. 21) and the bosonic Laughlin state at $\nu = 1/2$.⁵⁷ Second, the entropy properties of bosonic Moore-Read states in the 11 sector and those in the 02 + 20 sector become similar at large L_1 . Their curves of S_A , dS_A/dL_1 , and $S_A - L_1 \times dS_A/dL_1$ overlap after $L_1 \approx 10$.

Let us also highlight some of the finite-size features. For small L_1 , the finite-size convergence is essentially perfect and the curves for different system sizes are on top of each other in a given sector. At larger L_1 , the curves show a stronger dependence on N_s . The N_s dependence shows up first for the smallest system size and at increasing L_1 for progressively larger system sizes. This reflects the fact that, for any finite-size system, at very large L_1 the edges of block A get too close and cannot be thought of as independent. In particular, once L_1 exceeds some value, we enter the thick-torus limit, and the entanglement entropy goes to some (N -dependent)

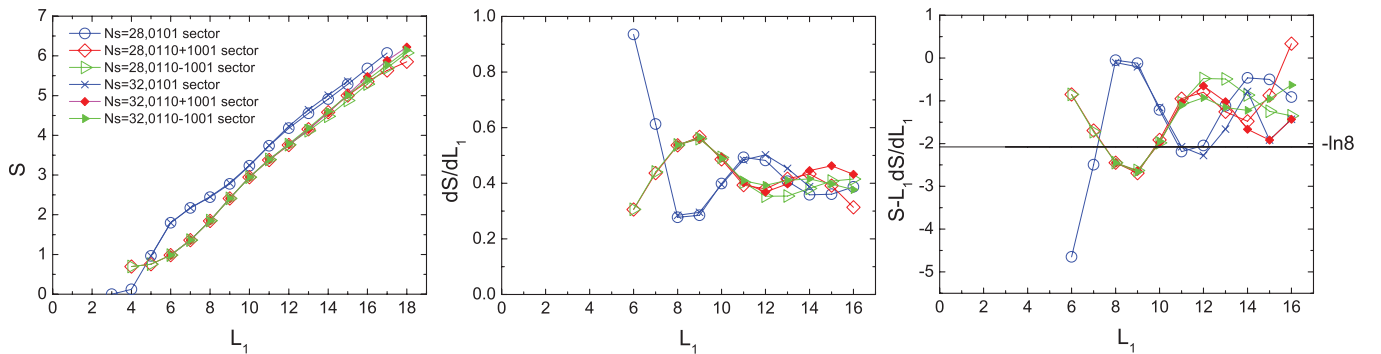


FIG. 8. (Color online) The fermionic Moore-Read state entropy S_A , its derivative dS_A/dL_1 , and the intercept of its linear approximation $S_A - L_1 \times dS_A/dL_1$ as functions of L_1 for $N_s = 28$ and 32 in the 0101 sector, the 0110 + 1001 sector, and the 0110-1001 sector. The theoretical value of the topological entropy $2\gamma = -\ln 8$ is indicated by the black line. The cut in the 0011 \pm 1100 sector is equivalent to a translation of the cut in the 0110 \pm 1001 sector. Therefore, we make an average over their entropies and only show the averaged results (referred to as the 0110 \pm 1001 sector above).

saturation value. Corresponding to the saturation of S_A , the derivative dS_A/dL_1 drops to zero after some L_1 . Therefore, the appropriate scaling regime of the entropy, S_A , may be expected to be valid only in a window of L_1 , after the $O(1/L_1)$ term is small enough but before S_A saturates. This analysis was shown to provide excellent results for Abelian FQH states in Ref. 21. However, as already mentioned, we find that the finite-size corrections to the scaling are too large to faithfully determine the topological part, γ , of the entropy for the Moore-Read state. Given the limitations encountered also in other geometries, we conclude that an accurate and reliable determination γ for the Moore-Read state remains a challenge for the future.

V. DISCUSSION

We have investigated the entanglement spectrum (ES) and the von Neumann entropy of bosonic and fermionic Moore-Read states on the torus. The ES on the torus is much more intricate and the analysis thereof poses a number of challenges compared to the sphere geometry where there is a single edge and a unique ground state. One such challenge is that in a given particle number sector, several towers appear due to possible compensating charge transfer across the *two* boundaries.

The study of the entanglement in this geometry is nevertheless well motivated as it provides new insights, for instance by connecting to the vicinity of the microscopically well understood thin-torus limit, and also because it may provide guidance for future studies of entanglement in other many-body systems where no natural analog to the quantum Hall sphere exists. In particular, the recently suggested fractional Chern insulators^{41,42} are most naturally studied using periodic boundary conditions, i.e., on a torus.

In this work, we have suggested a procedure in order to resolve the problem of the nontrivial ground-state degeneracy on the torus: we used exact diagonalization and chose to calculate the entanglement in the pure (simultaneous) eigenstates of H , T_1 , and T_2^q . This is different from the mixed-state recipe of Refs. 33 and 42, for which we expect a superimposed entanglement spectrum and a shifted prediction of the topological entropy γ .

For the ES, we found a tower structure similar to, but significantly richer than, what was found earlier in the ES of the Laughlin state. We used two complementary ideas in order to disentangle the ES by extending the results of Ref. 28 to non-Abelian states. The first approach is based on a combination of two chiral CFT edges. Each of these is individually similar to the edge spectrum previously extracted from ES studies on the sphere. This interpretation is powerful as it reproduces the entire ES through the assignment of a few levels. It also reflects the intricate structure of the correlations in the Moore-Read state: Even for one cut of our system, edges corresponding to different topological sectors with different counting rules combine to form towers. Our second approach uses the adiabatic connection to the thin-torus limit: A perturbation analysis away from the thin-torus states yields the locations of the towers, and the counting rule of each edge environment follows from a generalized exclusion principle in the occupation number basis.

A further difficulty encountered when disentangling the torus ES is the nonmonotonic dispersion that appears for

fermions at large L_1 , as the lack of a natural vacuum level at the bottom/center of each tower severely increases the difficulty of the assignment of the edge modes. In the present case, this difficulty can be circumvented by following the smooth dependence of the edge levels to the small L_1 regime, where the dispersion is always monotonic.

For the von Neumann entropy, we found that the area-law entropy density, $\alpha = dS_A/dL_1 \approx 0.20$ – 0.25 (per magnetic length), is larger than in the Laughlin states for both bosons and fermions. However, the comparable smallness of α is nevertheless encouraging regarding the possibilities of simulating the Moore-Read state using entanglement-based algorithms. Our results also show that an accurate and reliable determination γ for the Moore-Read state on the torus remains a challenge for the future. It is likely that alternative methods, such as DMRG in a cylinder setup, will be needed to reach this goal.

The generalization of the analysis given here for the Moore-Read state to more generic non-Abelian FQH states should be straightforward, but nevertheless interesting. The generalization to fractional Chern insulators is more challenging, but is likely to be rewarding.

ACKNOWLEDGMENTS

Z.L. gratefully acknowledges the financial support from the MPG–CAS Joint Doctoral Promotion Programme (DPP) and the Max Planck Institute of Quantum Optics. E.J.B. is supported by the Alexander von Humboldt Foundation. E.J.B. and A.M.L. thank Juha Suorsa and Masud Haque for related collaborations. H.F. is supported by the “973” program (Grant No. 2010CB922904).

APPENDIX A: HAMILTONIAN GENERATING MOORE-READ STATES

The bosonic and fermionic Moore-Read states on the torus are the unique zero-energy ground states of translational invariant three-body interaction Hamiltonians

$$H = \sum_{\{k\}} \delta'_{k_1+k_2+k_3, k_4+k_5+k_6} V_{\{k\}} a_{k_1}^\dagger a_{k_2}^\dagger a_{k_3}^\dagger a_{k_4} a_{k_5} a_{k_6}, \quad (\text{A1})$$

where $\{k\} = k_1, k_2, k_3, k_4, k_5, k_6$, a_k (a_k^\dagger) annihilates (creates) a boson or a fermion in the state ψ_k in Eq. (2),

$$\begin{aligned} V_{\{k\}} = & \sum_{\{s\}, \{t\} = -\infty}^{+\infty} \delta'_{s_1, k_1 - k_6} \delta'_{s_2, k_2 - k_5} P(\{s\}, \{t\}) \\ & \times \exp \left\{ -\frac{2\pi^2}{L_1^2} (s_1^2 + s_2^2 + s_1 s_2) - \frac{2\pi^2}{L_2^2} (t_1^2 + t_2^2 + t_1 t_2) \right\} \\ & \times \exp \left\{ \frac{i\pi}{N_s} t_1 (2k_3 - 2k_1 + 2s_1 + s_2) \right\} \\ & \times \exp \left\{ \frac{i\pi}{N_s} t_2 (2k_3 - 2k_2 + s_1 + 2s_2) \right\}, \end{aligned}$$

and δ' is the periodic Kronecker delta function with period N_s . $P(\{s\}, \{t\})$ is a certain polynomial of s_1, s_2, t_1, t_2 , the exact form of which depends on the targeted filling fraction.

We use exact diagonalization to obtain the ground states of (A1) after choosing a proper form of P . Up to a constant factor,

TABLE I. In this table, we analyze the counting rule of the edge environment \mathcal{A}_B in the 11 sector, which is 1,2,4,8,14, ... at $\Delta k = 0, 1, 2, 3, 4, \dots$.

$\Delta k = 0$	$\Delta k = 1$	$\Delta k = 2$	$\Delta k = 3$	$\Delta k = 4$
111111111 0000	111111110 1000 111111102 0000	111111110 0100 111111101 1000 111110202 0000 111111020 1000	111111110 0010 111111101 0100 111110201 1000 111111020 0100 111111100 2000 111020202 0000 111102020 1000 111111011 1000	111111110 0001 111111101 0010 111110201 0100 111111020 0010 111111100 1100 111020201 1000 111102020 0100 111111011 0100 111110200 2000 111110111 1000 111111010 2000 110202020 0000 111102011 1000 111020202 1000

when $P = 1$, (A1) can generate the bosonic Moore-Read states at filling factor $\nu = 1$, while when $P = -(4\pi^2)^3(s_1^2/L_1^2 + t_1^2/L_2^2)[(s_1 - s_2)^2/L_1^2 + (t_1 - t_2)^2/L_2^2]$, (A1) can generate the fermionic Moore-Read states at filling factor $\nu = 1/2$.

APPENDIX B: EDGE EXCITATION OF THE MOORE-READ STATE

Compared with the Laughlin state, the edge excitations of the Moore-Read state are richer. It has one branch of free bosons and one branch of Majorana fermions obeying either antiperiodic (B1) or periodic boundary conditions (B2).

For free bosons plus antiperiodic Majorana fermions, the excitation spectrum is described by the Hamiltonian

$$H_{\text{edge}}^{\text{AP}} = \sum_{m>0} [E_b(m)b_m^\dagger b_m + E_f(m-1/2)c_{m-1/2}^\dagger c_{m-1/2}], \quad (\text{B1})$$

where b and b^\dagger (c and c^\dagger) are standard boson (fermion) creation and annihilation operators, $E_b(m)$ [$E_f(m)$] is the dispersion relation of bosons (fermions), and the total momentum operator is defined as $K = \sum_{m>0} [mb_m^\dagger b_m + (m-1/2)c_{m-1/2}^\dagger c_{m-1/2}]$. The counting rule of the edge excitations, namely the number

of energy levels at each K , depends on the parity of the number of fermions $(-1)^F$, $F = \sum_{m>0} c_{m-1/2}^\dagger c_{m-1/2}$. For even F , the counting rule is 1,1,3,5,10, ... at $\Delta k = 0, 1, 2, 3, 4, \dots$; for odd F , the counting rule is 1,2,4,7,13, ... at $\Delta k = 0, 1, 2, 3, 4, \dots$. Here Δk is defined as $K - K_0$, where K_0 is the lowest momentum ($K_0 = 0$ for even F and $K_0 = 1/2$ for odd F).

For free bosons plus periodic Majorana fermions, the edge excitation Hamiltonian is

$$H_{\text{edge}}^{\text{P}} = \sum_{m>0} [E_b(m)b_m^\dagger b_m + E_f(m-1)c_{m-1}^\dagger c_{m-1}], \quad (\text{B2})$$

for which the total momentum is $K = \sum_{m>0} [mb_m^\dagger b_m + (m-1)c_{m-1}^\dagger c_{m-1}]$. Through a similar analysis with that for the antiperiodic case, one can get that the counting rule is 1,2,4,8,14, ... at $\Delta k = 0, 1, 2, 3, 4, \dots$ for both even and odd $F = \sum_{m>0} c_{m-1}^\dagger c_{m-1}$.

The counting of each edge environment observed in our ES should be consistent with one of the four sectors here before the finite-size effect truncates the series after some Δk depending on the system size.

TABLE II. In this table, we analyze the counting rule of the edge environment \mathcal{D}_B in the 02 + 20 sector, which is 1,1,3,5,10, ... at $\Delta k = 0, 1, 2, 3, 4, \dots$.

$\Delta k = 0$	$\Delta k = 1$	$\Delta k = 2$	$\Delta k = 3$	$\Delta k = 4$
020202020 0000	020202020 1000	020202020 0100 020202000 2000 020202011 1000	020202020 0010 020202000 1100 020202011 0100 020202011 2000 020201111 1000	020202020 0001 020202000 1010 020202011 0010 020202011 1100 020201111 0100 020202000 0200 020202010 0100 020202002 2000 020201111 2000 020111111 1000

APPENDIX C: THE COUNTING RULES OF EDGE ENVIRONMENTS

Here we analyze the counting rules of the edge environment \mathcal{A}_B in the 11 sector and the edge environment \mathcal{D}_B in

the 02 + 20 sector. The results are obtained by applying the generalized exclusion rule on their thin-torus limit. All possible edge excitations at each Δk are listed in Tables I and II.

- ¹L. Amico, R. Fazio, A. Osterloh, and V. Vedral, *Rev. Mod. Phys.* **80**, 517 (2008); J. Eisert, M. Cramer, and M. B. Plenio, *Rev. Mod. Phys.* **82**, 277 (2010).
- ²See, e.g., X.-G. Wen, *Quantum Field Theory of Many-body Systems* (Oxford University Press, Oxford, 2004).
- ³M. Freedman, M. Larsen, and Z. Wang, *Commun. Math. Phys.* **227**, 605 (2002); S. Das Sarma, M. Freedman, and C. Nayak, *Phys. Today* **59**, 32 (2006); C. Nayak, S. H. Simon, A. Stern, M. Freedman, and S. Das Sarma, *Rev. Mod. Phys.* **80**, 1083 (2008).
- ⁴R. B. Laughlin, *Phys. Rev. Lett.* **50**, 1395 (1983).
- ⁵G. Moore and N. Read, *Nucl. Phys. B* **360**, 362 (1991).
- ⁶J. K. Jain, *Phys. Rev. Lett.* **63**, 199 (1989).
- ⁷M. Greiter, X. G. Wen, and F. Wilczek, *Phys. Rev. Lett.* **66**, 3205 (1991); *Nucl. Phys. B* **374**, 567 (1992).
- ⁸S. C. Zhang, T. H. Hansson, and S. Kivelson, *Phys. Rev. Lett.* **62**, 82 (1989).
- ⁹N. Read, *Phys. Rev. Lett.* **62**, 86 (1989).
- ¹⁰A. Kitaev and J. Preskill, *Phys. Rev. Lett.* **96**, 110404 (2006).
- ¹¹M. Levin and X. G. Wen, *Phys. Rev. Lett.* **96**, 110405 (2006).
- ¹²H. Li and F. D. M. Haldane, *Phys. Rev. Lett.* **101**, 010504 (2008).
- ¹³R. H. Morf, *Phys. Rev. Lett.* **80**, 1505 (1998); E. H. Rezayi and F. D. M. Haldane, *ibid.* **84**, 4685 (2000).
- ¹⁴See, e.g., M. Dolev, M. Heiblum, V. Umansky, A. Stern, and D. Mahalu, *Nature (London)* **452**, 829 (2008); I. P. Radu, J. B. Miller, C. M. Marcus, M. A. Kastner, L. N. Pfeiffer, and K. W. West, *Science* **320**, 899 (2008); R. L. Willett, L. N. Pfeiffer, and K. W. West, *Phys. Rev. B* **82**, 205301 (2010).
- ¹⁵K. Shtengel, *Physics* **3**, 93 (2010).
- ¹⁶N. K. Wilkin and J. M. F. Gunn, *Phys. Rev. Lett.* **84**, 6 (2000); N. Regnault and Th. Jolicoeur, *ibid.* **91**, 030402 (2003); E. Wikberg, E. J. Bergholtz, and A. Karlhede, *J. Stat. Mech.* (2009) P07038.
- ¹⁷I. Bloch, J. Dalibard, and W. Zwerger, *Rev. Mod. Phys.* **80**, 885 (2008); A. L. Fetter, *ibid.* **81**, 647 (2009); M. Roncaglia, M. Rizzi, and J. Dalibard, *Sci. Rep.* **1**, 43 (2011).
- ¹⁸See, e.g., M. A. Nielsen and I. L. Chuang, *Quantum Computation and Quantum Information* (Cambridge University Press, Cambridge, 2000).
- ¹⁹X. G. Wen, *Phys. Rev. B* **41**, 12838 (1990).
- ²⁰M. Haque, O. Zozulya, and K. Schoutens, *Phys. Rev. Lett.* **98**, 060401 (2007).
- ²¹A. M. Läuchli, E. J. Bergholtz, and M. Haque, *New J. Phys.* **12**, 075004 (2010).
- ²²S. Furukawa and G. Misguich, *Phys. Rev. B* **75**, 214407 (2007).
- ²³A. Chandran, M. Hermanns, N. Regnault, and B. A. Bernevig, *Phys. Rev. B* **84**, 205136 (2011).
- ²⁴X.-L. Qi, H. Katsura, and A. W. W. Ludwig, e-print [arXiv:1103.5437](https://arxiv.org/abs/1103.5437).
- ²⁵J. Dubail and N. Read, *Phys. Rev. Lett.* **107**, 157001 (2011).
- ²⁶O. S. Zozulya, M. Haque, and N. Regnault, *Phys. Rev. B* **79**, 045409 (2009).
- ²⁷N. Regnault, B. A. Bernevig, and F. D. M. Haldane, *Phys. Rev. Lett.* **103**, 016801 (2009).
- ²⁸A. M. Läuchli, E. J. Bergholtz, J. Suorsa, and M. Haque, *Phys. Rev. Lett.* **104**, 156404 (2010).
- ²⁹R. Thomale, A. Sterdyniak, N. Regnault, and B. A. Bernevig, *Phys. Rev. Lett.* **104**, 180502 (2010).
- ³⁰Z. Liu, H.-L. Guo, V. Vedral, and H. Fan, *Phys. Rev. A* **83**, 013620 (2011).
- ³¹J. Schliemann, *Phys. Rev. B* **83**, 115322 (2011).
- ³²Z. Papic, B. A. Bernevig, and N. Regnault, *Phys. Rev. Lett.* **106**, 056801 (2011).
- ³³A. Sterdyniak, N. Regnault, and B. A. Bernevig, *Phys. Rev. Lett.* **106**, 100405 (2011).
- ³⁴M. Hermanns, A. Chandran, N. Regnault, and B. A. Bernevig, *Phys. Rev. B* **84**, 121309(R) (2011).
- ³⁵J. Zhao, D. N. Sheng, and F. D. M. Haldane, *Phys. Rev. B* **83**, 195135 (2011).
- ³⁶J. Biddle, M. R. Peterson, and S. Das Sarma, *Phys. Rev. B* **84**, 125141 (2011).
- ³⁷A. Sterdyniak, B. A. Bernevig, N. Regnault, and F. D. M. Haldane, *New J. Phys.* **13**, 105001 (2011).
- ³⁸P. Calabrese and A. Lefevre, *Phys. Rev. A* **78**, 032329 (2008); F. Pollmann, A. M. Turner, E. Berg, and M. Oshikawa, *Phys. Rev. B* **81**, 064439 (2010); D. Poilblanc, *Phys. Rev. Lett.* **105**, 077202 (2010); I. Peschel and M.-C. Chung, *Europhys. Lett.* **96**, 50006 (2011); H. Yao and X.-L. Qi, *Phys. Rev. Lett.* **105**, 080501 (2010); E. J. Bergholtz, M. Nakamura, and J. Suorsa, *Physica E* **43**, 755 (2011); J. I. Cirac, D. Poilblanc, N. Schuch, and F. Verstraete, *Phys. Rev. B* **83**, 245134 (2011); C.-Y. Huang and F. L. Lin, *ibid.* **84**, 125110 (2011); L. Fidkowski, *Phys. Rev. Lett.* **104**, 130502 (2010); E. Prodan, T. L. Hughes, and B. A. Bernevig, *ibid.* **105**, 115501 (2010); S. Furukawa and Y.-B. Kim, *Phys. Rev. B* **83**, 085112 (2011); X. Deng and L. Santos, *ibid.* **84**, 085138 (2011); A. M. Läuchli and J. Schliemann, e-print [arXiv:1106.3419](https://arxiv.org/abs/1106.3419); A. M. Turner, F. Pollmann, and E. Berg, *Phys. Rev. B* **83**, 075102 (2011); J. Lou, S. Tanaka, H. Katsura, and N. Kawashima, *ibid.* **84**, 245128 (2011).
- ³⁹E. J. Bergholtz and A. Karlhede, *Phys. Rev. Lett.* **94**, 026802 (2005); *J. Stat. Mech.* (2006) L04001; *Phys. Rev. B* **77**, 155308 (2008); A. Seidel, H. Fu, D.-H. Lee, J. M. Leinaas, and J. Moore, *Phys. Rev. Lett.* **95**, 266405 (2005).
- ⁴⁰B. A. Bernevig and F. D. M. Haldane, *Phys. Rev. Lett.* **100**, 246802 (2008); M. Greiter, *Bull. Am. Phys. Soc.* **38**, 137 (1993).
- ⁴¹E. Tang, J.-W. Mei, and X.-G. Wen, *Phys. Rev. Lett.* **106**, 236802 (2011); T. Neupert, L. Santos, C. Chamon, and C. Mudry, *ibid.* **106**, 236804 (2011); K. Sun, Z. Gu, H. Katsura, and S. Das Sarma, *ibid.* **106**, 236803 (2011).
- ⁴²N. Regnault and B. Andrei Bernevig, *Phys. Rev. X* **1**, 021014 (2011).
- ⁴³F. D. M. Haldane, *Phys. Rev. Lett.* **55**, 2095 (1985).
- ⁴⁴E. J. Bergholtz, J. Kailasvuori, E. Wikberg, T. H. Hansson, and A. Karlhede, *Phys. Rev. B* **74**, 081308(R) (2006); A. Seidel and D.-H. Lee, *Phys. Rev. Lett.* **97**, 056804 (2006); E. Ardonne, E. J.

- Bergholtz, J. Kailasvuori, and E. Wikberg, *J. Stat. Mech.* (2008) P04016.
- ⁴⁵X.-G. Wen, *Phys. Rev. Lett.* **70**, 355 (1993); M. Milovanovic and N. Read, *Phys. Rev. B* **53**, 13559 (1996).
- ⁴⁶V. Alba, M. Haque, and A. M. Läuchli, e-print [arXiv:1107.1726](https://arxiv.org/abs/1107.1726).
- ⁴⁷N. Regnault (unpublished).
- ⁴⁸For the clustered (Read-Rezayi) quantum Hall states at $\nu = \frac{k}{kM+2}$ on the sphere, one can derive $N_s^{\text{sp}} = \frac{2}{k}N + M(N-1) - 2$. Therefore, for the bosonic Moore-Read state ($k=2$ and $M=0$), $N_s^{\text{sp}} = N-2$, and for the fermionic Moore-Read state ($k=2$ and $M=1$), $N_s^{\text{sp}} = 2N-3$.
- ⁴⁹X.-G. Wen and Z. Wang, *Phys. Rev. B* **78**, 155109 (2008); M. Barkeshli and X.-G. Wen, *ibid.* **79**, 195132 (2009); B. A. Bernevig and F. D. M. Haldane, *Phys. Rev. Lett.* **102**, 066802 (2009); R. Thomale, B. Estienne, N. Regnault, and B. A. Bernevig, *Phys. Rev. B* **84**, 045127 (2011); M. Kardell and A. Karlhede, *J. Stat. Mech.* (2011) P02037.
- ⁵⁰O. S. Zozulya, M. Haque, K. Schoutens, and E. H. Rezayi, *Phys. Rev. B* **76**, 125310 (2007); A. G. Morris and D. L. Feder, *Phys. Rev. A* **79**, 013619 (2009).
- ⁵¹D. Gioev and I. Klich, *Phys. Rev. Lett.* **96**, 100503 (2006); M. M. Wolf, *ibid.* **96**, 010404 (2006); E. Fradkin and J. E. Moore, *ibid.* **97**, 050404 (2006); T. Barthel, M. C. Chung, and U. Schollwöck, *Phys. Rev. A* **74**, 022329 (2006); W. Li, L. Ding, R. Yu, T. Roscilde, and S. Haas, *Phys. Rev. B* **74**, 073103 (2006); L. Ding, N. Bray-Ali, R. Yu, and S. Haas, *Phys. Rev. Lett.* **100**, 215701 (2008); R. Yu, H. Saleur, and S. Haas, *Phys. Rev. B* **77**, 140402(R) (2008); B. Hsu, M. Mulligan, E. Fradkin, and E. A. Kim, *ibid.* **79**, 115421 (2009); I. D. Rodriguez and G. Sierra, *ibid.* **80**, 153303 (2009); N. Bray-Ali, L. Ding, and S. Haas, *ibid.* **80**, 180504 (2009); L. Tagliacozzo, G. Evenbly, and G. Vidal, *ibid.* **80**, 235127 (2009); S. V. Isakov, M. B. Hastings, and R. G. Melko, *Nat. Phys.* **7**, 772 (2011); Y. Zhang, T. Grover, and A. Vishwanath, *Phys. Rev. B* **84**, 075128 (2011); I. D. Rodriguez and G. Sierra, *J. Stat. Mech.* (2010) P12033.
- ⁵²S. R. White, *Phys. Rev. Lett.* **69**, 2863 (1992); *Phys. Rev. B* **48**, 10345 (1993).
- ⁵³U. Schollwöck, *Rev. Mod. Phys.* **77**, 259 (2005), and references therein.
- ⁵⁴N. Shibata and D. Yoshioka, *Phys. Rev. Lett.* **86**, 5755 (2001); *J. Phys. Soc. Jpn.* **72**, 664 (2003); N. Shibata, *Prog. Theor. Phys. Suppl.* **176**, 182 (2008); E. J. Bergholtz and A. Karlhede, e-print [arXiv:cond-mat/0304517](https://arxiv.org/abs/cond-mat/0304517); A. E. Feiguin, E. Rezayi, C. Nayak, and S. Das Sarma, *Phys. Rev. Lett.* **100**, 166803 (2008); D. L. Kovrizhin, *Phys. Rev. B* **81**, 125130 (2010).
- ⁵⁵F. Verstraete and J. I. Cirac, e-print [arXiv:cond-mat/0407066](https://arxiv.org/abs/cond-mat/0407066); F. Verstraete, M. M. Wolf, D. Perez-Garcia, and J. I. Cirac, *Phys. Rev. Lett.* **96**, 220601 (2006).
- ⁵⁶G. Vidal, *Phys. Rev. Lett.* **101**, 110501 (2008); P. Corboz, G. Evenbly, F. Verstraete, and G. Vidal, *Phys. Rev. A* **81**, 010303(R) (2010).
- ⁵⁷Z. Liu (unpublished).